# DEPARTMENT OF HEALTH AND HUMAN SERVICES Division of Welfare and Supportive Services Helping people. It's who we are and what we do.



April 20, 2020

FROM: KELLY NICHOLS, MANAGEMENT ANALYST III, COORDINATOR, RESEARCH & STATISTICS

SUBJECT: MARCH 2020 WELFARE CASELOAD SUMMARY

The following is a comparison of the changes in the Division of Welfare and Supportive Services' caseload:

| PROGRAM                           | CHANGE<br>FROM PRIOR<br>MONTH | CHANGE<br>FROM SAME MONTH<br>ONE YEAR AGO | CHANGE<br>SFY19 AVE/MO TO<br>SFY20 AVE/MO |
|-----------------------------------|-------------------------------|---|---|
| MARCH 2020                        |                               |   |   |
| TANF CASH GRANT                   | 1.42%                         | -2.59%                                    | -8.27%                                    |
| RECIPIENTS                        | 284                           | (539)                                     | (1,850)                                   |
| MARCH 2020                        |                               |   |   |
| OTHER MAGI/ACA MED ONLY           | 0.93%                         | 0.12%                                     | -1.22%                                    |
| RECIPIENTS. (PREVIOUSLY TANF MED) | 2,590                         | 330                                       | (3,459)                                   |
| MARCH 2020                        |                               |   |   |
| PWC RECIPIENTS (Formally CHAP)    | -0.13%                        | -2.12%                                    | -2.29%                                    |
| (Without Retro)                   | (320)                         | (5,328)                                   | (5,840)                                   |
| MARCH 2020                        |                               |   |   |
| AGED CASES                        | -1.56%                        | 3.95%                                     | 5.02%                                     |
| (Without Retro)                   | (227)                         | 545                                       | 687                                       |
| MARCH 2020                        |                               |   |   |
| DISABLED CASES                    | -0.52%                        | -1.30%                                    | -0.86%                                    |
| (Without Retro)                   | (213)                         | (542)                                     | (358)                                     |
| MARCH 2020                        |                               |   |   |
| MEDICAID ELIGIBLES                | 0.34%                         | -0.38%                                    | -1.06%                                    |
| (Without Retro)                   | 2,176                         | (2,453)                                   | (6,922)                                   |
| MARCH 2020                        |                               |   |   |
| NV CHECKUP                        | -1.45%                        | -8.94%                                    | -5.11%                                    |
| RECIPIENTS                        | (400)                         | (2,670)                                   | (1,457)                                   |
| FEBRUARY 2020                     |                               |   |   |
| SNAP                              | -0.41%                        | -2.17%                                    | -2.32%                                    |
| PERSONS                           | (1,716)                       | (9,164)                                   | (9,905)                                   |



## DEPARTMENT OF HEALTH AND HUMAN SERVICES Division of Welfare and Supportive Services



Steve H. Fisher Administrator

Division of Welfare and Supportive Services

Helping people. It's who we are and what we do.

The following is a summary of recipients from one year ago through current month

| MONTH             | TANF GRANT | %      | SNAP         | %      | MED ELIGIBLES | %      | NV CHECKUP | %      |
|-------------------|------------|--------|--------------|--------|---------------|--------|------------|--------|
| MOIVIII           | RECIPS     | CHANGE | PART PERSONS | CHANGE | W/O RETRO     | CHANGE | RECIPS     | CHANGE |
| March 2019        | 20,778     | 0.00%  | 418,397      | 0.00%  | 648,272       | 0.00%  | 29,854     | 0.00%  |
| April 2019        | 20,966     | 0.90%  | 419,347      | 0.23%  | 649,630       | 0.21%  | 27,350     | -8.39% |
| May 2019          | 21,529     | 2.69%  | 418,308      | -0.25% | 648,627       | -0.15% | 26,917     | -1.58% |
| June 2019         | 20,278     | -5.81% | 419,602      | 0.31%  | 647,680       | -0.15% | 26,425     | -1.83% |
| July 2019         | 20,937     | 3.25%  | 420,743      | 0.27%  | 649,791       | 0.33%  | 26,523     | 0.37%  |
| August 2019       | 20,535     | -1.92% | 421,481      | 0.18%  | 649,574       | -0.03% | 27,255     | 2.76%  |
| September 2019    | 20,703     | 0.82%  | 421,015      | -0.11% | 649,328       | -0.04% | 26,126     | -4.14% |
| October 2019      | 21,479     | 3.75%  | 419,832      | -0.28% | 648,820       | -0.08% | 27,526     | 5.36%  |
| November 2019     | 20,351     | -5.25% | 416,996      | -0.68% | 644,326       | -0.69% | 27,494     | -0.12% |
| December 2019     | 19,826     | -2.58% | 414,564      | -0.58% | 644,540       | 0.03%  | 26,759     | -2.67% |
| January 2020      | 20,603     | 3.92%  | 414,058      | -0.12% | 645,096       | 0.09%  | 26,883     | 0.46%  |
| February 2020     | 19,955     | -3.15% | 412,342      | -0.41% | 643,681       | -0.22% | 27,584     | 2.61%  |
| March 2020        | 20,239     | 1.42%  |              |        | 645,819       | 0.33%  | 27,184     | -1.45% |
|                   |            |        |              |        |               |        |            |        |
| Mar 19-Mar 20 Avg | 20,629     | -0.16% | 418,057      | -0.13% | 647,322       | -0.03% | 27,222     | -0.72% |

#### **CASELOAD HISTORIES (WITH GRAPHS)**

#### **STATE FISCAL YEAR 2020**

#### **APRIL 20, 2020 CASELOAD MEETING**

| <u>PROGRAM</u>   |                                  |  | <u>PAGE</u> |
|--|----------------------------------|--|-------------|
| TANF NEON Household Statis                                   | tics & Expenditure               | s (Aid Code TN)  | 1-2         |
| TANF NEON Two Parent (One                                    | or Both Incapacita               | ated) Household Statistics & Expenditures (Aid Code TN1)   | 3-4         |
| TANF NEON Two Parent Hous                                    | sehold Statistics &              | Expenditures (Aid Code TN2)  | 5-6         |
| TANF (Child Only) Non-Needy                                  | Relative Caregive                | rs Household Statistics & Expenditures (Aid Code CON)  | 7-8         |
| TANF (Child Only) Kinship Car                                | e Relative Caregive              | ers Household Statistics & Expenditures (Aid Code COK)   | 9-10        |
| TANF (Child Only) TANF Child                                 | ren Household Sta                | tistics & Expenditures (Aid Code COA)  | 11-12       |
| TANF (Child Only) SSI Househ                                 | old Statistics & Exp             | penditures (Aid Code COS)  | 13-14       |
| TANF Temporary Household S                                   | Statistics & Expend              | litures (Aid Code TP)  | 15-16       |
| TANF Loan Household Statisti                                 | cs & Expenditures                | (Aid Code TL)  | 17-18       |
| TANF Self Sufficiency Grant H                                | ousehold Statistics              | s & Expenditures (Aid Code SG)   | 19-20       |
| Adult Med (Previously TANF N<br>(Aid Codes TR, PM, CH, AM, S | **                               | mptive Eligibility Statistics<br>OBRA "5", AM1, CA, CH1, EM2, EM8)   | 21-21b      |
| Total TANF Cash Statistics (Aid                              | d Codes CON, COK                 | , COA, COS, SG, TL, TN, TN1, TN2, TP)  | 22-23       |
| Total TANF Cash and Medicai                                  | d Statistics (All Aid<br>GRAPHS: | Codes)  TANF Recipients Percentage Change SFY11 Average - SFY20YTD Average & March 2019 - March 2020  TANF Recipients (Bar Graph) SFY11 - SFY20YTD - March 2020  TANF Recipients (Area Graph) SFY11 - SFY20YTD - March 2020  Adult Med & ACA (Previously TANF Med) SFY11 - SFY20YTD - March 2020 | 24-24d      |
| PWC (Aid Code CH)  | GRAPH:                           | PWC (Formerly CHAP) Recipients SFY11 - SFY20YTD - March 2020   | 25-25a      |

#### **CASELOAD HISTORIES (WITH GRAPHS)**

#### **STATE FISCAL YEAR 2020**

#### **APRIL 20, 2020 CASELOAD MEETING**

| PROGRAM Aged (Aid Codes EM1, IN1, SI1, PK1, AD1, SU1, WB1, GC1, SS1, WS1)   | <i>PAGE</i><br>26-26a |
|---|-----------------------|
| GRAPH: Aged Recipients SFY11 - SFY20YTD - March 2020  |                       |
| Blind (Aid Codes EM3, IN3, SI3, PK3, AD3, WW3, WS3, SU3, KB3, WB3, GC3, SS3)  | 27                    |
| Disabled (Aid Codes EM9, IN9, SI9, PK9, AD9, WW9, WS9, SU9, KB9, WB9, GC9, SS9)  GRAPH: Blind/Disabled Recipients SFY11 - SFY20YTD - March 2020                       | 28-28a                |
| MAABD (Total of Aged, Blind & Disabled)   | 29                    |
| HCBW (DWSS & DHCFP) (Aid Codes, AL1, HC1, HD1, HG1, HR1, HD3, HG3, HR3, HD9, HR9)   | 30                    |
| QMB (Aid Codes QM1, QM3, QM9)   | 31                    |
| SLMB with QI (Aid codes SL1, QI1, SL3, QI3, SL9, QI9)  GRAPH: QMB & SLMB Recipients SFY11 - SFY20YTD - March 2020   | 32-32a                |
| HIWA (Aid Code WY9)   | 33                    |
| County Match (Aid Codes CM1, CM3, CM9)  GRAPH: County Match Recipients SFY11 - SFY20YTD - March 2020  | 34-34a                |
| Child Welfare GRAPH: Child Welfare Recipients SFY11 - SFY20YTD - March 2020   | 35-35a                |
| Supplemental Nutrition Assistance Program (SNAP)  GRAPHS: SNAP Recipients SFY11 - SFY20YTD - February 2020  SNAP Participating Cases SFY11 - SFY20YTD - February 2020 | 36-36b                |
| Checkup (Aid Code NC)  GRAPHS: Checkup Recipients SFY11 - SFY20YTD - March 2020   | 37-37a                |
| TANF, SNAP, Medicaid Recipients and Unemployment Comparison SFY11 - SFY20YTD - March 2020 Graph   | 38                    |

#### AID CODE: TN

#### STATE FISCAL YEAR 2020

| (1          | (2) |       | (3)                          |          |       |        | (4)                            |        |        |        | (5)            |        |        |      | (6)                               |                 |       |      | (7)                               |                  |       |      | (8)     |       |       |
|-------------|-----|-------|------------------------------|----------|-------|--------|--------------------------------|--------|--------|--------|----------------|--------|--------|------|-----------------------------------|-----------------|-------|------|-----------------------------------|------------------|-------|------|---------|-------|-------|
|             |     | j     | GROSS G<br>PAID WITH<br>HOUS | I PUBLIC |       |        | GROSS G<br>PAID WI<br>PUBLIC H | THOUT  |        |        | TOTAL<br>GRANT |        |        |      | GRA<br>CANCELL<br>WITH PI<br>HOUS | ATIONS<br>UBLIC |       |      | GRA<br>CANCELL<br>WITHOUT<br>HOUS | ATIONS<br>PUBLIC |       |      | TOTAL ( |       |       |
| MONTH       |     | CASE  | ADULT                        | CHILD    | RECIP | CASE   | ADULT                          | CHILD  | RECIP  | CASE   | ADULT          | CHILD  | RECIP  | CASE | ADULT                             | CHILD           | RECIP | CASE | ADULT                             | CHILD            | RECIP | CASE | ADULT   | CHILD | RECIP |
| Jul 19      |     | 375   | 374                          | 818      | 1,192 | 3,503  | 3,518                          | 6,230  | 9,748  | 3,878  | 3,892          | 7,048  | 10,940 | 0    | 0                                 | 0               | 0     | 0    | 0                                 | 0                | 0     | 0    | 0       | 0     | 0     |
| Aug         |     | 352   | 352                          | 785      | 1,137 | 3,421  | 3,447                          | 6,087  | 9,534  | 3,773  | 3,799          | 6,872  | 10,671 | 0    | 0                                 | 0               | 0     | 0    | 0                                 | 0                | 0     | 0    | 0       | 0     | 0     |
| Sep         |     | 352   | 349                          | 754      | 1,103 | 3,436  | 3,447                          | 6,133  | 9,580  | 3,788  | 3,796          | 6,887  | 10,683 | 0    | 0                                 | 0               | 0     | 0    | 0                                 | 0                | 0     | 0    | 0       | 0     | 0     |
| Oct         |     | 355   | 357                          | 761      | 1,118 | 3,571  | 3,594                          | 6,413  | 10,007 | 3,926  | 3,951          | 7,174  | 11,125 | 0    | 0                                 | 0               | 0     | 0    | 0                                 | 0                | 0     | 0    | 0       | 0     | 0     |
| Nov         |     | 329   | 327                          | 712      | 1,039 | 3,370  | 3,393                          | 6,069  | 9,462  | 3,699  | 3,720          | 6,781  | 10,501 | 0    | 0                                 | 0               | 0     | 0    | 0                                 | 0                | 0     | 0    | 0       | 0     | 0     |
| Dec         |     | 308   | 310                          | 674      | 984   | 3,216  | 3,246                          | 5,746  | 8,992  | 3,524  | 3,556          | 6,420  | 9,976  | 0    | 0                                 | 0               | 0     | 0    | 0                                 | 0                | 0     | 0    | 0       | 0     | 0     |
| Jan 20      |     | 323   | 324                          | 709      | 1,033 | 3,393  | 3,430                          | 6,052  | 9,482  | 3,716  | 3,754          | 6,761  | 10,515 | 0    | 0                                 | 0               | 0     | 0    | 0                                 | 0                | 0     | 0    | 0       | 0     | 0     |
| Feb         |     | 332   | 331                          | 736      | 1,067 | 3,324  | 3,369                          | 5,817  | 9,186  | 3,656  | 3,700          | 6,553  | 10,253 | 0    | 0                                 | 0               | 0     | 0    | 0                                 | 0                | 0     | 0    | 0       | 0     | 0     |
| Mar         |     | 347   | 352                          | 707      | 1,059 | 3,391  | 3,445                          | 5,926  | 9,371  | 3,738  | 3,797          | 6,633  | 10,430 | 0    | 0                                 | 0               | 0     | 0    | 0                                 | 0                | 0     | 0    | 0       | 0     | 0     |
| Apr         |     |       |                              |          |       |        |                                |        |        |        |                |        |        |      |                                   |                 |       |      |                                   |                  |       |      |         |       |       |
| May         |     |       |                              |          |       |        |                                |        |        |        |                |        |        |      |                                   |                 |       |      |                                   |                  |       |      |         |       |       |
| Jun         |     |       |                              |          |       |        |                                |        |        |        |                |        |        |      |                                   |                 |       |      |                                   |                  |       |      |         |       |       |
| SFY20 TOTAL |     | 3,073 | 3,076                        | 6,656    | 9,732 | 30,625 | 30,889                         | 54,473 | 85,362 | 33,698 | 33,965         | 61,129 | 95,094 | 0    | 0                                 | 0               | 0     | 0    | 0                                 | 0                | 0     | 0    | 0       | 0     | 0     |
| SFY20 AVG   |     | 341   | 342                          | 740      | 1,081 | 3,403  | 3,432                          | 6,053  | 9,485  | 3,744  | 3,774          | 6,792  | 10,566 | 0    | 0                                 | 0               | 0     | 0    | 0                                 | 0                | 0     | 0    | 0       | 0     | 0     |

|             |       | (9)                         |       |       |        | (10)                        |        |        |        | (11)     |         |        | (12)       |
|-------------|-------|-----------------------------|-------|-------|--------|-----------------------------|--------|--------|--------|----------|---------|--------|------------|
|             |       | NET GRAN<br>WITH PI<br>HOUS | UBLIC |       |        | NET GRAN<br>WITHOUT<br>HOUS | PUBLIC |        |        | NET GRAN | TS PAID |        | AVG<br>FAM |
| MONTH       | CASE  | ADULT                       | CHILD | RECIP | CASE   | ADULT                       | CHILD  | RECIP  | CASE   | ADULT    | CHILD   | RECIP  | SIZE       |
| Jul 19      | 375   | 374                         | 818   | 1,192 | 3,503  | 3,518                       | 6,230  | 9,748  | 3,878  | 3,892    | 7,048   | 10,940 | 2.82       |
| Aug         | 352   | 352                         | 785   | 1,137 | 3,421  | 3,447                       | 6,087  | 9,534  | 3,773  | 3,799    | 6,872   | 10,671 | 2.83       |
| Sep         | 352   | 349                         | 754   | 1,103 | 3,436  | 3,447                       | 6,133  | 9,580  | 3,788  | 3,796    | 6,887   | 10,683 | 2.82       |
| Oct         | 355   | 357                         | 761   | 1,118 | 3,571  | 3,594                       | 6,413  | 10,007 | 3,926  | 3,951    | 7,174   | 11,125 | 2.83       |
| Nov         | 329   | 327                         | 712   | 1,039 | 3,370  | 3,393                       | 6,069  | 9,462  | 3,699  | 3,720    | 6,781   | 10,501 | 2.84       |
| Dec         | 308   | 310                         | 674   | 984   | 3,216  | 3,246                       | 5,746  | 8,992  | 3,524  | 3,556    | 6,420   | 9,976  | 2.83       |
| Jan 20      | 323   | 324                         | 709   | 1,033 | 3,393  | 3,430                       | 6,052  | 9,482  | 3,716  | 3,754    | 6,761   | 10,515 | 2.83       |
| Feb         | 332   | 331                         | 736   | 1,067 | 3,324  | 3,369                       | 5,817  | 9,186  | 3,656  | 3,700    | 6,553   | 10,253 | 2.80       |
| Mar         | 347   | 352                         | 707   | 1,059 | 3,391  | 3,445                       | 5,926  | 9,371  | 3,738  | 3,797    | 6,633   | 10,430 | 2.79       |
| Apr         |       |                             |       |       |        |                             |        |        |        |          |         |        |            |
| May         |       |                             |       |       |        |                             |        |        |        |          |         |        |            |
| Jun         |       |                             |       |       |        |                             |        |        |        |          |         |        |            |
| SFY20 TOTAL | 3,073 | 3,076                       | 6,656 | 9,732 | 30,625 | 30,889                      | 54,473 | 85,362 | 33,698 | 33,965   | 61,129  | 95,094 |            |
| SFY20 AVG   | 341   | 342                         | 740   | 1,081 | 3,403  | 3,432                       | 6,053  | 9,485  | 3,744  | 3,774    | 6,792   | 10,566 | 2.82       |

NOTE: ALL NON-CASH AID CODE PAYMENTS ARE ADDED TO COLUMN # 4 & 7.

SOURCES: K:\BUDGET\R&S\Caseload by Aid Code\DWSS Secondary

#### AID CODE: TN

#### STATE FISCAL YEAR 2020

|             | (4.4)        |                |                |                |                | (40)          | (40)         | (20)           | (80)           | (44)      | (44)      |          |            |
|-------------|--------------|----------------|----------------|----------------|----------------|---------------|--------------|----------------|----------------|-----------|-----------|----------|------------|
|             | (13)         | (14)           | (15)           | (16)           | (17)           | (18)          | (19)         | (20)           | (21)           | (22)      | (23)      | (24)     | (25)       |
|             | GROSS TOTAL  | GROSS TOTAL    | GROSS          | TOTAL          | TOTAL          |               | NET TOTAL    | NET TOTAL      | NET            | AVG       | AVG       | AVG      | AVG        |
|             | GRANTS PAID  | GRANTS PAID    | TOTAL          | CANCELLATIONS  | CANCELLATIONS  |               | GRANTS PAID  | GRANTS PAID    | TOTAL          | GRANT     | GRANT     | GRANT    | GRANT      |
|             | WITH PUBLIC  | WITHOUT PUBLIC | GRANTS         | WITH           | WITHOUT        | TOTAL         | WITH PUBLIC  | WITHOUT PUBLIC | GRANTS         | PER RECIP | PER RECIP | PER      | PER        |
| MONTH       | HOUSING      | HOUSING        | PAID           | PUBLIC HOUSING | PUBLIC HOUSING | CANCELLATIONS | HOUSING      | HOUSING        | PAID           | WITH PH   | W/O PH    | RECIP    | FAMILY     |
| Jul 19      | \$101,624.00 | \$948,949.00   | \$1,050,573.00 | \$0.00         | \$0.00         | \$0.00        | \$101,624.00 | \$948,949.00   | \$1,050,573.00 | \$85.26   | \$97.35   | \$96.03  | \$270.91   |
| Aug         | \$98,541.00  | \$959,441.00   | \$1,057,982.00 | \$0.00         | \$0.00         | \$0.00        | \$98,541.00  | \$959,441.00   | \$1,057,982.00 | \$86.67   | \$100.63  | \$99.15  | \$280.41   |
| Sep         | \$93,814.00  | \$973,475.00   | \$1,067,289.00 | \$0.00         | \$0.00         | \$0.00        | \$93,814.00  | \$973,475.00   | \$1,067,289.00 | \$85.05   | \$101.62  | \$99.91  | \$281.76   |
| Oct         | \$92,361.00  | \$979,344.00   | \$1,071,705.00 | \$0.00         | \$0.00         | \$0.00        | \$92,361.00  | \$979,344.00   | \$1,071,705.00 | \$82.61   | \$97.87   | \$96.33  | \$272.98   |
| Nov         | \$89,256.00  | \$950,682.00   | \$1,039,938.00 | \$0.00         | \$0.00         | \$0.00        | \$89,256.00  | \$950,682.00   | \$1,039,938.00 | \$85.91   | \$100.47  | \$99.03  | \$281.14   |
| Dec         | \$84,702.00  | \$920,387.00   | \$1,005,089.00 | \$0.00         | \$0.00         | \$0.00        | \$84,702.00  | \$920,387.00   | \$1,005,089.00 | \$86.08   | \$102.36  | \$100.75 | \$285.21   |
| Jan 20      | \$84,494.00  | \$927,718.00   | \$1,012,212.00 | \$0.00         | \$0.00         | \$0.00        | \$84,494.00  | \$927,718.00   | \$1,012,212.00 | \$81.79   | \$97.84   | \$96.26  | \$272.39   |
| Feb         | \$89,825.00  | \$930,582.00   | \$1,020,407.00 | \$0.00         | \$0.00         | \$0.00        | \$89,825.00  | \$930,582.00   | \$1,020,407.00 | \$84.18   | \$101.30  | \$99.52  | \$279.10   |
| Mar         | \$88,747.00  | \$925,856.00   | \$1,014,603.00 | \$0.00         | \$0.00         | \$0.00        | \$88,747.00  | \$925,856.00   | \$1,014,603.00 | \$83.80   | \$98.80   | \$97.28  | \$271.43   |
| Apr         |              |                |                |                |                |               |              |                |                |           |           |          |            |
| May         |              |                |                |                |                |               |              |                |                |           |           |          |            |
| Jun         |              |                |                |                |                |               |              |                |                |           |           |          |            |
| SFY20 TOTAL | \$823,364.00 | \$8,516,434.00 | \$9,339,798.00 | \$0.00         | \$0.00         | \$0.00        | \$823,364.00 | \$8,516,434.00 | \$9,339,798.00 | \$761.36  | \$898.24  | \$884.26 | \$2,495.33 |
| SFY20 AVG   | \$91,484.89  | \$946,270.44   | \$1,037,755.33 | \$0.00         | \$0.00         | \$0.00        | \$91,484.89  | \$946,270.44   | \$1,037,755.33 | \$84.60   | \$99.80   | \$98.25  | \$277.26   |

NOTE: ALL NON-CASH AID CODE PAYMENTS ARE ADDED TO COLUMN # 4 & 7 & 14.

#### AID CODE: TN1

#### STATE FISCAL YEAR 2020

|             | (1) (2) |      | (3)                          |         |       |      | (4)                            |       |       |      | (5)     |       |       |      | (6)                                |                 |       |      | (7)                               |                  |       |      | (8)     |       |       |
|-------------|---------|------|------------------------------|---------|-------|------|--------------------------------|-------|-------|------|---------|-------|-------|------|------------------------------------|-----------------|-------|------|-----------------------------------|------------------|-------|------|---------|-------|-------|
|             |         | 1    | GROSS G<br>PAID WITH<br>HOUS | IPUBLIC |       |      | GROSS G<br>PAID WI<br>PUBLIC H | THOUT |       |      | TOTAL O |       |       |      | GRAI<br>CANCELL<br>WITH PU<br>HOUS | ATIONS<br>JBLIC |       |      | GRA<br>CANCELL<br>WITHOUT<br>HOUS | ATIONS<br>PUBLIC |       |      | TOTAL C |       |       |
| MONTH       |         | CASE | ADULT                        | CHILD   | RECIP | CASE | ADULT                          | CHILD | RECIP | CASE | ADULT   | CHILD | RECIP | CASE | ADULT                              | CHILD           | RECIP | CASE | ADULT                             | CHILD            | RECIP | CASE | ADULT   | CHILD | RECIP |
| Jul 19      |         | 2    | 3                            | 5       | 8     | 31   | 59                             | 66    | 125   | 33   | 62      | 71    | 133   | 0    | 0                                  | 0               | 0     | 0    | 0                                 | 0                | 0     | 0    | 0       | 0     | 0     |
| Aug         |         | 1    | 1                            | 3       | 4     | 30   | 58                             | 51    | 109   | 31   | 59      | 54    | 113   | 0    | 0                                  | 0               | 0     | 0    | 0                                 | 0                | 0     | 0    | 0       | 0     | 0     |
| Sep         |         | 2    | 4                            | 3       | 7     | 32   | 61                             | 65    | 126   | 34   | 65      | 68    | 133   | 0    | 0                                  | 0               | 0     | 0    | 0                                 | 0                | 0     | 0    | 0       | 0     | 0     |
| Oct         |         | 2    | 4                            | 3       | 7     | 32   | 63                             | 55    | 118   | 34   | 67      | 58    | 125   | 0    | 0                                  | 0               | 0     | 0    | 0                                 | 0                | 0     | 0    | 0       | 0     | 0     |
| Nov         |         | 1    | 2                            | 2       | 4     | 22   | 44                             | 33    | 77    | 23   | 46      | 35    | 81    | 0    | 0                                  | 0               | 0     | 0    | 0                                 | 0                | 0     | 0    | 0       | 0     | 0     |
| Dec         |         | 1    | 2                            | 2       | 4     | 18   | 36                             | 33    | 69    | 19   | 38      | 35    | 73    | 0    | 0                                  | 0               | 0     | 0    | 0                                 | 0                | 0     | 0    | 0       | 0     | 0     |
| Jan 20      |         | 1    | 2                            | 2       | 4     | 17   | 36                             | 33    | 69    | 18   | 38      | 35    | 73    | 0    | 0                                  | 0               | 0     | 0    | 0                                 | 0                | 0     | 0    | 0       | 0     | 0     |
| Feb         |         | 1    | 2                            | 2       | 4     | 25   | 50                             | 68    | 118   | 26   | 52      | 70    | 122   | 0    | 0                                  | 0               | 0     | 0    | 0                                 | 0                | 0     | 0    | 0       | 0     | 0     |
| Mar         |         | 1    | 2                            | 2       | 4     | 26   | 51                             | 62    | 113   | 27   | 53      | 64    | 117   | 0    | 0                                  | 0               | 0     | 0    | 0                                 | 0                | 0     | 0    | 0       | 0     | 0     |
| Apr         |         |      |                              |         |       |      |                                |       |       |      |         |       |       |      |                                    |                 |       |      |                                   |                  |       |      |         |       |       |
| May         |         |      |                              |         |       |      |                                |       |       |      |         |       |       |      |                                    |                 |       |      |                                   |                  |       |      |         |       |       |
| Jun         |         |      |                              |         |       |      |                                |       |       |      |         |       |       |      |                                    |                 |       |      |                                   |                  |       |      |         |       |       |
| SFY20 TOTAL |         | 12   | 22                           | 24      | 46    | 233  | 458                            | 466   | 924   | 245  | 480     | 490   | 970   | 0    | 0                                  | 0               | 0     | 0    | 0                                 | 0                | 0     | 0    | 0       | 0     | 0     |
| SFY20 AVG   |         | 1    | 2                            | 3       | 5     | 26   | 51                             | 52    | 103   | 27   | 53      | 54    | 108   | 0    | 0                                  | 0               | 0     | 0    | 0                                 | 0                | 0     | 0    | 0       | 0     | 0     |

|             |      | (9)                         |       |       |      | (10)                        |        |       |      | (11)     |         |       | (12)       |
|-------------|------|-----------------------------|-------|-------|------|-----------------------------|--------|-------|------|----------|---------|-------|------------|
|             |      | NET GRAN<br>WITH PI<br>HOUS | UBLIC |       |      | NET GRAN<br>WITHOUT<br>HOUS | PUBLIC |       |      | NET GRAN | TS PAID |       | AVG<br>FAM |
| MONTH       | CASE | ADULT                       | CHILD | RECIP | CASE | ADULT                       | CHILD  | RECIP | CASE | ADULT    | CHILD   | RECIP | SIZE       |
| Jul 19      | 2    | 3                           | 5     | 8     | 31   | 59                          | 66     | 125   | 33   | 62       | 71      | 133   | 4.03       |
| Aug         | 1    | 1                           | 3     | 4     | 30   | 58                          | 51     | 109   | 31   | 59       | 54      | 113   | 3.65       |
| Sep         | 2    | 4                           | 3     | 7     | 32   | 61                          | 65     | 126   | 34   | 65       | 68      | 133   | 3.91       |
| Oct         | 2    | 4                           | 3     | 7     | 32   | 63                          | 55     | 118   | 34   | 67       | 58      | 125   | 3.68       |
| Nov         | 1    | 2                           | 2     | 4     | 22   | 44                          | 33     | 77    | 23   | 46       | 35      | 81    | 3.52       |
| Dec         | 1    | 2                           | 2     | 4     | 18   | 36                          | 33     | 69    | 19   | 38       | 35      | 73    | 3.84       |
| Jan 20      | 1    | 2                           | 2     | 4     | 17   | 36                          | 33     | 69    | 18   | 38       | 35      | 73    | 4.06       |
| Feb         | 1    | 2                           | 2     | 4     | 25   | 50                          | 68     | 118   | 26   | 52       | 70      | 122   | 4.69       |
| Mar         | 1    | 2                           | 2     | 4     | 26   | 51                          | 62     | 113   | 27   | 53       | 64      | 117   | 4.33       |
| Apr         |      |                             |       |       |      |                             |        |       |      |          |         |       |            |
| May         |      |                             |       |       |      |                             |        |       |      |          |         |       |            |
| Jun         |      |                             |       |       |      |                             |        |       |      |          |         |       |            |
| SFY20 TOTAL | 12   | 22                          | 24    | 46    | 233  | 458                         | 466    | 924   | 245  | 480      | 490     | 970   |            |
| SFY20 AVG   | 1    | 2                           | 3     | 5     | 26   | 51                          | 52     | 103   | 27   | 53       | 54      | 108   | 3.97       |

NOTE: ALL NON-CASH AID CODE PAYMENTS ARE ADDED TO COLUMN # 4 & 7.

SOURCES: K:\BUDGET\R&S\Caseload by Aid Code\DWSS Secondary

#### AID CODE: TN1

#### STATE FISCAL YEAR 2020

| 1           |             |                |             |                |                |               |             |                |             |           |           |          |            |
|-------------|-------------|----------------|-------------|----------------|----------------|---------------|-------------|----------------|-------------|-----------|-----------|----------|------------|
|             | (13)        | (14)           | (15)        | (16)           | (17)           | (18)          | (19)        | (20)           | (21)        | (22)      | (23)      | (24)     | (25)       |
|             | GROSS TOTAL | GROSS TOTAL    | GROSS       | TOTAL          | TOTAL          |               | NET TOTAL   | NET TOTAL      | NET         | AVG       | AVG       | AVG      | AVG        |
|             | GRANTS PAID | GRANTS PAID    | TOTAL       | CANCELLATIONS  | CANCELLATIONS  |               | GRANTS PAID | GRANTS PAID    | TOTAL       | GRANT     | GRANT     | GRANT    | GRANT      |
|             | WITH PUBLIC | WITHOUT PUBLIC | GRANTS      | WITH           | WITHOUT        | TOTAL         | WITH PUBLIC | WITHOUT PUBLIC | GRANTS      | PER RECIP | PER RECIP | PER      | PER        |
| MONTH       | HOUSING     | HOUSING        | PAID        | PUBLIC HOUSING | PUBLIC HOUSING | CANCELLATIONS | HOUSING     | HOUSING        | PAID        | WITH PH   | W/O PH    | RECIP    | FAMILY     |
| Jul 19      | \$828.00    | \$8,960.00     | \$9,788.00  | \$0.00         | \$0.00         | \$0.00        | \$828.00    | \$8,960.00     | \$9,788.00  | \$103.50  | \$71.68   | \$73.59  | \$296.61   |
| Aug         | \$452.00    | \$7,599.00     | \$8,051.00  | \$0.00         | \$0.00         | \$0.00        | \$452.00    | \$7,599.00     | \$8,051.00  | \$113.00  | \$69.72   | \$71.25  | \$259.71   |
| Sep         | \$439.00    | \$9,264.00     | \$9,703.00  | \$0.00         | \$0.00         | \$0.00        | \$439.00    | \$9,264.00     | \$9,703.00  | \$62.71   | \$73.52   | \$72.95  | \$285.38   |
| Oct         | \$762.00    | \$9,015.00     | \$9,777.00  | \$0.00         | \$0.00         | \$0.00        | \$762.00    | \$9,015.00     | \$9,777.00  | \$108.86  | \$76.40   | \$78.22  | \$287.56   |
| Nov         | \$376.00    | \$5,960.00     | \$6,336.00  | \$0.00         | \$0.00         | \$0.00        | \$376.00    | \$5,960.00     | \$6,336.00  | \$94.00   | \$77.40   | \$78.22  | \$275.48   |
| Dec         | \$376.00    | \$4,963.00     | \$5,339.00  | \$0.00         | \$0.00         | \$0.00        | \$376.00    | \$4,963.00     | \$5,339.00  | \$94.00   | \$71.93   | \$73.14  | \$281.00   |
| Jan 20      | \$376.00    | \$6,031.00     | \$6,407.00  | \$0.00         | \$0.00         | \$0.00        | \$376.00    | \$6,031.00     | \$6,407.00  | \$94.00   | \$87.41   | \$87.77  | \$355.94   |
| Feb         | \$376.00    | \$7,947.00     | \$8,323.00  | \$0.00         | \$0.00         | \$0.00        | \$376.00    | \$7,947.00     | \$8,323.00  | \$94.00   | \$67.35   | \$68.22  | \$320.12   |
| Mar         | \$376.00    | \$9,093.00     | \$9,469.00  | \$0.00         | \$0.00         | \$0.00        | \$376.00    | \$9,093.00     | \$9,469.00  | \$94.00   | \$80.47   | \$80.93  | \$350.70   |
| Apr         |             |                |             |                |                |               |             |                |             |           |           |          |            |
| May         |             |                |             |                |                |               |             |                |             |           |           |          |            |
| Jun         |             |                |             |                |                |               |             |                |             |           |           |          |            |
| SFY20 TOTAL | \$4,361.00  | \$68,832.00    | \$73,193.00 | \$0.00         | \$0.00         | \$0.00        | \$4,361.00  | \$68,832.00    | \$73,193.00 | \$858.07  | \$675.87  | \$684.29 | \$2,712.50 |
| SFY20 AVG   | \$484.56    | \$7,648.00     | \$8,132.56  | \$0.00         | \$0.00         | \$0.00        | \$484.56    | \$7,648.00     | \$8,132.56  | \$95.34   | \$75.10   | \$76.03  | \$301.39   |

NOTE: ALL NON-CASH AID CODE PAYMENTS ARE ADDED TO COLUMN # 4 & 7 & 14.

#### AID CODE: TN2

#### STATE FISCAL YEAR 2020

| (1          | ) (2) |      | (3)                          |        |       |       | (4)                            |        |        |       | (5)     |        |        |      | (6)                              |                 |       |      | (7)                               |                  |       |      | (8)     |       |       |
|-------------|-------|------|------------------------------|--------|-------|-------|--------------------------------|--------|--------|-------|---------|--------|--------|------|----------------------------------|-----------------|-------|------|-----------------------------------|------------------|-------|------|---------|-------|-------|
|             |       | 1    | GROSS G<br>PAID WITH<br>HOUS | PUBLIC |       |       | GROSS G<br>PAID WI<br>PUBLIC H | THOUT  |        |       | TOTAL O |        |        |      | GRA<br>CANCELL<br>WITH P<br>HOUS | ATIONS<br>UBLIC |       |      | GRA<br>CANCELL<br>WITHOUT<br>HOUS | ATIONS<br>PUBLIC |       |      | TOTAL C |       |       |
| MONTH       |       | CASE | ADULT                        | CHILD  | RECIP | CASE  | ADULT                          | CHILD  | RECIP  | CASE  | ADULT   | CHILD  | RECIP  | CASE | ADULT                            | CHILD           | RECIP | CASE | ADULT                             | CHILD            | RECIP | CASE | ADULT   | CHILD | RECIP |
| Jul 19      |       | 21   | 42                           | 63     | 105   | 568   | 1,119                          | 1,312  | 2,431  | 589   | 1,161   | 1,375  | 2,536  | 0    | 0                                | 0               | 0     | 0    | 0                                 | 0                | 0     | 0    | 0       | 0     | 0     |
| Aug         |       | 19   | 38                           | 56     | 94    | 562   | 1,110                          | 1,306  | 2,416  | 581   | 1,148   | 1,362  | 2,510  | 0    | 0                                | 0               | 0     | 0    | 0                                 | 0                | 0     | 0    | 0       | 0     | 0     |
| Sep         |       | 21   | 41                           | 54     | 95    | 596   | 1,171                          | 1,411  | 2,582  | 617   | 1,212   | 1,465  | 2,677  | 0    | 0                                | 0               | 0     | 0    | 0                                 | 0                | 0     | 0    | 0       | 0     | 0     |
| Oct         |       | 21   | 42                           | 57     | 99    | 620   | 1,218                          | 1,494  | 2,712  | 641   | 1,260   | 1,551  | 2,811  | 0    | 0                                | 0               | 0     | 0    | 0                                 | 0                | 0     | 0    | 0       | 0     | 0     |
| Nov         |       | 14   | 28                           | 34     | 62    | 577   | 1,143                          | 1,376  | 2,519  | 591   | 1,171   | 1,410  | 2,581  | 0    | 0                                | 0               | 0     | 0    | 0                                 | 0                | 0     | 0    | 0       | 0     | 0     |
| Dec         |       | 16   | 32                           | 40     | 72    | 595   | 1,177                          | 1,421  | 2,598  | 611   | 1,209   | 1,461  | 2,670  | 0    | 0                                | 0               | 0     | 0    | 0                                 | 0                | 0     | 0    | 0       | 0     | 0     |
| Jan 20      |       | 17   | 34                           | 48     | 82    | 681   | 1,213                          | 1,486  | 2,699  | 698   | 1,247   | 1,534  | 2,781  | 0    | 0                                | 0               | 0     | 0    | 0                                 | 0                | 0     | 0    | 0       | 0     | 0     |
| Feb         |       | 14   | 29                           | 35     | 64    | 573   | 1,138                          | 1,348  | 2,486  | 587   | 1,167   | 1,383  | 2,550  | 0    | 0                                | 0               | 0     | 0    | 0                                 | 0                | 0     | 0    | 0       | 0     | 0     |
| Mar         |       | 13   | 26                           | 28     | 54    | 603   | 1,191                          | 1,427  | 2,618  | 616   | 1,217   | 1,455  | 2,672  | 0    | 0                                | 0               | 0     | 0    | 0                                 | 0                | 0     | 0    | 0       | 0     | 0     |
| Apr         |       |      |                              |        |       |       |                                |        |        |       |         |        |        |      |                                  |                 |       |      |                                   |                  |       |      |         |       |       |
| May         |       |      |                              |        |       |       |                                |        |        |       |         |        |        |      |                                  |                 |       |      |                                   |                  |       |      |         |       |       |
| Jun         |       |      |                              |        |       |       |                                |        |        |       |         |        |        |      |                                  |                 |       |      |                                   |                  |       |      |         |       |       |
| SFY20 TOTAL |       | 156  | 312                          | 415    | 727   | 5,375 | 10,480                         | 12,581 | 23,061 | 5,531 | 10,792  | 12,996 | 23,788 | 0    | 0                                | 0               | 0     | 0    | 0                                 | 0                | 0     | 0    | 0       | 0     | 0     |
| SFY20 AVG   |       | 17   | 35                           | 46     | 81    | 597   | 1,164                          | 1,398  | 2,562  | 615   | 1,199   | 1,444  | 2,643  | 0    | 0                                | 0               | 0     | 0    | 0                                 | 0                | 0     | 0    | 0       | 0     | 0     |

|             |      | (9)                         |       |       |       | (10)                        |        |        |       | (11)     |         |        | (12)       |
|-------------|------|-----------------------------|-------|-------|-------|-----------------------------|--------|--------|-------|----------|---------|--------|------------|
|             |      | NET GRAN<br>WITH PO<br>HOUS | UBLIC |       |       | NET GRAN<br>WITHOUT<br>HOUS | PUBLIC |        |       | NET GRAN | TS PAID |        | AVG<br>FAM |
| MONTH       | CASE | ADULT                       | CHILD | RECIP | CASE  | ADULT                       | CHILD  | RECIP  | CASE  | ADULT    | CHILD   | RECIP  | SIZE       |
| Jul 19      | 21   | 42                          | 63    | 105   | 568   | 1,119                       | 1,312  | 2,431  | 589   | 1,161    | 1,375   | 2,536  | 4.31       |
| Aug         | 19   | 38                          | 56    | 94    | 562   | 1,110                       | 1,306  | 2,416  | 581   | 1,148    | 1,362   | 2,510  | 4.32       |
| Sep         | 21   | 41                          | 54    | 95    | 596   | 1,171                       | 1,411  | 2,582  | 617   | 1,212    | 1,465   | 2,677  | 4.34       |
| Oct         | 21   | 42                          | 57    | 99    | 620   | 1,218                       | 1,494  | 2,712  | 641   | 1,260    | 1,551   | 2,811  | 4.39       |
| Nov         | 14   | 28                          | 34    | 62    | 577   | 1,143                       | 1,376  | 2,519  | 591   | 1,171    | 1,410   | 2,581  | 4.37       |
| Dec         | 16   | 32                          | 40    | 72    | 595   | 1,177                       | 1,421  | 2,598  | 611   | 1,209    | 1,461   | 2,670  | 4.37       |
| Jan 20      | 17   | 34                          | 48    | 82    | 681   | 1,213                       | 1,486  | 2,699  | 698   | 1,247    | 1,534   | 2,781  | 3.98       |
| Feb         | 14   | 29                          | 35    | 64    | 573   | 1,138                       | 1,348  | 2,486  | 587   | 1,167    | 1,383   | 2,550  | 4.34       |
| Mar         | 13   | 26                          | 28    | 54    | 603   | 1,191                       | 1,427  | 2,618  | 616   | 1,217    | 1,455   | 2,672  | 4.34       |
| Apr         |      |                             |       |       |       |                             |        |        |       |          |         |        |            |
| May         |      |                             |       |       |       |                             |        |        |       |          |         |        |            |
| Jun         |      |                             |       |       |       |                             |        |        |       |          |         |        |            |
| SFY20 TOTAL | 156  | 312                         | 415   | 727   | 5,375 | 10,480                      | 12,581 | 23,061 | 5,531 | 10,792   | 12,996  | 23,788 |            |
| SFY20 AVG   | 19   | 38                          | 53    | 81    | 597   | 1,164                       | 1,398  | 2,562  | 615   | 1,199    | 1,444   | 2,643  | 4.31       |

NOTE: ALL NON-CASH AID CODE PAYMENTS ARE ADDED TO COLUMN # 4 & 7.

SOURCES: K:\BUDGET\R&S\Caseload by Aid Code\DWSS Secondary

#### AID CODE: TN2

#### STATE FISCAL YEAR 2020

|             | (13)        | (14)           | (15)           | (16)           | (17)           | (18)          | (19)        | (20)           | (21)           | (22)      | (23)      | (24)     | (25)       |
|-------------|-------------|----------------|----------------|----------------|----------------|---------------|-------------|----------------|----------------|-----------|-----------|----------|------------|
|             | , ,         | 1 /            | 1 /            |                | 1 1            | (10)          | 1           | 1 1            | 1 /            | 1 /       | ` '       | ì î      |            |
|             | GROSS TOTAL | GROSS TOTAL    | GROSS          | TOTAL          | TOTAL          |               | NET TOTAL   | NET TOTAL      | NET            | AVG       | AVG       | AVG      | AVG        |
|             | GRANTS PAID | GRANTS PAID    | TOTAL          | CANCELLATIONS  | CANCELLATIONS  |               | GRANTS PAID | GRANTS PAID    | TOTAL          | GRANT     | GRANT     | GRANT    | GRANT      |
|             | WITH PUBLIC | WITHOUT PUBLIC | GRANTS         | WITH           | WITHOUT        | TOTAL         | WITH PUBLIC | WITHOUT PUBLIC | GRANTS         | PER RECIP | PER RECIP | PER      | PER        |
| MONTH       | HOUSING     | HOUSING        | PAID           | PUBLIC HOUSING | PUBLIC HOUSING | CANCELLATIONS | HOUSING     | HOUSING        | PAID           | WITH PH   | W/O PH    | RECIP    | FAMILY     |
| Jul 19      | \$7,046.00  | \$162,749.00   | \$169,795.00   | \$0.00         | \$0.00         | \$0.00        | \$7,046.00  | \$162,749.00   | \$169,795.00   | \$67.10   | \$66.95   | \$66.95  | \$288.28   |
| Aug         | \$5,698.00  | \$169,851.00   | \$175,549.00   | \$0.00         | \$0.00         | \$0.00        | \$5,698.00  | \$169,851.00   | \$175,549.00   | \$60.62   | \$70.30   | \$69.94  | \$302.15   |
| Sep         | \$6,623.00  | \$178,209.00   | \$184,832.00   | \$0.00         | \$0.00         | \$0.00        | \$6,623.00  | \$178,209.00   | \$184,832.00   | \$69.72   | \$69.02   | \$69.04  | \$299.57   |
| Oct         | \$6,315.00  | \$183,707.00   | \$190,022.00   | \$0.00         | \$0.00         | \$0.00        | \$6,315.00  | \$183,707.00   | \$190,022.00   | \$63.79   | \$67.74   | \$67.60  | \$296.45   |
| Nov         | \$4,084.00  | \$172,763.00   | \$176,847.00   | \$0.00         | \$0.00         | \$0.00        | \$4,084.00  | \$172,763.00   | \$176,847.00   | \$65.87   | \$68.58   | \$68.52  | \$299.23   |
| Dec         | \$4,869.00  | \$178,061.00   | \$182,930.00   | \$0.00         | \$0.00         | \$0.00        | \$4,869.00  | \$178,061.00   | \$182,930.00   | \$67.63   | \$68.54   | \$68.51  | \$299.39   |
| Jan 20      | \$3,973.00  | \$175,458.00   | \$179,431.00   | \$0.00         | \$0.00         | \$0.00        | \$3,973.00  | \$175,458.00   | \$179,431.00   | \$48.45   | \$65.01   | \$64.52  | \$257.06   |
| Feb         | \$3,533.00  | \$167,410.00   | \$170,943.00   | \$0.00         | \$0.00         | \$0.00        | \$3,533.00  | \$167,410.00   | \$170,943.00   | \$55.20   | \$67.34   | \$67.04  | \$291.21   |
| Mar         | \$3,862.00  | \$159,329.00   | \$163,191.00   | \$0.00         | \$0.00         | \$0.00        | \$3,862.00  | \$159,329.00   | \$163,191.00   | \$71.52   | \$60.86   | \$61.07  | \$264.92   |
| Apr         |             |                |                |                |                |               |             |                |                |           |           |          |            |
| May         |             |                |                |                |                |               |             |                |                |           |           |          |            |
| Jun         |             |                |                |                |                |               |             |                |                |           |           |          |            |
| SFY20 TOTAL | \$46,003.00 | \$1,547,537.00 | \$1,593,540.00 | \$0.00         | \$0.00         | \$0.00        | \$46,003.00 | \$1,547,537.00 | \$1,593,540.00 | \$569.89  | \$604.34  | \$603.20 | \$2,598.27 |
| SFY20 AVG   | \$5,111.44  | \$171,948.56   | \$177,060.00   | \$0.00         | \$0.00         | \$0.00        | \$5,111.44  | \$171,948.56   | \$177,060.00   | \$63.32   | \$67.15   | \$67.02  | \$288.70   |

NOTE: ALL NON-CASH AID CODE PAYMENTS ARE ADDED TO COLUMN # 4 & 7 & 14.

#### AID CODE: CON

#### STATE FISCAL YEAR 2020

|             | (1) (2) |       | (3)                           |        |       |        | (4)                            |        |        |        | (5)     |        |        |      | (6)                                |                 |       |      | (7)                               |                  |       |      | (8)     |       |       |
|-------------|---------|-------|-------------------------------|--------|-------|--------|--------------------------------|--------|--------|--------|---------|--------|--------|------|------------------------------------|-----------------|-------|------|-----------------------------------|------------------|-------|------|---------|-------|-------|
|             |         |       | GROSS GI<br>AID WITH<br>HOUSI | PUBLIC |       |        | GROSS G<br>PAID WI<br>PUBLIC H | THOUT  |        |        | TOTAL O |        |        |      | GRAI<br>CANCELL<br>WITH PU<br>HOUS | ATIONS<br>JBLIC |       |      | GRA<br>CANCELL<br>WITHOUT<br>HOUS | ATIONS<br>PUBLIC |       |      | TOTAL ( |       |       |
| MONTH       |         | CASE  | ADULT                         | CHILD  | RECIP | CASE   | ADULT                          | CHILD  | RECIP  | CASE   | ADULT   | CHILD  | RECIP  | CASE | ADULT                              | CHILD           | RECIP | CASE | ADULT                             | CHILD            | RECIP | CASE | ADULT   | CHILD | RECIP |
| Jul 19      |         | 323   | 4                             | 496    | 500   | 1,503  | 10                             | 2,434  | 2,444  | 1,826  | 14      | 2,930  | 2,944  | 0    | 0                                  | 0               | 0     | 0    | 0                                 | 0                | 0     | 0    | 0       | 0     | 0     |
| Aug         |         | 313   | 3                             | 472    | 475   | 1,521  | 22                             | 2,468  | 2,490  | 1,834  | 25      | 2,940  | 2,965  | 0    | 0                                  | 0               | 0     | 0    | 0                                 | 0                | 0     | 0    | 0       | 0     | 0     |
| Sep         |         | 313   | 5                             | 467    | 472   | 1,521  | 30                             | 2,476  | 2,506  | 1,834  | 35      | 2,943  | 2,978  | 0    | 0                                  | 0               | 0     | 0    | 0                                 | 0                | 0     | 0    | 0       | 0     | 0     |
| Oct         |         | 332   | 9                             | 504    | 513   | 1,588  | 42                             | 2,580  | 2,622  | 1,920  | 51      | 3,084  | 3,135  | 0    | 0                                  | 0               | 0     | 0    | 0                                 | 0                | 0     | 0    | 0       | 0     | 0     |
| Nov         |         | 320   | 7                             | 479    | 486   | 1,533  | 49                             | 2,464  | 2,513  | 1,853  | 56      | 2,943  | 2,999  | 0    | 0                                  | 0               | 0     | 0    | 0                                 | 0                | 0     | 0    | 0       | 0     | 0     |
| Dec         |         | 308   | 7                             | 463    | 470   | 1,486  | 47                             | 2,403  | 2,450  | 1,794  | 54      | 2,866  | 2,920  | 0    | 0                                  | 0               | 0     | 0    | 0                                 | 0                | 0     | 0    | 0       | 0     | 0     |
| Jan 20      |         | 307   | 8                             | 454    | 462   | 1,534  | 59                             | 2,502  | 2,561  | 1,841  | 67      | 2,956  | 3,023  | 0    | 0                                  | 0               | 0     | 0    | 0                                 | 0                | 0     | 0    | 0       | 0     | 0     |
| Feb         |         | 307   | 8                             | 454    | 462   | 1,500  | 55                             | 2,423  | 2,478  | 1,807  | 63      | 2,877  | 2,940  | 0    | 0                                  | 0               | 0     | 0    | 0                                 | 0                | 0     | 0    | 0       | 0     | 0     |
| Mar         |         | 314   | 7                             | 468    | 475   | 1,504  | 61                             | 2,419  | 2,480  | 1,818  | 68      | 2,887  | 2,955  | 0    | 0                                  | 0               | 0     | 0    | 0                                 | 0                | 0     | 0    | 0       | 0     | 0     |
| Apr         |         |       |                               |        |       |        |                                |        |        |        |         |        |        |      |                                    |                 |       |      |                                   |                  |       |      |         |       |       |
| May         |         |       |                               |        |       |        |                                |        |        |        |         |        |        |      |                                    |                 |       |      |                                   |                  |       |      |         |       |       |
| Jun         |         |       |                               |        |       |        |                                |        |        |        |         |        |        |      |                                    |                 |       |      |                                   |                  |       |      |         |       |       |
| SFY20 TOTAL |         | 2,837 | 58                            | 4,257  | 4,315 | 13,690 | 375                            | 22,169 | 22,544 | 16,527 | 433     | 26,426 | 26,859 | 0    | 0                                  | 0               | 0     | 0    | 0                                 | 0                | 0     | 0    | 0       | 0     | 0     |
| SFY20 AVG   |         | 315   | 6                             | 473    | 479   | 1.521  | 42                             | 2,463  | 2,505  | 1.836  | 48      | 2,936  | 2,984  | 0    | 0                                  | 0               | 0     | 0    | 0                                 | 0                | 0     | 0    | 0       | 0     | 0     |

|             |       | (9)                         |       |       |        | (10)                        |        |        |        | (11)     |          |        | (12)       |
|-------------|-------|-----------------------------|-------|-------|--------|-----------------------------|--------|--------|--------|----------|----------|--------|------------|
|             |       | NET GRAN<br>WITH PI<br>HOUS | UBLIC |       |        | NET GRAN<br>WITHOUT<br>HOUS | PUBLIC |        |        | NET GRAN | ITS PAID |        | AVG<br>FAM |
| MONTH       | CASE  | ADULT                       | CHILD | RECIP | CASE   | ADULT                       | CHILD  | RECIP  | CASE   | ADULT    | CHILD    | RECIP  | SIZE       |
| Jul 19      | 323   | 4                           | 496   | 500   | 1,503  | 10                          | 2,434  | 2,444  | 1,826  | 14       | 2,930    | 2,944  | 1.61       |
| Aug         | 313   | 3                           | 472   | 475   | 1,521  | 22                          | 2,468  | 2,490  | 1,834  | 25       | 2,940    | 2,965  | 1.62       |
| Sep         | 313   | 5                           | 467   | 472   | 1,521  | 30                          | 2,476  | 2,506  | 1,834  | 35       | 2,943    | 2,978  | 1.62       |
| Oct         | 332   | 9                           | 504   | 513   | 1,588  | 42                          | 2,580  | 2,622  | 1,920  | 51       | 3,084    | 3,135  | 1.63       |
| Nov         | 320   | 7                           | 479   | 486   | 1,533  | 49                          | 2,464  | 2,513  | 1,853  | 56       | 2,943    | 2,999  | 1.62       |
| Dec         | 308   | 7                           | 463   | 470   | 1,486  | 47                          | 2,403  | 2,450  | 1,794  | 54       | 2,866    | 2,920  | 1.63       |
| Jan 20      | 307   | 8                           | 454   | 462   | 1,534  | 59                          | 2,502  | 2,561  | 1,841  | 67       | 2,956    | 3,023  | 1.64       |
| Feb         | 307   | 8                           | 454   | 462   | 1,500  | 55                          | 2,423  | 2,478  | 1,807  | 63       | 2,877    | 2,940  | 1.63       |
| Mar         | 314   | 7                           | 468   | 475   | 1,504  | 61                          | 2,419  | 2,480  | 1,818  | 68       | 2,887    | 2,955  | 1.63       |
| Apr         |       |                             |       |       |        |                             |        |        |        |          |          |        |            |
| May         |       |                             |       |       |        |                             |        |        |        |          |          |        |            |
| Jun         |       |                             |       |       |        |                             |        |        |        |          |          |        |            |
| SFY20 TOTAL | 2,837 | 58                          | 4,257 | 4,315 | 13,690 | 375                         | 22,169 | 22,544 | 16,527 | 433      | 26,426   | 26,859 |            |
| SFY20 AVG   | 315   | 6                           | 473   | 479   | 1,521  | 42                          | 2,463  | 2,505  | 1,836  | 48       | 2,936    | 2,984  | 1.63       |

NOTE: ALL NON-CASH AID CODE PAYMENTS ARE ADDED TO COLUMN # 4 & 7.

SOURCES: K:\BUDGET\R&S\Caseload by Aid Code\DWSS Secondary

#### AID CODE: CON

#### STATE FISCAL YEAR 2020

|             | (13)           | (14)           | (15)           | (16)           | (17)           | (18)          | (19)           | (20)           | (21)           | (22)       | (23)       | (24)       | (25)       |
|-------------|----------------|----------------|----------------|----------------|----------------|---------------|----------------|----------------|----------------|------------|------------|------------|------------|
|             | GROSS TOTAL    | GROSS TOTAL    | GROSS          | TOTAL          | TOTAL          | 1 /           | NET TOTAL      | NET TOTAL      | NET            | AVG        | AVG        | AVG        | AVG        |
|             | GRANTS PAID    | GRANTS PAID    | TOTAL          | CANCELLATIONS  | CANCELLATIONS  |               | GRANTS PAID    | GRANTS PAID    | TOTAL          | GRANT      | GRANT      | GRANT      | GRANT      |
|             | WITH PUBLIC    | WITHOUT PUBLIC | GRANTS         | WITH           | WITHOUT        | TOTAL         | WITH PUBLIC    | WITHOUT PUBLIC | GRANTS         | PER RECIP  | PER RECIP  | PER        | PER        |
| MONTH       | HOUSING        | HOUSING        | PAID           | PUBLIC HOUSING | PUBLIC HOUSING | CANCELLATIONS | HOUSING        | HOUSING        | PAID           | WITH PH    | W/O PH     | RECIP      | FAMILY     |
| Jul 19      | \$137,430.00   | \$639,041.00   | \$776,471.00   | \$0.00         | \$0.00         | \$0.00        | \$137,430.00   | \$639,041.00   | \$776,471.00   | \$274.86   | \$261.47   | \$263.75   | \$425.23   |
| Aug         | \$133,582.00   | \$652,058.00   | \$785,640.00   | \$0.00         | \$0.00         | \$0.00        | \$133,582.00   | \$652,058.00   | \$785,640.00   | \$281.23   | \$261.87   | \$264.97   | \$428.38   |
| Sep         | \$131,634.00   | \$655,960.00   | \$787,594.00   | \$0.00         | \$0.00         | \$0.00        | \$131,634.00   | \$655,960.00   | \$787,594.00   | \$278.89   | \$261.76   | \$264.47   | \$429.44   |
| Oct         | \$137,038.00   | \$668,642.00   | \$805,680.00   | \$0.00         | \$0.00         | \$0.00        | \$137,038.00   | \$668,642.00   | \$805,680.00   | \$267.13   | \$255.01   | \$257.00   | \$419.63   |
| Nov         | \$136,398.00   | \$656,772.00   | \$793,170.00   | \$0.00         | \$0.00         | \$0.00        | \$136,398.00   | \$656,772.00   | \$793,170.00   | \$280.65   | \$261.35   | \$264.48   | \$428.05   |
| Dec         | \$131,597.00   | \$651,198.00   | \$782,795.00   | \$0.00         | \$0.00         | \$0.00        | \$131,597.00   | \$651,198.00   | \$782,795.00   | \$279.99   | \$265.80   | \$268.08   | \$436.34   |
| Jan 20      | \$129,227.00   | \$657,063.00   | \$786,290.00   | \$0.00         | \$0.00         | \$0.00        | \$129,227.00   | \$657,063.00   | \$786,290.00   | \$279.71   | \$256.57   | \$260.10   | \$427.10   |
| Feb         | \$131,100.00   | \$654,882.00   | \$785,982.00   | \$0.00         | \$0.00         | \$0.00        | \$131,100.00   | \$654,882.00   | \$785,982.00   | \$283.77   | \$264.28   | \$267.34   | \$434.97   |
| Mar         | \$129,481.00   | \$655,420.00   | \$784,901.00   | \$0.00         | \$0.00         | \$0.00        | \$129,481.00   | \$655,420.00   | \$784,901.00   | \$272.59   | \$264.28   | \$265.62   | \$431.74   |
| Apr         |                |                |                |                |                |               |                |                |                |            |            |            |            |
| May         |                |                |                |                |                |               |                |                |                |            |            |            |            |
| Jun         |                |                |                |                |                |               |                |                |                |            |            |            |            |
| SFY20 TOTAL | \$1,197,487.00 | \$5,891,036.00 | \$7,088,523.00 | \$0.00         | \$0.00         | \$0.00        | \$1,197,487.00 | \$5,891,036.00 | \$7,088,523.00 | \$2,498.82 | \$2,352.38 | \$2,375.80 | \$3,860.86 |
| SFY20 AVG   | \$133,054.11   | \$654,559.56   | \$787,613.67   | \$0.00         | \$0.00         | \$0.00        | \$133,054.11   | \$654,559.56   | \$787,613.67   | \$277.65   | \$261.38   | \$263.98   | \$428.98   |

NOTE: ALL NON-CASH AID CODE PAYMENTS ARE ADDED TO COLUMN # 4 & 7 & 14.

#### AID CODE: COK

#### STATE FISCAL YEAR 2020

|             | (1) (2) |      | (3)                          |         |       |       | (4)                             |       |       |       | (5)     |       |       |      | (6)                                |                 |       |      | (7)                                 |                  |       |      | (8)     |       |       |
|-------------|---------|------|------------------------------|---------|-------|-------|---------------------------------|-------|-------|-------|---------|-------|-------|------|------------------------------------|-----------------|-------|------|-------------------------------------|------------------|-------|------|---------|-------|-------|
|             |         | I    | GROSS G<br>PAID WITH<br>HOUS | IPUBLIC |       |       | GROSS G<br>PAID WIT<br>PUBLIC H | THOUT |       |       | TOTAL O |       |       |      | GRAI<br>CANCELL<br>WITH PU<br>HOUS | ATIONS<br>JBLIC |       |      | GRA!<br>CANCELL<br>WITHOUT<br>HOUS! | ATIONS<br>PUBLIC |       |      | TOTAL C |       |       |
| MONTH       |         | CASE | ADULT                        | CHILD   | RECIP | CASE  | ADULT                           | CHILD | RECIP | CASE  | ADULT   | CHILD | RECIP | CASE | ADULT                              | CHILD           | RECIP | CASE | ADULT                               | CHILD            | RECIP | CASE | ADULT   | CHILD | RECIP |
| Jul 19      |         | 22   | 0                            | 36      | 36    | 159   | 6                               | 288   | 294   | 181   | 6       | 324   | 330   | 0    | 0                                  | 0               | 0     | 0    | 0                                   | 0                | 0     | 0    | 0       | 0     | 0     |
| Aug         |         | 22   | 0                            | 37      | 37    | 161   | 5                               | 293   | 298   | 183   | 5       | 330   | 335   | 0    | 0                                  | 0               | 0     | 0    | 0                                   | 0                | 0     | 0    | 0       | 0     | 0     |
| Sep         |         | 22   | 2                            | 35      | 37    | 154   | 7                               | 275   | 282   | 176   | 9       | 310   | 319   | 0    | 0                                  | 0               | 0     | 0    | 0                                   | 0                | 0     | 0    | 0       | 0     | 0     |
| Oct         |         | 21   | 0                            | 33      | 33    | 160   | 8                               | 283   | 291   | 181   | 8       | 316   | 324   | 0    | 0                                  | 0               | 0     | 0    | 0                                   | 0                | 0     | 0    | 0       | 0     | 0     |
| Nov         |         | 21   | 0                            | 33      | 33    | 163   | 11                              | 285   | 296   | 184   | 11      | 318   | 329   | 0    | 0                                  | 0               | 0     | 0    | 0                                   | 0                | 0     | 0    | 0       | 0     | 0     |
| Dec         |         | 22   | 0                            | 35      | 35    | 156   | 10                              | 273   | 283   | 178   | 10      | 308   | 318   | 0    | 0                                  | 0               | 0     | 0    | 0                                   | 0                | 0     | 0    | 0       | 0     | 0     |
| Jan 20      |         | 22   | 2                            | 33      | 35    | 165   | 10                              | 286   | 296   | 187   | 12      | 319   | 331   | 0    | 0                                  | 0               | 0     | 0    | 0                                   | 0                | 0     | 0    | 0       | 0     | 0     |
| Feb         |         | 21   | 2                            | 32      | 34    | 162   | 9                               | 283   | 292   | 183   | 11      | 315   | 326   | 0    | 0                                  | 0               | 0     | 0    | 0                                   | 0                | 0     | 0    | 0       | 0     | 0     |
| Mar         |         | 21   | 3                            | 31      | 34    | 176   | 11                              | 302   | 313   | 197   | 14      | 333   | 347   | 0    | 0                                  | 0               | 0     | 0    | 0                                   | 0                | 0     | 0    | 0       | 0     | 0     |
| Apr         |         |      |                              |         |       |       |                                 |       |       |       |         |       |       |      |                                    |                 |       |      |                                     |                  |       |      |         |       |       |
| May         |         |      |                              |         |       |       |                                 |       |       |       |         |       |       |      |                                    |                 |       |      |                                     |                  |       |      |         |       |       |
| Jun         |         |      |                              |         |       |       |                                 |       |       |       |         |       |       |      |                                    |                 |       |      |                                     |                  |       |      |         |       |       |
| SFY20 TOTAL |         | 194  | 9                            | 305     | 314   | 1,456 | 77                              | 2,568 | 2,645 | 1,650 | 86      | 2,873 | 2,959 | 0    | 0                                  | 0               | 0     | 0    | 0                                   | 0                | 0     | 0    | 0       | 0     | 0     |
| SFY20 AVG   |         | 22   | 1                            | 34      | 35    | 162   | 9                               | 285   | 294   | 183   | 10      | 319   | 329   | 0    | 0                                  | 0               | 0     | 0    | 0                                   | 0                | 0     | 0    | 0       | 0     | 0     |

|             |   |     | (9)                         |       |       |       | (10)                        |        |       |       | (11)     |         |       | (12)       |
|-------------|---|-----|-----------------------------|-------|-------|-------|-----------------------------|--------|-------|-------|----------|---------|-------|------------|
|             |   |     | NET GRAN<br>WITH PI<br>HOUS | UBLIC |       |       | NET GRAN<br>WITHOUT<br>HOUS | PUBLIC |       |       | NET GRAN | TS PAID |       | AVG<br>FAM |
| MONTH       | С | ASE | ADULT                       | CHILD | RECIP | CASE  | ADULT                       | CHILD  | RECIP | CASE  | ADULT    | CHILD   | RECIP | SIZE       |
| Jul 19      |   | 22  | 0                           | 36    | 36    | 159   | 6                           | 288    | 294   | 181   | 6        | 324     | 330   | 1.82       |
| Aug         |   | 22  | 0                           | 37    | 37    | 161   | 5                           | 293    | 298   | 183   | 5        | 330     | 335   | 1.83       |
| Sep         |   | 22  | 2                           | 35    | 37    | 154   | 7                           | 275    | 282   | 176   | 9        | 310     | 319   | 1.81       |
| Oct         |   | 21  | 0                           | 33    | 33    | 160   | 8                           | 283    | 291   | 181   | 8        | 316     | 324   | 1.79       |
| Nov         |   | 21  | 0                           | 33    | 33    | 163   | 11                          | 285    | 296   | 184   | 11       | 318     | 329   | 1.79       |
| Dec         |   | 22  | 0                           | 35    | 35    | 156   | 10                          | 273    | 283   | 178   | 10       | 308     | 318   | 1.79       |
| Jan 20      |   | 22  | 2                           | 33    | 35    | 165   | 10                          | 286    | 296   | 187   | 12       | 319     | 331   | 1.77       |
| Feb         |   | 21  | 2                           | 32    | 34    | 162   | 9                           | 283    | 292   | 183   | 11       | 315     | 326   | 1.78       |
| Mar         |   | 21  | 3                           | 31    | 34    | 176   | 11                          | 302    | 313   | 197   | 14       | 333     | 347   | 1.76       |
| Apr         |   |     |                             |       |       |       |                             |        |       |       |          |         |       |            |
| May         |   |     |                             |       |       |       |                             |        |       |       |          |         |       |            |
| Jun         |   |     |                             |       |       |       |                             |        |       |       |          |         |       |            |
| SFY20 TOTAL |   | 194 | 9                           | 305   | 314   | 1,456 | 77                          | 2,568  | 2,645 | 1,650 | 86       | 2,873   | 2,959 |            |
| SFY20 AVG   |   | 22  | 1                           | 34    | 35    | 162   | 9                           | 285    | 294   | 183   | 10       | 319     | 329   | 1.79       |

NOTE: ALL NON-CASH AID CODE PAYMENTS ARE ADDED TO COLUMN # 4 & 7.

SOURCES: K:\BUDGET\R&S\Caseload by Aid Code\DWSS Secondary

#### AID CODE: COK

#### STATE FISCAL YEAR 2020

|             | (13)         | (14)           | (15)           | (16)           | (17)           | (18)   | (19)         | (20)           | (21)           | (22)       | (23)       | (24)       | (25)       |
|-------------|--------------|----------------|----------------|----------------|----------------|--------|--------------|----------------|----------------|------------|------------|------------|------------|
|             | GROSS TOTAL  | GROSS TOTAL    | GROSS          | TOTAL          | TOTAL          | (==)   | NET TOTAL    | NET TOTAL      | NET            | AVG        | AVG        | AVG        | AVG        |
|             | GRANTS PAID  | GRANTS PAID    | TOTAL          | CANCELLATIONS  | CANCELLATIONS  |        | GRANTS PAID  | GRANTS PAID    | TOTAL          | GRANT      | GRANT      | GRANT      | GRANT      |
|             | WITH PUBLIC  | WITHOUT PUBLIC | GRANTS         | WITH           | WITHOUT        | TOTAL  | WITH PUBLIC  | WITHOUT PUBLIC | GRANTS         | PER RECIP  | PER RECIP  | PER        | PER        |
| MONTH       | HOUSING      | HOUSING        | PAID           | PUBLIC HOUSING | PUBLIC HOUSING | _      | HOUSING      | HOUSING        | PAID           | WITH PH    | W/O PH     | RECIP      | FAMILY     |
| Jul 19      | \$15,742.00  | \$124,938.00   | \$140,680.00   | \$0.00         | \$0.00         | \$0.00 | \$15,742.00  | \$124,938.00   | \$140,680.00   | \$437.28   | \$424.96   | \$426.30   | \$777.24   |
| Aug         | \$15,957.00  | \$124,799.00   | \$140,756.00   | \$0.00         | \$0.00         | \$0.00 | \$15,957.00  | \$124,799.00   | \$140,756.00   | \$431.27   | \$418.79   | \$420.17   | \$769.16   |
| Sep         | \$16,277.00  | \$122,492.00   | \$138,769.00   | \$0.00         | \$0.00         | \$0.00 | \$16,277.00  | \$122,492.00   | \$138,769.00   | \$439.92   | \$434.37   | \$435.01   | \$788.46   |
| Oct         | \$14,103.00  | \$125,120.00   | \$139,223.00   | \$0.00         | \$0.00         | \$0.00 | \$14,103.00  | \$125,120.00   | \$139,223.00   | \$427.36   | \$429.97   | \$429.70   | \$769.19   |
| Nov         | \$14,566.00  | \$125,489.00   | \$140,055.00   | \$0.00         | \$0.00         | \$0.00 | \$14,566.00  | \$125,489.00   | \$140,055.00   | \$441.39   | \$423.95   | \$425.70   | \$761.17   |
| Dec         | \$15,492.00  | \$121,028.00   | \$136,520.00   | \$0.00         | \$0.00         | \$0.00 | \$15,492.00  | \$121,028.00   | \$136,520.00   | \$442.63   | \$427.66   | \$429.31   | \$766.97   |
| Jan 20      | \$15,492.00  | \$125,225.00   | \$140,717.00   | \$0.00         | \$0.00         | \$0.00 | \$15,492.00  | \$125,225.00   | \$140,717.00   | \$442.63   | \$423.06   | \$425.13   | \$752.50   |
| Feb         | \$15,029.00  | \$123,752.00   | \$138,781.00   | \$0.00         | \$0.00         | \$0.00 | \$15,029.00  | \$123,752.00   | \$138,781.00   | \$442.03   | \$423.81   | \$425.71   | \$758.37   |
| Mar         | \$15,015.00  | \$125,930.00   | \$140,945.00   | \$0.00         | \$0.00         | \$0.00 | \$15,015.00  | \$125,930.00   | \$140,945.00   | \$441.62   | \$402.33   | \$406.18   | \$715.46   |
| Apr         |              |                |                |                |                |        |              |                |                |            |            |            |            |
| May         |              |                |                |                |                |        |              |                |                |            |            |            |            |
| Jun         |              |                |                |                |                |        |              |                |                |            |            |            |            |
| SFY20 TOTAL | \$137,673.00 | \$1,118,773.00 | \$1,256,446.00 | \$0.00         | \$0.00         | \$0.00 | \$137,673.00 | \$1,118,773.00 | \$1,256,446.00 | \$3,946.13 | \$3,808.89 | \$3,823.21 | \$6,858.50 |
| SFY20 AVG   | \$15,297.00  | \$124,308.11   | \$139,605.11   | \$0.00         | \$0.00         | \$0.00 | \$15,297.00  | \$124,308.11   | \$139,605.11   | \$438.46   | \$423.21   | \$424.80   | \$762.06   |

NOTE: ALL NON-CASH AID CODE PAYMENTS ARE ADDED TO COLUMN # 4 & 7 & 14.

#### AID CODE: COA

#### STATE FISCAL YEAR 2020

|             | (1) (2) |      | (3)                          |          |       |       | (4)                            |        |        |       | (5)     |        |        |      | (6)                                |                 |       |      | (7)                               |                  |       |      | (8)                |       |       |
|-------------|---------|------|------------------------------|----------|-------|-------|--------------------------------|--------|--------|-------|---------|--------|--------|------|------------------------------------|-----------------|-------|------|-----------------------------------|------------------|-------|------|--------------------|-------|-------|
|             |         | 1    | GROSS G<br>PAID WITH<br>HOUS | I PUBLIC |       |       | GROSS G<br>PAID WI<br>PUBLIC H | THOUT  |        |       | TOTAL O |        |        |      | GRAI<br>CANCELL<br>WITH PU<br>HOUS | ATIONS<br>JBLIC |       |      | GRA<br>CANCELL<br>WITHOUT<br>HOUS | ATIONS<br>PUBLIC |       |      | TOTAL (<br>CANCELL |       |       |
| MONTH       |         | CASE | ADULT                        | CHILD    | RECIP | CASE  | ADULT                          | CHILD  | RECIP  | CASE  | ADULT   | CHILD  | RECIP  | CASE | ADULT                              | CHILD           | RECIP | CASE | ADULT                             | CHILD            | RECIP | CASE | ADULT              | CHILD | RECIP |
| Jul 19      |         | 32   | 0                            | 79       | 79    | 891   | 9                              | 2,293  | 2,302  | 923   | 9       | 2,372  | 2,381  | 0    | 0                                  | 0               | 0     | 0    | 0                                 | 0                | 0     | 0    | 0                  | 0     | 0     |
| Aug         |         | 30   | 0                            | 77       | 77    | 860   | 15                             | 2,231  | 2,246  | 890   | 15      | 2,308  | 2,323  | 0    | 0                                  | 0               | 0     | 0    | 0                                 | 0                | 0     | 0    | 0                  | 0     | 0     |
| Sep         |         | 29   | 1                            | 71       | 72    | 838   | 19                             | 2,174  | 2,193  | 867   | 20      | 2,245  | 2,265  | 0    | 0                                  | 0               | 0     | 0    | 0                                 | 0                | 0     | 0    | 0                  | 0     | 0     |
| Oct         |         | 30   | 1                            | 73       | 74    | 841   | 21                             | 2,188  | 2,209  | 871   | 22      | 2,261  | 2,283  | 0    | 0                                  | 0               | 0     | 0    | 0                                 | 0                | 0     | 0    | 0                  | 0     | 0     |
| Nov         |         | 32   | 3                            | 77       | 80    | 822   | 26                             | 2,121  | 2,147  | 854   | 29      | 2,198  | 2,227  | 0    | 0                                  | 0               | 0     | 0    | 0                                 | 0                | 0     | 0    | 0                  | 0     | 0     |
| Dec         |         | 29   | 4                            | 73       | 77    | 829   | 36                             | 2,134  | 2,170  | 858   | 40      | 2,207  | 2,247  | 0    | 0                                  | 0               | 0     | 0    | 0                                 | 0                | 0     | 0    | 0                  | 0     | 0     |
| Jan 20      |         | 31   | 6                            | 77       | 83    | 839   | 39                             | 2,138  | 2,177  | 870   | 45      | 2,215  | 2,260  | 0    | 0                                  | 0               | 0     | 0    | 0                                 | 0                | 0     | 0    | 0                  | 0     | 0     |
| Feb         |         | 30   | 6                            | 75       | 81    | 805   | 34                             | 2,059  | 2,093  | 835   | 40      | 2,134  | 2,174  | 0    | 0                                  | 0               | 0     | 0    | 0                                 | 0                | 0     | 0    | 0                  | 0     | 0     |
| Mar         |         | 35   | 5                            | 90       | 95    | 784   | 39                             | 2,021  | 2,060  | 819   | 44      | 2,111  | 2,155  | 0    | 0                                  | 0               | 0     | 0    | 0                                 | 0                | 0     | 0    | 0                  | 0     | 0     |
| Apr         |         |      |                              |          |       |       |                                |        |        |       |         |        |        |      |                                    |                 |       |      |                                   |                  |       |      |                    |       |       |
| May         |         |      |                              |          |       |       |                                |        |        |       |         |        |        |      |                                    |                 |       |      |                                   |                  |       |      |                    |       |       |
| Jun         | Ш       |      |                              |          |       |       |                                |        |        |       |         |        |        |      |                                    |                 |       |      |                                   |                  |       |      |                    |       |       |
| SFY20 TOTAL |         | 278  | 26                           | 692      | 718   | 7,509 | 238                            | 19,359 | 19,597 | 7,787 | 264     | 20,051 | 20,315 | 0    | 0                                  | 0               | 0     | 0    | 0                                 | 0                | 0     | 0    | 0                  | 0     | 0     |
| SFY20 AVG   |         | 31   | 3                            | 77       | 80    | 834   | 26                             | 2,151  | 2,177  | 865   | 29      | 2,228  | 2,257  | 0    | 0                                  | 0               | 0     | 0    | 0                                 | 0                | 0     | 0    | 0                  | 0     | 0     |

|             |      | (9)                         |       |       |       | (10)                        |        |        |       | (11)     |         |        | (12)       |
|-------------|------|-----------------------------|-------|-------|-------|-----------------------------|--------|--------|-------|----------|---------|--------|------------|
|             |      | NET GRAN<br>WITH PI<br>HOUS | UBLIC |       |       | NET GRAN<br>WITHOUT<br>HOUS | PUBLIC |        |       | NET GRAN | TS PAID |        | AVG<br>FAM |
| MONTH       | CASE | ADULT                       | CHILD | RECIP | CASE  | ADULT                       | CHILD  | RECIP  | CASE  | ADULT    | CHILD   | RECIP  | SIZE       |
| Jul 19      | 32   | 0                           | 79    | 79    | 891   | 9                           | 2,293  | 2,302  | 923   | 9        | 2,372   | 2,381  | 2.58       |
| Aug         | 30   | 0                           | 77    | 77    | 860   | 15                          | 2,231  | 2,246  | 890   | 15       | 2,308   | 2,323  | 2.61       |
| Sep         | 29   | 1                           | 71    | 72    | 838   | 19                          | 2,174  | 2,193  | 867   | 20       | 2,245   | 2,265  | 2.61       |
| Oct         | 30   | 1                           | 73    | 74    | 841   | 21                          | 2,188  | 2,209  | 871   | 22       | 2,261   | 2,283  | 2.62       |
| Nov         | 32   | 3                           | 77    | 80    | 822   | 26                          | 2,121  | 2,147  | 854   | 29       | 2,198   | 2,227  | 2.61       |
| Dec         | 29   | 4                           | 73    | 77    | 829   | 36                          | 2,134  | 2,170  | 858   | 40       | 2,207   | 2,247  | 2.62       |
| Jan 20      | 31   | 6                           | 77    | 83    | 839   | 39                          | 2,138  | 2,177  | 870   | 45       | 2,215   | 2,260  | 2.60       |
| Feb         | 30   | 6                           | 75    | 81    | 805   | 34                          | 2,059  | 2,093  | 835   | 40       | 2,134   | 2,174  | 2.60       |
| Mar         | 35   | 5                           | 90    | 95    | 784   | 39                          | 2,021  | 2,060  | 819   | 44       | 2,111   | 2,155  | 2.63       |
| Apr         |      |                             |       |       |       |                             |        |        |       |          |         |        |            |
| May         |      |                             |       |       |       |                             |        |        |       |          |         |        |            |
| Jun         |      |                             |       |       |       |                             |        |        |       |          |         |        |            |
| SFY20 TOTAL | 278  | 26                          | 692   | 718   | 7,509 | 238                         | 19,359 | 19,597 | 7,787 | 264      | 20,051  | 20,315 |            |
| SFY20 AVG   | 31   | 3                           | 77    | 80    | 834   | 26                          | 2,151  | 2,177  | 865   | 29       | 2,228   | 2,257  | 2.61       |

 $\underline{\text{NOTE:}} \hspace{1.5cm} \textbf{ALL NON-CASH AID CODE PAYMENTS ARE ADDED TO COLUMN \# 4 \& 7.} \\$ 

SOURCES: K:\BUDGET\R&S\Caseload by Aid Code\DWSS Secondary

#### AID CODE: COA

#### STATE FISCAL YEAR 2020

|             |             | ,              |                |                | ,              |               |             |                |                |           |            |            | 1          |
|-------------|-------------|----------------|----------------|----------------|----------------|---------------|-------------|----------------|----------------|-----------|------------|------------|------------|
|             | (13)        | (14)           | (15)           | (16)           | (17)           | (18)          | (19)        | (20)           | (21)           | (22)      | (23)       | (24)       | (25)       |
|             | GROSS TOTAL | GROSS TOTAL    | GROSS          | TOTAL          | TOTAL          |               | NET TOTAL   | NET TOTAL      | NET            | AVG       | AVG        | AVG        | AVG        |
|             | GRANTS PAID | GRANTS PAID    | TOTAL          | CANCELLATIONS  | CANCELLATIONS  |               | GRANTS PAID | GRANTS PAID    | TOTAL          | GRANT     | GRANT      | GRANT      | GRANT      |
|             | WITH PUBLIC | WITHOUT PUBLIC | GRANTS         | WITH           | WITHOUT        | TOTAL         | WITH PUBLIC | WITHOUT PUBLIC | GRANTS         | PER RECIP | PER RECIP  | PER        | PER        |
| MONTH       | HOUSING     | HOUSING        | PAID           | PUBLIC HOUSING | PUBLIC HOUSING | CANCELLATIONS | HOUSING     | HOUSING        | PAID           | WITH PH   | W/O PH     | RECIP      | FAMILY     |
| Jul 19      | \$8,540.00  | \$292,514.00   | \$301,054.00   | \$0.00         | \$0.00         | \$0.00        | \$8,540.00  | \$292,514.00   | \$301,054.00   | \$108.10  | \$127.07   | \$126.44   | \$326.17   |
| Aug         | \$8,221.00  | \$283,102.00   | \$291,323.00   | \$0.00         | \$0.00         | \$0.00        | \$8,221.00  | \$283,102.00   | \$291,323.00   | \$106.77  | \$126.05   | \$125.41   | \$327.33   |
| Sep         | \$7,712.00  | \$280,883.00   | \$288,595.00   | \$0.00         | \$0.00         | \$0.00        | \$7,712.00  | \$280,883.00   | \$288,595.00   | \$107.11  | \$128.08   | \$127.42   | \$332.87   |
| Oct         | \$8,032.00  | \$275,685.00   | \$283,717.00   | \$0.00         | \$0.00         | \$0.00        | \$8,032.00  | \$275,685.00   | \$283,717.00   | \$108.54  | \$124.80   | \$124.27   | \$325.74   |
| Nov         | \$8,688.00  | \$272,063.00   | \$280,751.00   | \$0.00         | \$0.00         | \$0.00        | \$8,688.00  | \$272,063.00   | \$280,751.00   | \$108.60  | \$126.72   | \$126.07   | \$328.75   |
| Dec         | \$8,238.00  | \$274,220.00   | \$282,458.00   | \$0.00         | \$0.00         | \$0.00        | \$8,238.00  | \$274,220.00   | \$282,458.00   | \$106.99  | \$126.37   | \$125.70   | \$329.21   |
| Jan 20      | \$8,614.00  | \$273,205.00   | \$281,819.00   | \$0.00         | \$0.00         | \$0.00        | \$8,614.00  | \$273,205.00   | \$281,819.00   | \$103.78  | \$125.50   | \$124.70   | \$323.93   |
| Feb         | \$8,614.00  | \$266,759.00   | \$275,373.00   | \$0.00         | \$0.00         | \$0.00        | \$8,614.00  | \$266,759.00   | \$275,373.00   | \$106.35  | \$127.45   | \$126.67   | \$329.79   |
| Mar         | \$9,711.00  | \$258,511.00   | \$268,222.00   | \$0.00         | \$0.00         | \$0.00        | \$9,711.00  | \$258,511.00   | \$268,222.00   | \$102.22  | \$125.49   | \$124.46   | \$327.50   |
| Apr         |             |                |                |                |                |               |             |                |                |           |            |            | I          |
| May         |             |                |                |                |                |               |             |                |                |           |            |            | 1          |
| Jun         |             |                |                |                |                |               |             |                |                |           |            |            |            |
| SFY20 TOTAL | \$76,370.00 | \$2,476,942.00 | \$2,553,312.00 | \$0.00         | \$0.00         | \$0.00        | \$76,370.00 | \$2,476,942.00 | \$2,553,312.00 | \$958.46  | \$1,137.53 | \$1,131.14 | \$2,951.27 |
| SFY20 AVG   | \$8,485.56  | \$275,215.78   | \$283,701.33   | \$0.00         | \$0.00         | \$0.00        | \$8,485.56  | \$275,215.78   | \$283,701.33   | \$106.50  | \$126.39   | \$125.68   | \$327.92   |

NOTE: ALL NON-CASH AID CODE PAYMENTS ARE ADDED TO COLUMN # 4 & 7 & 14.

#### AID CODE: COS

#### STATE FISCAL YEAR 2020

|             | (1) (2) |       | (3)                          |          |       |       | (4)                            |       |        |       | (5)          |        |        |      | (6)                              |                 |       |      | (7)                               |                  |       |      | (8)     |       |       |
|-------------|---------|-------|------------------------------|----------|-------|-------|--------------------------------|-------|--------|-------|--------------|--------|--------|------|----------------------------------|-----------------|-------|------|-----------------------------------|------------------|-------|------|---------|-------|-------|
|             |         | 1     | GROSS G<br>PAID WITH<br>HOUS | I PUBLIC |       |       | GROSS G<br>PAID WI<br>PUBLIC H | THOUT |        |       | TOTAL GRANTS |        |        |      | GRA<br>CANCELL<br>WITH P<br>HOUS | ATIONS<br>UBLIC |       |      | GRA<br>CANCELL<br>WITHOUT<br>HOUS | ATIONS<br>PUBLIC |       |      | TOTAL C |       |       |
| MONTH       |         | CASE  | ADULT                        | CHILD    | RECIP | CASE  | ADULT                          | CHILD | RECIP  | CASE  | ADULT        | CHILD  | RECIP  | CASE | ADULT                            | CHILD           | RECIP | CASE | ADULT                             | CHILD            | RECIP | CASE | ADULT   | CHILD | RECIP |
| Jul 19      |         | 268   | 6                            | 511      | 517   | 674   | 4                              | 1,133 | 1,137  | 942   | 10           | 1,644  | 1,654  | 0    | 0                                | 0               | 0     | 0    | 0                                 | 0                | 0     | 0    | 0       | 0     | 0     |
| Aug         |         | 266   | 6                            | 507      | 513   | 644   | 7                              | 1,098 | 1,105  | 910   | 13           | 1,605  | 1,618  | 0    | 0                                | 0               | 0     | 0    | 0                                 | 0                | 0     | 0    | 0       | 0     | 0     |
| Sep         |         | 255   | 3                            | 485      | 488   | 665   | 6                              | 1,148 | 1,154  | 920   | 9            | 1,633  | 1,642  | 0    | 0                                | 0               | 0     | 0    | 0                                 | 0                | 0     | 0    | 0       | 0     | 0     |
| Oct         |         | 257   | 6                            | 489      | 495   | 678   | 11                             | 1,165 | 1,176  | 935   | 17           | 1,654  | 1,671  | 0    | 0                                | 0               | 0     | 0    | 0                                 | 0                | 0     | 0    | 0       | 0     | 0     |
| Nov         |         | 253   | 11                           | 474      | 485   | 645   | 11                             | 1,117 | 1,128  | 898   | 22           | 1,591  | 1,613  | 0    | 0                                | 0               | 0     | 0    | 0                                 | 0                | 0     | 0    | 0       | 0     | 0     |
| Dec         |         | 252   | 13                           | 481      | 494   | 652   | 14                             | 1,110 | 1,124  | 904   | 27           | 1,591  | 1,618  | 0    | 0                                | 0               | 0     | 0    | 0                                 | 0                | 0     | 0    | 0       | 0     | 0     |
| Jan 20      |         | 259   | 17                           | 484      | 501   | 632   | 14                             | 1,095 | 1,109  | 891   | 31           | 1,579  | 1,610  | 0    | 0                                | 0               | 0     | 0    | 0                                 | 0                | 0     | 0    | 0       | 0     | 0     |
| Feb         |         | 263   | 15                           | 496      | 511   | 620   | 16                             | 1,060 | 1,076  | 883   | 31           | 1,556  | 1,587  | 0    | 0                                | 0               | 0     | 0    | 0                                 | 0                | 0     | 0    | 0       | 0     | 0     |
| Mar         |         | 256   | 15                           | 475      | 490   | 612   | 14                             | 1,056 | 1,070  | 868   | 29           | 1,531  | 1,560  | 0    | 0                                | 0               | 0     | 0    | 0                                 | 0                | 0     | 0    | 0       | 0     | 0     |
| Apr         |         |       |                              |          |       |       |                                |       |        |       |              |        |        |      |                                  |                 |       |      |                                   |                  |       |      |         |       |       |
| May         |         |       |                              |          |       |       |                                |       |        |       |              |        |        |      |                                  |                 |       |      |                                   |                  |       |      |         |       |       |
| Jun         |         |       |                              |          |       |       |                                |       |        |       |              |        |        |      |                                  |                 |       |      |                                   |                  |       |      |         |       |       |
| SFY20 TOTAL |         | 2,329 | 92                           | 4,402    | 4,494 | 5,822 | 97                             | 9,982 | 10,079 | 8,151 | 189          | 14,384 | 14,573 | 0    | 0                                | 0               | 0     | 0    | 0                                 | 0                | 0     | 0    | 0       | 0     | 0     |
| SFY20 AVG   |         | 259   | 10                           | 489      | 499   | 647   | 11                             | 1,109 | 1,120  | 906   | 21           | 1,598  | 1,619  | 0    | 0                                | 0               | 0     | 0    | 0                                 | 0                | 0     | 0    | 0       | 0     | 0     |

|             |       | (9)                         |       |       |       | (10)                        |        |        |       | (11)     |          |        | (12)       |
|-------------|-------|-----------------------------|-------|-------|-------|-----------------------------|--------|--------|-------|----------|----------|--------|------------|
|             |       | NET GRAN<br>WITH PI<br>HOUS | UBLIC |       |       | NET GRAN<br>WITHOUT<br>HOUS | PUBLIC |        |       | NET GRAN | ITS PAID |        | AVG<br>FAM |
| MONTH       | CASE  | ADULT                       | CHILD | RECIP | CASE  | ADULT                       | CHILD  | RECIP  | CASE  | ADULT    | CHILD    | RECIP  | SIZE       |
| Jul 19      | 268   | 6                           | 511   | 517   | 674   | 4                           | 1,133  | 1,137  | 942   | 10       | 1,644    | 1,654  | 1.76       |
| Aug         | 266   | 6                           | 507   | 513   | 644   | 7                           | 1,098  | 1,105  | 910   | 13       | 1,605    | 1,618  | 1.78       |
| Sep         | 255   | 3                           | 485   | 488   | 665   | 6                           | 1,148  | 1,154  | 920   | 9        | 1,633    | 1,642  | 1.78       |
| Oct         | 257   | 6                           | 489   | 495   | 678   | 11                          | 1,165  | 1,176  | 935   | 17       | 1,654    | 1,671  | 1.79       |
| Nov         | 253   | 11                          | 474   | 485   | 645   | 11                          | 1,117  | 1,128  | 898   | 22       | 1,591    | 1,613  | 1.80       |
| Dec         | 252   | 13                          | 481   | 494   | 652   | 14                          | 1,110  | 1,124  | 904   | 27       | 1,591    | 1,618  | 1.79       |
| Jan 20      | 259   | 17                          | 484   | 501   | 632   | 14                          | 1,095  | 1,109  | 891   | 31       | 1,579    | 1,610  | 1.81       |
| Feb         | 263   | 15                          | 496   | 511   | 620   | 16                          | 1,060  | 1,076  | 883   | 31       | 1,556    | 1,587  | 1.80       |
| Mar         | 256   | 15                          | 475   | 490   | 612   | 14                          | 1,056  | 1,070  | 868   | 29       | 1,531    | 1,560  | 1.80       |
| Apr         |       |                             |       |       |       |                             |        |        |       |          |          |        |            |
| May         |       |                             |       |       |       |                             |        |        |       |          |          |        |            |
| Jun         |       |                             |       |       |       |                             |        |        |       |          |          |        |            |
| SFY20 TOTAL | 2,329 | 92                          | 4,402 | 4,494 | 5,822 | 97                          | 9,982  | 10,079 | 8,151 | 189      | 14,384   | 14,573 |            |
| SFY20 AVG   | 259   | 10                          | 489   | 499   | 647   | 11                          | 1,109  | 1,120  | 906   | 21       | 1,598    | 1,619  | 1.79       |

SOURCES: AFR18A FOR CASES, RECIPIENTS & EXPENDITURES. AFR10A FOR CANCELLATIONS.

K:\BUDGET\R&S\Caseload by Aid Code\DWSS Secondary

#### AID CODE: COS

#### STATE FISCAL YEAR 2020

| 1           |              |                |                |                |                |               |              |                |                |            |            |            |            |
|-------------|--------------|----------------|----------------|----------------|----------------|---------------|--------------|----------------|----------------|------------|------------|------------|------------|
|             | (13)         | (14)           | (15)           | (16)           | (17)           | (18)          | (19)         | (20)           | (21)           | (22)       | (23)       | (24)       | (25)       |
|             | GROSS TOTAL  | GROSS TOTAL    | GROSS          | TOTAL          | TOTAL          |               | NET TOTAL    | NET TOTAL      | NET            | AVG        | AVG        | AVG        | AVG        |
|             | GRANTS PAID  | GRANTS PAID    | TOTAL          | CANCELLATIONS  | CANCELLATIONS  |               | GRANTS PAID  | GRANTS PAID    | TOTAL          | GRANT      | GRANT      | GRANT      | GRANT      |
|             | WITH PUBLIC  | WITHOUT PUBLIC | GRANTS         | WITH           | WITHOUT        | TOTAL         | WITH PUBLIC  | WITHOUT PUBLIC | GRANTS         | PER RECIP  | PER RECIP  | PER        | PER        |
| MONTH       | HOUSING      | HOUSING        | PAID           | PUBLIC HOUSING | PUBLIC HOUSING | CANCELLATIONS | HOUSING      | HOUSING        | PAID           | WITH PH    | W/O PH     | RECIP      | FAMILY     |
| Jul 19      | \$82,200.00  | \$193,387.00   | \$275,587.00   | \$0.00         | \$0.00         | \$0.00        | \$82,200.00  | \$193,387.00   | \$275,587.00   | \$158.99   | \$170.09   | \$166.62   | \$292.56   |
| Aug         | \$80,816.00  | \$188,750.00   | \$269,566.00   | \$0.00         | \$0.00         | \$0.00        | \$80,816.00  | \$188,750.00   | \$269,566.00   | \$157.54   | \$170.81   | \$166.60   | \$296.23   |
| Sep         | \$78,002.00  | \$192,898.00   | \$270,900.00   | \$0.00         | \$0.00         | \$0.00        | \$78,002.00  | \$192,898.00   | \$270,900.00   | \$159.84   | \$167.16   | \$164.98   | \$294.46   |
| Oct         | \$78,481.00  | \$196,504.00   | \$274,985.00   | \$0.00         | \$0.00         | \$0.00        | \$78,481.00  | \$196,504.00   | \$274,985.00   | \$158.55   | \$167.10   | \$164.56   | \$294.10   |
| Nov         | \$77,868.00  | \$190,006.00   | \$267,874.00   | \$0.00         | \$0.00         | \$0.00        | \$77,868.00  | \$190,006.00   | \$267,874.00   | \$160.55   | \$168.45   | \$166.07   | \$298.30   |
| Dec         | \$78,395.00  | \$190,191.00   | \$268,586.00   | \$0.00         | \$0.00         | \$0.00        | \$78,395.00  | \$190,191.00   | \$268,586.00   | \$158.69   | \$169.21   | \$166.00   | \$297.11   |
| Jan 20      | \$80,153.00  | \$184,686.00   | \$264,839.00   | \$0.00         | \$0.00         | \$0.00        | \$80,153.00  | \$184,686.00   | \$264,839.00   | \$159.99   | \$166.53   | \$164.50   | \$297.24   |
| Feb         | \$80,655.00  | \$181,781.00   | \$262,436.00   | \$0.00         | \$0.00         | \$0.00        | \$80,655.00  | \$181,781.00   | \$262,436.00   | \$157.84   | \$168.94   | \$165.37   | \$297.21   |
| Mar         | \$78,968.00  | \$179,945.00   | \$258,913.00   | \$0.00         | \$0.00         | \$0.00        | \$78,968.00  | \$179,945.00   | \$258,913.00   | \$161.16   | \$168.17   | \$165.97   | \$298.29   |
| Apr         |              |                |                |                |                |               |              |                |                |            |            |            |            |
| May         |              |                |                |                |                |               |              |                |                |            |            |            |            |
| Jun         |              |                |                |                |                |               |              |                |                |            |            |            |            |
| SFY20 TOTAL | \$715,538.00 | \$1,698,148.00 | \$2,413,686.00 | \$0.00         | \$0.00         | \$0.00        | \$715,538.00 | \$1,698,148.00 | \$2,413,686.00 | \$1,433.15 | \$1,516.45 | \$1,490.67 | \$2,665.48 |
| SFY20 AVG   | \$79,504.22  | \$188,683.11   | \$268,187.33   | \$0.00         | \$0.00         | \$0.00        | \$79,504.22  | \$188,683.11   | \$268,187.33   | \$159.24   | \$168.49   | \$165.63   | \$296.16   |

NOTE: ALL NON-CASH AID CODE PAYMENTS ARE ADDED TO COLUMN # 4 & 7 & 14.

#### TANF CASH TEMPORARY CASELOAD HISTORY

#### HAND KEY FROM PERSONS COUNT

#### AID CODE: TP

#### STATE FISCAL YEAR 2020

| (           | 1) (2) |      | (3)                          |          |       |      | (4)                            |       |       |      | (5)            |       |       |      | (6)                               |                 |       |      | (7)                               |                  |       |      | (8)     |       |       |
|-------------|--------|------|------------------------------|----------|-------|------|--------------------------------|-------|-------|------|----------------|-------|-------|------|-----------------------------------|-----------------|-------|------|-----------------------------------|------------------|-------|------|---------|-------|-------|
|             |        |      | GROSS G<br>PAID WITH<br>HOUS | I PUBLIC |       |      | GROSS G<br>PAID WI<br>PUBLIC H | THOUT |       |      | TOTAL<br>GRANT |       |       |      | GRA<br>CANCELL<br>WITH PI<br>HOUS | ATIONS<br>UBLIC |       |      | GRA<br>CANCELL<br>WITHOUT<br>HOUS | ATIONS<br>PUBLIC |       |      | TOTAL ( |       |       |
| MONTH       |        | CASE | ADULT                        | CHILD    | RECIP | CASE | ADULT                          | CHILD | RECIP | CASE | ADULT          | CHILD | RECIP | CASE | ADULT                             | CHILD           | RECIP | CASE | ADULT                             | CHILD            | RECIP | CASE | ADULT   | CHILD | RECIP |
| Jul 19      |        | 0    | 0                            | 0        | 0     | 0    | 0                              | 0     | 0     | 0    | 0              | 0     | 0     | 0    | 0                                 | 0               | 0     | 0    | 0                                 | 0                | 0     | 0    | 0       | 0     | 0     |
| Aug         |        | 0    | 0                            | 0        | 0     | 0    | 0                              | 0     | 0     | 0    | 0              | 0     | 0     | 0    | 0                                 | 0               | 0     | 0    | 0                                 | 0                | 0     | 0    | 0       | 0     | 0     |
| Sep         |        | 0    | 0                            | 0        | 0     | 0    | 0                              | 0     | 0     | 0    | 0              | 0     | 0     | 0    | 0                                 | 0               | 0     | 0    | 0                                 | 0                | 0     | 0    | 0       | 0     | 0     |
| Oct         |        | 0    | 0                            | 0        | 0     | 0    | 0                              | 0     | 0     | 0    | 0              | 0     | 0     | 0    | 0                                 | 0               | 0     | 0    | 0                                 | 0                | 0     | 0    | 0       | 0     | 0     |
| Nov         |        | 0    | 0                            | 0        | 0     | 0    | 0                              | 0     | 0     | 0    | 0              | 0     | 0     | 0    | 0                                 | 0               | 0     | 0    | 0                                 | 0                | 0     | 0    | 0       | 0     | 0     |
| Dec         |        | 0    | 0                            | 0        | 0     | 0    | 0                              | 0     | 0     | 0    | 0              | 0     | 0     | 0    | 0                                 | 0               | 0     | 0    | 0                                 | 0                | 0     | 0    | 0       | 0     | 0     |
| Jan 20      |        | 0    | 0                            | 0        | 0     | 0    | 0                              | 0     | 0     | 0    | 0              | 0     | 0     | 0    | 0                                 | 0               | 0     | 0    | 0                                 | 0                | 0     | 0    | 0       | 0     | 0     |
| Feb         |        | 0    | 0                            | 0        | 0     | 0    | 0                              | 0     | 0     | 0    | 0              | 0     | 0     | 0    | 0                                 | 0               | 0     | 0    | 0                                 | 0                | 0     | 0    | 0       | 0     | 0     |
| Mar         |        | 0    | 0                            | 0        | 0     | 0    | 0                              | 0     | 0     | 0    | 0              | 0     | 0     | 0    | 0                                 | 0               | 0     | 0    | 0                                 | 0                | 0     | 0    | 0       | 0     | 0     |
| Apr         |        |      |                              |          |       |      |                                |       |       |      |                |       |       |      |                                   |                 |       |      |                                   |                  |       |      |         |       |       |
| May         |        |      |                              |          |       |      |                                |       |       |      |                |       |       |      |                                   |                 |       |      |                                   |                  |       |      |         |       |       |
| Jun         |        |      |                              |          |       |      |                                |       |       |      |                |       |       |      |                                   |                 |       |      |                                   |                  |       |      |         |       |       |
| SFY20 TOTAL |        | 0    | 0                            | 0        | 0     | 0    | 0                              | 0     | 0     | 0    | 0              | 0     | 0     | 0    | 0                                 | 0               | 0     | 0    | 0                                 | 0                | 0     | 0    | 0       | 0     | 0     |
| SFY20 AVG   |        | 0    | 0                            | 0        | 0     | 0    | 0                              | 0     | 0     | 0    | 0              | 0     | 0     | 0    | 0                                 | 0               | 0     | 0    | 0                                 | 0                | 0     | 0    | 0       | 0     | 0     |

|             |      | (9)                        |       |       |      | (10)                        |        |       |      | (11)     |         |       | (12)       |
|-------------|------|----------------------------|-------|-------|------|-----------------------------|--------|-------|------|----------|---------|-------|------------|
|             |      | NET GRAI<br>WITH F<br>HOUS | UBLIC |       |      | NET GRAN<br>WITHOUT<br>HOUS | PUBLIC |       |      | NET GRAN | TS PAID |       | AVG<br>FAM |
| MONTH       | CASI | E ADULT                    | CHILD | RECIP | CASE | ADULT                       | CHILD  | RECIP | CASE | ADULT    | CHILD   | RECIP | SIZE       |
| Jul 19      |      | 0 0                        | 0     | 0     | 0    | 0                           | 0      | 0     | 0    | 0        | 0       | 0     | 0.00       |
| Aug         |      | 0 0                        | 0     | 0     | 0    | 0                           | 0      | 0     | 0    | 0        | 0       | 0     | 0.00       |
| Sep         |      | 0 0                        | 0     | 0     | 0    | 0                           | 0      | 0     | 0    | 0        | 0       | 0     | 0.00       |
| Oct         |      | 0 0                        | 0     | 0     | 0    | 0                           | 0      | 0     | 0    | 0        | 0       | 0     | 0.00       |
| Nov         |      | 0 0                        | 0     | 0     | 0    | 0                           | 0      | 0     | 0    | 0        | 0       | 0     | 0.00       |
| Dec         |      | 0                          | 0     | 0     | 0    | 0                           | 0      | 0     | 0    | 0        | 0       | 0     | 0.00       |
| Jan 20      |      | 0                          | 0     | 0     | 0    | 0                           | 0      | 0     | 0    | 0        | 0       | 0     | 0.00       |
| Feb         |      | 0                          | 0     | 0     | 0    | 0                           | 0      | 0     | 0    | 0        | 0       | 0     | 0.00       |
| Mar         |      | 0                          | 0     | 0     | 0    | 0                           | 0      | 0     | 0    | 0        | 0       | 0     | 0.00       |
| Apr         |      |                            |       |       |      |                             |        |       |      |          |         |       |            |
| May         |      |                            |       |       |      |                             |        |       |      |          |         |       |            |
| Jun         |      |                            |       |       |      |                             |        |       |      |          |         |       |            |
| SFY20 TOTAL |      | 0                          | 0     | 0     | 0    | 0                           | 0      | 0     | 0    | 0        | 0       | 0     |            |
| SFY20 AVG   |      | 0                          | 0     | 0     | 0    | 0                           | 0      | 0     | 0    | 0        | 0       | 0     | 0.00       |

SOURCES: AFR18A FOR CASES, RECIPIENTS & EXPENDITURES. AFR10A FOR CANCELLATIONS.

K:\BUDGET\R&S\Caseload by Aid Code\DWSS Secondary

\*NOTE: TP DISCONTINUED AS ORIGINALLY IMPLEMENTED. VALID AID CODE BUT ONLY TO BE USED AS A RESULT OF UNFORESEEN CIRCUMSTANCES (I.E., NATURAL DISASTERS).

#### TANF CASH TEMPORARY CASELOAD HISTORY

#### AID CODE: TP

#### STATE FISCAL YEAR 2020

|             | (13)        | (14)           | (15)   | (16)           | (17)           | (18)          | (19)        | (20)           | (21)   | (22)      | (23)      | (24)   | (25)   |
|-------------|-------------|----------------|--------|----------------|----------------|---------------|-------------|----------------|--------|-----------|-----------|--------|--------|
|             | GROSS TOTAL | GROSS TOTAL    | GROSS  | TOTAL          | TOTAL          |               | NET TOTAL   | NET TOTAL      | NET    | AVG       | AVG       | AVG    | AVG    |
|             | GRANTS PAID | GRANTS PAID    | TOTAL  | CANCELLATIONS  | CANCELLATIONS  |               | GRANTS PAID | GRANTS PAID    | TOTAL  | GRANT     | GRANT     | GRANT  | GRANT  |
|             | WITH PUBLIC | WITHOUT PUBLIC | GRANTS | WITH           | WITHOUT        | TOTAL         | WITH PUBLIC | WITHOUT PUBLIC | GRANTS | PER RECIP | PER RECIP | PER    | PER    |
| MONTH       | HOUSING     | HOUSING        | PAID   | PUBLIC HOUSING | PUBLIC HOUSING | CANCELLATIONS | HOUSING     | HOUSING        | PAID   | WITH PH   | W/O PH    | RECIP  | FAMILY |
| Jul 19      | \$0.00      | \$0.00         | \$0.00 | \$0.00         | \$0.00         | \$0.00        | \$0.00      | \$0.00         | \$0.00 | \$0.00    | \$0.00    | \$0.00 | \$0.00 |
| Aug         | \$0.00      | \$0.00         | \$0.00 | \$0.00         | \$0.00         | \$0.00        | \$0.00      | \$0.00         | \$0.00 | \$0.00    | \$0.00    | \$0.00 | \$0.00 |
| Sep         | \$0.00      | \$0.00         | \$0.00 | \$0.00         | \$0.00         | \$0.00        | \$0.00      | \$0.00         | \$0.00 | \$0.00    | \$0.00    | \$0.00 | \$0.00 |
| Oct         | \$0.00      | \$0.00         | \$0.00 | \$0.00         | \$0.00         | \$0.00        | \$0.00      | \$0.00         | \$0.00 | \$0.00    | \$0.00    | \$0.00 | \$0.00 |
| Nov         | \$0.00      | \$0.00         | \$0.00 | \$0.00         | \$0.00         | \$0.00        | \$0.00      | \$0.00         | \$0.00 | \$0.00    | \$0.00    | \$0.00 | \$0.00 |
| Dec         | \$0.00      | \$0.00         | \$0.00 | \$0.00         | \$0.00         | \$0.00        | \$0.00      | \$0.00         | \$0.00 | \$0.00    | \$0.00    | \$0.00 | \$0.00 |
| Jan 20      | \$0.00      | \$0.00         | \$0.00 | \$0.00         | \$0.00         | \$0.00        | \$0.00      | \$0.00         | \$0.00 | \$0.00    | \$0.00    | \$0.00 | \$0.00 |
| Feb         | \$0.00      | \$0.00         | \$0.00 | \$0.00         | \$0.00         | \$0.00        | \$0.00      | \$0.00         | \$0.00 | \$0.00    | \$0.00    | \$0.00 | \$0.00 |
| Mar         | \$0.00      | \$0.00         | \$0.00 | \$0.00         | \$0.00         | \$0.00        | \$0.00      | \$0.00         | \$0.00 | \$0.00    | \$0.00    | \$0.00 | \$0.00 |
| Apr         |             |                |        |                |                |               |             |                |        |           |           |        |        |
| May         |             |                |        |                |                |               |             |                |        |           |           |        |        |
| Jun         |             |                |        |                |                |               |             |                |        |           |           |        |        |
| SFY20 TOTAL | \$0.00      | \$0.00         | \$0.00 | \$0.00         | \$0.00         | \$0.00        | \$0.00      | \$0.00         | \$0.00 | \$0.00    | \$0.00    | \$0.00 | \$0.00 |
| SFY20 AVG   | \$0.00      | \$0.00         | \$0.00 | \$0.00         | \$0.00         | \$0.00        | \$0.00      | \$0.00         | \$0.00 | \$0.00    | \$0.00    | \$0.00 | \$0.00 |

NOTE: ALL NON-CASH AID CODE PAYMENTS ARE ADDED TO COLUMN # 4 & 7 & 14.

#### HAND KEY FROM PERSONS COUNT

#### AID CODE: TL

#### STATE FISCAL YEAR 2020

|             | (1) (2) |      | (3)                          |        |       |             | (4)                            |       |       |      | (5)            |       |       |      | (6)                                |                 |       |      | (7)                               |                  |       |      | (8)                |       |       |
|-------------|---------|------|------------------------------|--------|-------|-------------|--------------------------------|-------|-------|------|----------------|-------|-------|------|------------------------------------|-----------------|-------|------|-----------------------------------|------------------|-------|------|--------------------|-------|-------|
|             |         |      | GROSS G<br>PAID WITH<br>HOUS | PUBLIC |       |             | GROSS G<br>PAID WI<br>PUBLIC H | THOUT |       |      | TOTAL<br>GRANT |       |       |      | GRAI<br>CANCELL<br>WITH PU<br>HOUS | ATIONS<br>JBLIC |       |      | GRA<br>CANCELL<br>WITHOUT<br>HOUS | ATIONS<br>PUBLIC |       |      | TOTAL (<br>CANCELL |       |       |
| MONTH       |         | CASE | ADULT                        | CHILD  | RECIP | CASE        | ADULT                          | CHILD | RECIP | CASE | ADULT          | CHILD | RECIP | CASE | ADULT                              | CHILD           | RECIP | CASE | ADULT                             | CHILD            | RECIP | CASE | ADULT              | CHILD | RECIP |
| Jul 19      |         | 0    | 0                            | 0      | 0     | 0           | 0                              | 0     | 0     | 0    | 0              | 0     | 0     | 0    | 0                                  | 0               | 0     | 0    | 0                                 | 0                | 0     | 0    | 0                  | 0     | 0     |
| Aug         |         | 0    | 0                            | 0      | 0     | 0 0 0 0 0 0 |                                |       |       |      | 0              | 0     | 0     | 0    | 0                                  | 0               | 0     | 0    | 0                                 | 0                | 0     | 0    | 0                  | 0     | 0     |
| Sep         |         | 0    | 0                            | 0      | 0     | 0           | 0                              | 0     | 0     | 0    | 0              | 0     | 0     | 0    | 0                                  | 0               | 0     | 0    | 0                                 | 0                | 0     | 0    | 0                  | 0     | 0     |
| Oct         |         | 0    | 0                            | 0      | 0     | 0           | 0                              | 0     | 0     | 0    | 0              | 0     | 0     | 0    | 0                                  | 0               | 0     | 0    | 0                                 | 0                | 0     | 0    | 0                  | 0     | 0     |
| Nov         |         | 0    | 0                            | 0      | 0     | 0           | 0                              | 0     | 0     | 0    | 0              | 0     | 0     | 0    | 0                                  | 0               | 0     | 0    | 0                                 | 0                | 0     | 0    | 0                  | 0     | 0     |
| Dec         |         | 0    | 0                            | 0      | 0     | 0           | 0                              | 0     | 0     | 0    | 0              | 0     | 0     | 0    | 0                                  | 0               | 0     | 0    | 0                                 | 0                | 0     | 0    | 0                  | 0     | 0     |
| Jan 20      |         | 0    | 0                            | 0      | 0     | 0           | 0                              | 0     | 0     | 0    | 0              | 0     | 0     | 0    | 0                                  | 0               | 0     | 0    | 0                                 | 0                | 0     | 0    | 0                  | 0     | 0     |
| Feb         |         | 0    | 0                            | 0      | 0     | 0           | 0                              | 0     | 0     | 0    | 0              | 0     | 0     | 0    | 0                                  | 0               | 0     | 0    | 0                                 | 0                | 0     | 0    | 0                  | 0     | 0     |
| Mar         |         | 0    | 0                            | 0      | 0     | 0           | 0                              | 0     | 0     | 0    | 0              | 0     | 0     | 0    | 0                                  | 0               | 0     | 0    | 0                                 | 0                | 0     | 0    | 0                  | 0     | 0     |
| Apr         |         |      |                              |        |       |             |                                |       |       |      |                |       |       |      |                                    |                 |       |      |                                   |                  |       |      |                    |       |       |
| May         |         |      |                              |        |       |             |                                |       |       |      |                |       |       |      |                                    |                 |       |      |                                   |                  |       |      |                    |       |       |
| Jun         |         |      |                              |        |       |             |                                |       |       |      |                |       |       |      |                                    |                 |       |      |                                   |                  |       |      |                    |       |       |
| SFY20 TOTAL |         | 0    | 0                            | 0      | 0     | 0           | 0                              | 0     | 0     | 0    | 0              | 0     | 0     | 0    | 0                                  | 0               | 0     | 0    | 0                                 | 0                | 0     | 0    | 0                  | 0     | 0     |
| SFY20 AVG   |         | 0    | 0                            | 0      | 0     | 0           | 0                              | 0     | 0     | 0    | 0              | 0     | 0     | 0    | 0                                  | 0               | 0     | 0    | 0                                 | 0                | 0     | 0    | 0                  | 0     | 0     |

|             |      | (9)                         |       |       |      | (10)                        |        |       |      | (11)     |         |       | (12)       |
|-------------|------|-----------------------------|-------|-------|------|-----------------------------|--------|-------|------|----------|---------|-------|------------|
|             |      | NET GRAN<br>WITH PI<br>HOUS | UBLIC |       |      | NET GRAN<br>WITHOUT<br>HOUS | PUBLIC |       |      | NET GRAN | TS PAID |       | AVG<br>FAM |
| MONTH       | CASE | ADULT                       | CHILD | RECIP | CASE | ADULT                       | CHILD  | RECIP | CASE | ADULT    | CHILD   | RECIP | SIZE       |
| Jul 19      | 0    | 0                           | 0     | 0     | 0    | 0                           | 0      | 0     | 0    | 0        | 0       | 0     | 0.00       |
| Aug         | 0    | 0                           | 0     | 0     | 0    | 0                           | 0      | 0     | 0    | 0        | 0       | 0     | 0.00       |
| Sep         | 0    | 0                           | 0     | 0     | 0    | 0                           | 0      | 0     | 0    | 0        | 0       | 0     | 0.00       |
| Oct         | 0    | 0                           | 0     | 0     | 0    | 0                           | 0      | 0     | 0    | 0        | 0       | 0     | 0.00       |
| Nov         | 0    | 0                           | 0     | 0     | 0    | 0                           | 0      | 0     | 0    | 0        | 0       | 0     | 0.00       |
| Dec         | 0    | 0                           | 0     | 0     | 0    | 0                           | 0      | 0     | 0    | 0        | 0       | 0     | 0.00       |
| Jan 20      | 0    | 0                           | 0     | 0     | 0    | 0                           | 0      | 0     | 0    | 0        | 0       | 0     | 0.00       |
| Feb         | 0    | 0                           | 0     | 0     | 0    | 0                           | 0      | 0     | 0    | 0        | 0       | 0     | 0.00       |
| Mar         | 0    | 0                           | 0     | 0     | 0    | 0                           | 0      | 0     | 0    | 0        | 0       | 0     | 0.00       |
| Apr         |      |                             |       |       |      |                             |        |       |      |          |         |       |            |
| May         |      |                             |       |       |      |                             |        |       |      |          |         |       |            |
| Jun         |      |                             |       |       |      |                             |        |       |      |          |         |       |            |
| SFY20 TOTAL | 0    | 0                           | 0     | 0     | 0    | 0                           | 0      | 0     | 0    | 0        | 0       | 0     |            |
| SFY20 AVG   | 0    | 0                           | 0     | 0     | 0    | 0                           | 0      | 0     | 0    | 0        | 0       | 0     | 0.00       |

SOURCES: AFR18A FOR CASES, RECIPIENTS & EXPENDITURES. AFR10A FOR CANCELLATIONS.

K:\BUDGET\R&S\Caseload by Aid Code\DWSS Secondary

#### AID CODE: TL

#### STATE FISCAL YEAR 2020

|             | (13)        | (14)           | (15)   | (16)           | (17)           | (18)          | (19)        | (20)           | (21)   | (22)      | (23)      | (24)   | (25)   |
|-------------|-------------|----------------|--------|----------------|----------------|---------------|-------------|----------------|--------|-----------|-----------|--------|--------|
|             | GROSS TOTAL | GROSS TOTAL    | GROSS  | TOTAL          | TOTAL          |               | NET TOTAL   | NET TOTAL      | NET    | AVG       | AVG       | AVG    | AVG    |
|             | GRANTS PAID | GRANTS PAID    | TOTAL  | CANCELLATIONS  | CANCELLATIONS  |               | GRANTS PAID | GRANTS PAID    | TOTAL  | GRANT     | GRANT     | GRANT  | GRANT  |
|             | WITH PUBLIC | WITHOUT PUBLIC | GRANTS | WITH           | WITHOUT        | TOTAL         | WITH PUBLIC | WITHOUT PUBLIC | GRANTS | PER RECIP | PER RECIP | PER    | PER    |
| MONTH       | HOUSING     | HOUSING        | PAID   | PUBLIC HOUSING | PUBLIC HOUSING | CANCELLATIONS | HOUSING     | HOUSING        | PAID   | WITH PH   | W/O PH    | RECIP  | FAMILY |
| Jul 19      | \$0.00      | \$0.00         | \$0.00 | \$0.00         | \$0.00         | \$0.00        | \$0.00      | \$0.00         | \$0.00 | \$0.00    | \$0.00    | \$0.00 | \$0.00 |
| Aug         | \$0.00      | \$0.00         | \$0.00 | \$0.00         | \$0.00         | \$0.00        | \$0.00      | \$0.00         | \$0.00 | \$0.00    | \$0.00    | \$0.00 | \$0.00 |
| Sep         | \$0.00      | \$0.00         | \$0.00 | \$0.00         | \$0.00         | \$0.00        | \$0.00      | \$0.00         | \$0.00 | \$0.00    | \$0.00    | \$0.00 | \$0.00 |
| Oct         | \$0.00      | \$0.00         | \$0.00 | \$0.00         | \$0.00         | \$0.00        | \$0.00      | \$0.00         | \$0.00 | \$0.00    | \$0.00    | \$0.00 | \$0.00 |
| Nov         | \$0.00      | \$0.00         | \$0.00 | \$0.00         | \$0.00         | \$0.00        | \$0.00      | \$0.00         | \$0.00 | \$0.00    | \$0.00    | \$0.00 | \$0.00 |
| Dec         | \$0.00      | \$0.00         | \$0.00 | \$0.00         | \$0.00         | \$0.00        | \$0.00      | \$0.00         | \$0.00 | \$0.00    | \$0.00    | \$0.00 | \$0.00 |
| Jan 20      | \$0.00      | \$0.00         | \$0.00 | \$0.00         | \$0.00         | \$0.00        | \$0.00      | \$0.00         | \$0.00 | \$0.00    | \$0.00    | \$0.00 | \$0.00 |
| Feb         | \$0.00      | \$0.00         | \$0.00 | \$0.00         | \$0.00         | \$0.00        | \$0.00      | \$0.00         | \$0.00 | \$0.00    | \$0.00    | \$0.00 | \$0.00 |
| Mar         | \$0.00      | \$0.00         | \$0.00 | \$0.00         | \$0.00         | \$0.00        | \$0.00      | \$0.00         | \$0.00 | \$0.00    | \$0.00    | \$0.00 | \$0.00 |
| Apr         |             |                |        |                |                |               |             |                |        |           |           |        |        |
| May         |             |                |        |                |                |               |             |                |        |           |           |        |        |
| Jun         |             |                |        |                |                |               |             |                |        |           |           |        |        |
| SFY20 TOTAL | \$0.00      | \$0.00         | \$0.00 | \$0.00         | \$0.00         | \$0.00        | \$0.00      | \$0.00         | \$0.00 | \$0.00    | \$0.00    | \$0.00 | \$0.00 |
| SFY20 AVG   | \$0.00      | \$0.00         | \$0.00 | \$0.00         | \$0.00         | \$0.00        | \$0.00      | \$0.00         | \$0.00 | \$0.00    | \$0.00    | \$0.00 | \$0.00 |

NOTE: ALL NON-CASH AID CODE PAYMENTS ARE ADDED TO COLUMN # 4 & 7 & 14.

#### TANF CASH SELF SUFFICIENCY GRANT CASELOAD HISTORY

#### HAND KEY FROM PERSONS COUNT

#### AID CODE: SG

#### STATE FISCAL YEAR 2020

|             | (1)(2) |      | (3)                          |          |       |   | (4)                            |       |       |      | (5)         |       |       |      | (6)                               |                 |       |      | (7)                               |                  |       |      | (8)     |       |       |
|-------------|--------|------|------------------------------|----------|-------|---|--------------------------------|-------|-------|------|-------------|-------|-------|------|-----------------------------------|-----------------|-------|------|-----------------------------------|------------------|-------|------|---------|-------|-------|
|             |        | 1    | GROSS G<br>PAID WITH<br>HOUS | I PUBLIC |       |   | GROSS G<br>PAID WI<br>PUBLIC H | THOUT |       |      | TOTAL GRANT |       |       |      | GRA<br>CANCELL<br>WITH PU<br>HOUS | ATIONS<br>JBLIC |       |      | GRA<br>CANCELL<br>WITHOUT<br>HOUS | ATIONS<br>PUBLIC |       |      | TOTAL ( |       |       |
| MONTH       |        | CASE | ADULT                        | CHILD    | RECIP | CASE                                    | ADULT                          | CHILD | RECIP | CASE | ADULT       | CHILD | RECIP | CASE | ADULT                             | CHILD           | RECIP | CASE | ADULT                             | CHILD            | RECIP | CASE | ADULT   | CHILD | RECIP |
| Jul 19      |        | 0    | 0                            | 0        | 0     | 6                                       | 8                              | 11    | 19    | 6    | 8           | 11    | 19    | 0    | 0                                 | 0               | 0     | 0    | 0                                 | 0                | 0     | 0    | 0       | 0     | 0     |
| Aug         |        | 0    | 0                            | 0        | 0     | 0 |                                |       |       |      | 0           | 0     | 0     | 0    | 0                                 | 0               | 0     | 0    | 0                                 | 0                | 0     | 0    | 0       | 0     | 0     |
| Sep         |        | 0    | 0                            | 0        | 0     | 2                                       | 2                              | 4     | 6     | 2    | 2           | 4     | 6     | 0    | 0                                 | 0               | 0     | 0    | 0                                 | 0                | 0     | 0    | 0       | 0     | 0     |
| Oct         |        | 0    | 0                            | 0        | 0     | 2                                       | 3                              | 2     | 5     | 2    | 3           | 2     | 5     | 0    | 0                                 | 0               | 0     | 0    | 0                                 | 0                | 0     | 0    | 0       | 0     | 0     |
| Nov         |        | 0    | 0                            | 0        | 0     | 5                                       | 7                              | 13    | 20    | 5    | 7           | 13    | 20    | 0    | 0                                 | 0               | 0     | 0    | 0                                 | 0                | 0     | 0    | 0       | 0     | 0     |
| Dec         |        | 0    | 0                            | 0        | 0     | 1                                       | 1                              | 3     | 4     | 1    | 1           | 3     | 4     | 0    | 0                                 | 0               | 0     | 0    | 0                                 | 0                | 0     | 0    | 0       | 0     | 0     |
| Jan 20      |        | 0    | 0                            | 0        | 0     | 3                                       | 4                              | 6     | 10    | 3    | 4           | 6     | 10    | 0    | 0                                 | 0               | 0     | 0    | 0                                 | 0                | 0     | 0    | 0       | 0     | 0     |
| Feb         |        | 0    | 0                            | 0        | 0     | 1                                       | 1                              | 2     | 3     | 1    | 1           | 2     | 3     | 0    | 0                                 | 0               | 0     | 0    | 0                                 | 0                | 0     | 0    | 0       | 0     | 0     |
| Mar         |        | 0    | 0                            | 0        | 0     | 1                                       | 1                              | 2     | 3     | 1    | 1           | 2     | 3     | 0    | 0                                 | 0               | 0     | 0    | 0                                 | 0                | 0     | 0    | 0       | 0     | 0     |
| Apr         |        |      |                              |          |       |   |                                |       |       |      |             |       |       |      |                                   |                 |       |      |                                   |                  |       |      |         |       |       |
| May         |        |      |                              |          |       |   |                                |       |       |      |             |       |       |      |                                   |                 |       |      |                                   |                  |       |      |         |       |       |
| Jun         |        |      |                              |          |       |   |                                |       |       |      |             |       |       |      |                                   |                 |       |      |                                   |                  |       |      |         |       |       |
| SFY20 TOTAL |        | 0    | 0                            | 0        | 0     | 21                                      | 27                             | 43    | 70    | 21   | 27          | 43    | 70    | 0    | 0                                 | 0               | 0     | 0    | 0                                 | 0                | 0     | 0    | 0       | 0     | 0     |
| SFY20 AVG   | 1 1 1  | 0    | 0                            | 0        | 0     | 2                                       | 3                              | 5     | 8     | 2    | 3           | 5     | 8     | 0    | 0                                 | 0               | 0     | 0    | 0                                 | 0                | 0     | 0    | 0       | 0     | 0     |

|             |      | (9)                         |       |       |      | (10)                        |        |       |      | (11)     |         |       | (12)       |
|-------------|------|-----------------------------|-------|-------|------|-----------------------------|--------|-------|------|----------|---------|-------|------------|
|             |      | NET GRAN<br>WITH PI<br>HOUS | UBLIC |       |      | NET GRAN<br>WITHOUT<br>HOUS | PUBLIC |       |      | NET GRAN | TS PAID |       | AVG<br>FAM |
| MONTH       | CASE | ADULT                       | CHILD | RECIP | CASE | ADULT                       | CHILD  | RECIP | CASE | ADULT    | CHILD   | RECIP | SIZE       |
| Jul 19      | 0    | 0                           | 0     | 0     | 6    | 8                           | 11     | 19    | 6    | 8        | 11      | 19    | 3.17       |
| Aug         | 0    | 0                           | 0     | 0     | 0    | 0                           | 0      | 0     | 0    | 0        | 0       | 0     | 0.00       |
| Sep         | 0    | 0                           | 0     | 0     | 2    | 2                           | 4      | 6     | 2    | 2        | 4       | 6     | 3.00       |
| Oct         | 0    | 0                           | 0     | 0     | 2    | 3                           | 2      | 5     | 2    | 3        | 2       | 5     | 2.50       |
| Nov         | 0    | 0                           | 0     | 0     | 5    | 7                           | 13     | 20    | 5    | 7        | 13      | 20    | 4.00       |
| Dec         | 0    | 0                           | 0     | 0     | 1    | 1                           | 3      | 4     | 1    | 1        | 3       | 4     | 4.00       |
| Jan 20      | 0    | 0                           | 0     | 0     | 3    | 4                           | 6      | 10    | 3    | 4        | 6       | 10    | 3.33       |
| Feb         | 0    | 0                           | 0     | 0     | 1    | 1                           | 2      | 3     | 1    | 1        | 2       | 3     | 3.00       |
| Mar         | 0    | 0                           | 0     | 0     | 1    | 1                           | 2      | 3     | 1    | 1        | 2       | 3     | 3.00       |
| Apr         |      |                             |       |       |      |                             |        |       |      |          |         |       |            |
| May         |      |                             |       |       |      |                             |        |       |      |          |         |       |            |
| Jun         |      |                             |       |       |      |                             |        |       |      |          |         |       |            |
| SFY20 TOTAL | 0    | 0                           | 0     | 0     | 21   | 27                          | 43     | 70    | 21   | 27       | 43      | 70    | i          |
| SFY20 AVG   | 0    | 0                           | 0     | 0     | 2    | 3                           | 5      | 8     | 2    | 3        | 5       | 8     | 2.89       |

SOURCES: AFR18A FOR CASES, RECIPIENTS & EXPENDITURES. AFR10A FOR CANCELLATIONS.

 $\ensuremath{^{**}}$  All Averages are based on months of reported cases load, including zeros.

K:\BUDGET\R&S\Caseload by Aid Code\DWSS Secondary

#### TANF CASH SELF SUFFICIENCY GRANT CASELOAD HISTORY

#### AID CODE: SG

#### STATE FISCAL YEAR 2020

|             | (13)        | (14)           | (15)        | (16)           | (17)           | (18)   | (19)        | (20)           | (21)        | (22)      | (23)       | (24)       | (25)        |
|-------------|-------------|----------------|-------------|----------------|----------------|--------|-------------|----------------|-------------|-----------|------------|------------|-------------|
|             | GROSS TOTAL | GROSS TOTAL    | GROSS       | TOTAL          | TOTAL          | (==)   | NET TOTAL   | NET TOTAL      | NET         | AVG       | AVG        | AVG        | AVG         |
|             | GRANTS PAID | GRANTS PAID    | TOTAL       | CANCELLATIONS  | CANCELLATIONS  |        | GRANTS PAID | GRANTS PAID    | TOTAL       | GRANT     | GRANT      | GRANT      | GRANT       |
|             | WITH PUBLIC | WITHOUT PUBLIC | GRANTS      | WITH           | WITHOUT        | TOTAL  | WITH PUBLIC | WITHOUT PUBLIC | GRANTS      | PER RECIP | PER RECIP  | PER        | PER         |
| MONTH       | HOUSING     | HOUSING        | PAID        | PUBLIC HOUSING | PUBLIC HOUSING |        | HOUSING     | HOUSING        | PAID        | WITH PH   | W/O PH     | RECIP      | FAMILY      |
| Jul 19      | \$0.00      | \$8,655.00     | \$8,655.00  | \$0.00         | \$0.00         | \$0.00 | \$0.00      | \$8,655.00     | \$8,655.00  | \$0.00    | \$455.53   | \$455.53   | \$1,442.50  |
| Aug         | \$0.00      | \$0.00         | \$0.00      | \$0.00         | \$0.00         | \$0.00 | \$0.00      | \$0.00         | \$0.00      | \$0.00    | \$0.00     | \$0.00     | \$0.00      |
| Sep         | \$0.00      | \$5,394.00     | \$5,394.00  | \$0.00         | \$0.00         | \$0.00 | \$0.00      | \$5,394.00     | \$5,394.00  | \$0.00    | \$899.00   | \$899.00   | \$2,697.00  |
| Oct         | \$0.00      | \$3,602.00     | \$3,602.00  | \$0.00         | \$0.00         | \$0.00 | \$0.00      | \$3,602.00     | \$3,602.00  | \$0.00    | \$720.40   | \$720.40   | \$1,801.00  |
| Nov         | \$0.00      | \$8,239.00     | \$8,239.00  | \$0.00         | \$0.00         | \$0.00 | \$0.00      | \$8,239.00     | \$8,239.00  | \$0.00    | \$411.95   | \$411.95   | \$1,647.80  |
| Dec         | \$0.00      | \$465.00       | \$465.00    | \$0.00         | \$0.00         | \$0.00 | \$0.00      | \$465.00       | \$465.00    | \$0.00    | \$116.25   | \$116.25   | \$465.00    |
| Jan 20      | \$0.00      | \$6,483.00     | \$6,483.00  | \$0.00         | \$0.00         | \$0.00 | \$0.00      | \$6,483.00     | \$6,483.00  | \$0.00    | \$648.30   | \$648.30   | \$2,161.00  |
| Feb         | \$0.00      | \$1,692.00     | \$1,692.00  | \$0.00         | \$0.00         | \$0.00 | \$0.00      | \$1,692.00     | \$1,692.00  | \$0.00    | \$564.00   | \$564.00   | \$1,692.00  |
| Mar         | \$0.00      | \$2,253.00     | \$2,253.00  | \$0.00         | \$0.00         | \$0.00 | \$0.00      | \$2,253.00     | \$2,253.00  | \$0.00    | \$751.00   | \$751.00   | \$2,253.00  |
| Apr         |             |                |             |                |                |        |             |                |             |           |            |            |             |
| May         |             |                |             |                |                |        |             |                |             |           |            |            |             |
| Jun         |             |                |             |                |                |        |             |                |             |           |            |            |             |
| SFY20 TOTAL | \$0.00      | \$36,783.00    | \$36,783.00 | \$0.00         | \$0.00         | \$0.00 | \$0.00      | \$36,783.00    | \$36,783.00 | \$0.00    | \$4,566.43 | \$4,566.43 | \$14,159.30 |
| SFY20 AVG   | \$0.00      | \$4,087.00     | \$4,087.00  | \$0.00         | \$0.00         | \$0.00 | \$0.00      | \$4,087.00     | \$4,087.00  | \$0.00    | \$507.38   | \$507.38   | \$1,573.26  |

NOTE: ALL NON-CASH AID CODE PAYMENTS ARE ADDED TO COLUMN # 4 & 7 & 14.

### ADULT MED ONLY CASELOAD HISTORY AID CODES: TR, PM, CH, AM, SN, EM4, MCB, AO, OBRA "5" STATE FISCAL YEAR 2020

|             |        |        | AID CODE TR |        |        |       | A      | ID CODE P | M      |        |           | A       | ID CODE CE | I         |        |         | A       | ID CODE AN | 1       |        |
|-------------|--------|--------|-------------|--------|--------|-------|--------|-----------|--------|--------|-----------|---------|------------|-----------|--------|---------|---------|------------|---------|--------|
|             | AID    | AID    | AID         | AID    | AID    | AID   | AID    | AID       | AID    | AID    | AID       | AID     | AID        | AID       | AID    | AID     | AID     | AID        | AID     | AID    |
|             | CODE   | CODE   | CODE        | CODE   | CODE   | CODE  | CODE   | CODE      | CODE   | CODE   | CODE      | CODE    | CODE       | CODE      | CODE   | CODE    | CODE    | CODE       | CODE    | CODE   |
|             | TR     | TR     | TR          | TR     | TR     | PM    | PM     | PM        | PM     | PM     | CH        | CH      | CH         | CH        | CH     | AM      | AM      | AM         | AM      | AM     |
|             | TOTAL  | ADULT  | CHILD       | TOTAL  | FAMILY | TOTAL | #REF!  | CHILD     | TOTAL  | FAMILY | TOTAL     | ADULT   | CHILD      | TOTAL     | FAMILY | TOTAL   | ADULT   | CHILD      | TOTAL   | FAMILY |
|             | CASES  | RECIPS | RECIPS      | RECIPS | SIZE   | CASES | RECIPS | RECIPS    | RECIPS | SIZE   | CASES     | RECIPS  | RECIPS     | RECIPS    | SIZE   | CASES   | RECIPS  | RECIPS     | RECIPS  | SIZE   |
| Jul 19      | 2,709  | 3,654  | 4,382       | 8,036  | 2.97   | 0     | 0      | 0         | 0      | 0.00   | 125,824   | 19,431  | 231,995    | 251,426   | 2.00   | 41,888  | 45,358  | 0          | 45,358  | 1.08   |
| Aug         | 2,674  | 3,587  | 4,342       | 7,929  |        | 0     | 0      | 0         | 0      | 0.00   | 125,935   | 19,686  | 231,974    |           |        | 41,897  | 45,319  | 0          | 45,319  |        |
| Sep         | 2,683  | 3,612  | 4,382       | 7,994  | 2.98   | 0     | 0      | 0         | 0      | 0.00   | 125,641   | 19,710  | 231,566    | 251,276   | 2.00   | 41,842  | 45,218  | 0          | 45,218  | 1.08   |
| Oct         | 2,679  | 3,605  | 4,351       | 7,956  | 2.97   | 0     | 0      | 0         | 0      | 0.00   | 125,300   | 19,657  | 230,731    | 250,388   | 2.00   | 41,600  | 44,970  | 2          | 44,972  | 1.08   |
| Nov         | 2,632  | 3,540  | 4,248       | 7,788  | 2.96   | 0     | 0      | 0         | 0      | 0.00   | 124,041   | 19,190  | 228,463    | 247,653   | 2.00   | 41,134  | 44,424  | 0          | 44,424  | 1.08   |
| Dec         | 2,583  | 3,478  | 4,207       | 7,685  | 2.98   | 0     | 0      | 0         | 0      | 0.00   | 123,790   | 19,074  | 228,110    | 247,184   | 2.00   | 41,115  | 44,401  | 1          | 44,402  | 1.08   |
| Jan 20      | 2,633  | 3,534  | 4,292       | 7,826  | 2.97   | 0     | 0      | 0         | 0      | 0.00   | 123,822   | 19,089  | 227,805    | 246,894   | 1.99   | 40,994  | 44,251  | 1          | 44,252  |        |
| Feb         | 2,623  | 3,504  | 4,248       | 7,752  | 2.96   | 0     | 0      | 0         | 0      | 0.00   | 123,367   | 18,995  | 226,759    | 245,754   | 1.99   | 41,113  | 44,406  | 0          | 44,406  | 1.08   |
| Mar         | 2,677  | 3,599  | 4,316       | 7,915  | 2.96   | 0     | 0      | 0         | 0      | 0.00   | 123,356   | 18,982  | 226,452    | 245,434   | 1.99   | 41,507  | 44,824  | 1          | 44,825  | 1.08   |
| Apr         |        |        |             |        |        |       |        |           |        |        |           |         |            |           |        |         |         |            |         |        |
| May         |        |        |             |        |        |       |        |           |        |        |           |         |            |           |        |         |         |            |         |        |
| Jun         |        |        |             |        |        |       |        |           |        |        |           |         |            |           |        |         |         |            |         |        |
| SFY20 TOTAL | 23,893 | 32,113 | 38,768      | 70,881 |        | 0     | 0      | 0         | 0      |        | 1,121,076 | 173,814 | 2,063,855  | 2,237,669 |        | 373,090 | 403,171 | 5          | 403,176 |        |
| SFY20 AVG   | 2,655  | 3,568  | 4,308       | 7,876  | 3      | 0     | 0      | 0         | 0      | 0.00   | 124,564   | 19,313  | 229,317    | 248,630   | 2.00   | 41,454  | 44,797  | 1          | 44,797  | 1.08   |

|             |       |        | AID CODE SN |        |        |        |        | EM4    |        |        |       | A)     | ID CODE MO | CB     |        |       | A      | ID CODE A | 0      |        |
|-------------|-------|--------|-------------|--------|--------|--------|--------|--------|--------|--------|-------|--------|------------|--------|--------|-------|--------|-----------|--------|--------|
|             | AID   | AID    | AID         | AID    | AID    | AID    | AID    | AID    | AID    | AID    | AID   | AID    | AID        | AID    | AID    | AID   | AID    | AID       | AID    | AID    |
|             | CODE  | CODE   | CODE        | CODE   | CODE   | CODE   | CODE   | CODE   | CODE   | CODE   | CODE  | CODE   | CODE       | CODE   | CODE   | CODE  | CODE   | CODE      | CODE   | CODE   |
|             | SN    | SN     | SN          | SN     | SN     | EM4    | EM4    | EM4    | EM4    | EM4    | MCB   | MCB    | MCB        | MCB    | MCB    | AO    | AO     | AO        | AO     | AO     |
|             | TOTAL | ADULT  | CHILD       | TOTAL  | FAMILY | TOTAL  | ADULT  | CHILD  | TOTAL  | FAMILY | TOTAL | ADULT  | CHILD      | TOTAL  | FAMILY |       | ADULT  | CHILD     | TOTAL  | FAMILY |
| MONTH       | CASES | RECIPS | RECIPS      | RECIPS | SIZE   | CASES  | RECIPS | RECIPS | RECIPS | SIZE   | CASES | RECIPS | RECIPS     | RECIPS | SIZE   | CASES | RECIPS | RECIPS    | RECIPS | SIZE   |
| Jul 19      | 0     | 0      | 0           | 0      | 0.00   | 1,614  | 1,586  | 32     | 1,618  |        | 137   | 137    | 0          | 137    | 1.00   | 629   | 629    | (         | 629    | 1.00   |
| Aug         | 0     | 0      | 0           | 0      | 0.00   | 1,589  | 1,562  | 33     | 1,595  | 1.00   | 131   | 131    | 0          | 131    |        | 634   | 634    | (         | 634    |        |
| Sep         | 0     | 0      | 0           | 0      | 0.00   | 1,548  | 1,523  | 31     | 1,554  | 1.00   | 128   | 128    | 0          | 128    | 1.00   | 637   | 637    | (         | 637    | 1.00   |
| Oct         | 0     | 0      | 0           | 0      | 0.00   | 1,516  | 1,485  | 38     | 1,523  | 1.00   | 126   | 126    | 0          | 126    | 1.00   | 644   | 644    | (         | 644    | 1.00   |
| Nov         | 0     | 0      | 0           | 0      | 0.00   | 1,387  | 1,361  | 34     | 1,395  | 1.01   | 126   | 126    | 0          | 126    | 1.00   | 642   | 642    | (         | 642    | 1.00   |
| Dec         | 0     | 0      | 0           | 0      | 0.00   | 1,410  | 1,384  | 40     | 1,424  | 1.01   | 126   | 126    | 0          | 126    | 1.00   | 649   | 649    | (         | 649    |        |
| Jan 20      | 0     | 0      | 0           | 0      | 0.00   | 1,433  | 1,412  | 36     | 1,448  |        | 127   | 127    | 0          | 127    | 1.00   | 653   | 653    | (         | 653    |        |
| Feb         | 0     | 0      | 0           | 0      | 0.00   | 1,422  | 1,397  | 38     | 1,435  |        | 126   | 126    | 0          | 126    | 1.00   | 652   | 652    | (         | 652    |        |
| Mar         | 0     | 0      | 0           | 0      | 0.00   | 1,390  | 1,367  | 40     | 1,407  | 1.01   | 124   | 124    | 0          | 124    | 1.00   | 660   | 660    | (         | 660    | 1.00   |
| Apr         |       |        |             |        |        |        |        |        |        |        |       |        |            |        |        |       |        |           |        | 1      |
| May         |       |        |             |        |        |        |        |        |        |        |       |        |            |        |        |       |        |           |        | 1      |
| Jun         |       |        |             |        |        |        |        |        |        |        |       |        |            |        |        |       |        |           |        |        |
| SFY20 TOTAL | 0     | 0      | 0           | 0      |        | 13,309 | 13,077 | 322    | 13,399 |        | 1,151 | 1,151  | 0          | 1,151  |        | 5,800 | 5,800  | (         | 5,800  |        |
| SFY20 AVG   | 0     | 0      | 0           | 0      | 0.00   | 1,479  | 1,453  | 36     | 1,489  | 1.01   | 128   | 128    | 0          | 128    | 1      | 644   | 644    | (         | 644    | 1.00   |

|             |          |          | OBRA "5" |          |          | TOTA      | L MED ONI | Y (INCLUI | DES CHAP  | & PE)  |           | AID C   | ODE CH WI | ГН РЕ     |        |         | AID C   | ODE AM WI | TH PE   |        |
|-------------|----------|----------|----------|----------|----------|-----------|-----------|-----------|-----------|--------|-----------|---------|-----------|-----------|--------|---------|---------|-----------|---------|--------|
|             |          |          |          |          |          | TOT       | TOT       | TOT       | TOT       | TOT    | AID       | AID     | AID       | AID       | AID    | AID     | AID     | AID       | AID     | AID    |
|             |          |          |          |          |          | MED       | MED       | MED       | MED       | MED    | CODE      | CODE    | CODE      | CODE      | CODE   | CODE    | CODE    | CODE      | CODE    | CODE   |
|             | OBRA "5" | ONLY      | ONLY      | ONLY      | ONLY      | ONLY   | CH        | СН      | CH        | CH        | CH     | AM      | AM      | AM        | AM      | AM     |
|             | TOTAL    | ADULT    | CHILD    | TOTAL    | FAMILY   | TOTAL     | ADULT     | CHILD     | TOTAL     | FAMILY | TOTAL     | ADULT   | CHILD     | TOTAL     | FAMILY | TOTAL   | ADULT   | CHILD     | TOTAL   | FAMILY |
| MONTH       | CASES    | RECIPS   | RECIPS   | RECIPS   | SIZE     | CASES     | RECIPS    | RECIPS    | RECIPS    | SIZE   | CASES     | RECIPS  | RECIPS    | RECIPS    | SIZE   | CASES   | RECIPS  | RECIPS    | RECIPS  | SIZE   |
| Jul 19      | 984      | 0        | 992      | 992      | 1.01     | 173,785   | 70,795    | 237,401   | 308,196   | 1.77   | 125,824   | 19,431  | 231,995   | 251,426   | 2.00   | 41,888  | 45,358  | (         | 45,358  |        |
| Aug         | 1,013    | 0        | 1,024    | 1,024    | 1.01     | 173,873   | 70,919    | 237,373   | 308,292   | 1.77   | 125,935   | 19,686  | 231,974   | 251,660   | 2.00   | 41,897  | 45,319  | (         | 45,319  |        |
| Sep         | 1,037    | 0        | 1,051    | 1,051    |          | 173,516   | 70,828    | 237,030   | 307,858   |        | 125,641   | 19,710  | 231,566   |           | 2.00   | 41,842  |         | (         | 45,218  |        |
| Oct         | 1,083    | 0        | 1,097    | 1,097    | 1.01     | 172,948   | 70,487    | 236,219   | 306,706   | 1.77   | 125,300   | 19,657  | 230,731   | 250,388   | 2.00   | 41,600  | 44,970  | 2         | 44,972  | 1.08   |
| Nov         | 1,089    | 0        | 1,101    | 1,101    | 1.01     | 171,051   | 69,283    | 233,846   | 303,129   | 1.77   | 124,041   | 19,190  | 228,463   | 247,653   | 2.00   | 41,134  | 44,424  | (         | 44,424  | 1.08   |
| Dec         | 1,113    | 0        | 1,126    | 1,126    | 1.01     | 170,786   | 69,112    | 233,484   | 302,596   | 1.77   | 123,790   | 19,074  | 228,110   | 247,184   | 2.00   | 41,115  | 44,401  | 1         | 44,402  | 1.08   |
| Jan 20      | 1,112    | 0        | 1,127    | 1,127    | 1.01     | 170,774   | 69,066    | 233,261   | 302,327   | 1.77   | 123,822   | 19,089  | 227,805   | 246,894   | 1.99   | 40,994  | 44,251  | 1         | 44,252  | 1.08   |
| Feb         | 1,107    | 0        | 1,124    | 1,124    | 1.02     | 170,410   | 69,080    | 232,169   | 301,249   | 1.77   | 123,367   | 18,995  | 226,759   | 245,754   | 1.99   | 41,113  | 44,406  | (         | 44,406  |        |
| Mar         | 1,145    | 0        | 1,159    | 1,159    | 1.01     | 170,859   | 69,556    | 231,968   | 301,524   | 1.76   | 123,356   | 18,982  | 226,452   | 245,434   | 1.99   | 41,507  | 44,824  | 1         | 44,825  | 1.08   |
| Apr         |          |          |          |          |          |           |           |           |           |        |           |         |           |           |        |         |         |           |         | ı I    |
| May         |          |          |          |          |          |           |           |           |           |        |           |         |           |           |        |         |         |           |         | 1      |
| Jun         |          |          |          |          |          |           |           |           |           |        |           |         |           |           |        |         |         |           |         |        |
| SFY20 TOTAL | 9,683    | 0        | 9,801    | 9,801    |          | 1,548,002 | 629,126   | 2,112,751 | 2,741,877 |        | 1,121,076 | 173,814 | 2,063,855 | 2,237,669 |        | 373,090 | 403,171 | 5         | 403,176 |        |
| SFY20 AVG   | 1,076    | 0        | 1,089    | 1,089    | 1.01     | 172,000   | 69,903    | 234,750   | 304,653   | 1.77   | 124,564   | 19,313  | 229,317   | 248,630   | 2.00   | 41,454  | 44,797  | 1         | 44,797  | 1.08   |

K:\BUDGET\R&S\Caseload by Aid Code\DWSS Secondary
'ADULT MED' PREVIOUSLY KNOWN AS 'TANF MED' SOURCES:

NOTE:

### ACA MED CASELOAD HISTORY AID CODES: CH1, AM1, CA, EM2, EM8 STATE FISCAL YEAR 2020

|             |         |         | AM1 - 13 |         |        |         |        | CH1 - 11  |         |          |           |           | CA - 13   |            |         |       |         | EM2 - 13  |           |        |
|-------------|---------|---------|----------|---------|--------|---------|--------|-----------|---------|----------|-----------|-----------|-----------|------------|---------|-------|---------|-----------|-----------|--------|
|             | AID     | AID     | AID      | AID     | AID    | AID     | AID    | AID       | AID     | AID      | AID       | AID       | AID       | AID        | AID     | AID   | AID     | AID       | AID       | AID    |
|             | CODE    | CODE    | CODE     | CODE    | CODE   | CODE    | CODE   | CODE      | CODE    | CODE     | CODE      | CODE      | CODE      | CODE       | CODE    | CODE  | CODE    | CODE      | CODE      | CODE   |
|             | AM1     | AM1     | AM1      | AM1     | AM1    | CH1     | CH1    | CH1       | CH1     | CH1      | CA        | CA        | CA        | CA         | CA      | EM2   | EM2     | EM2       | EM2       | EM2    |
|             | TOTAL   | ADULT   | CHILD    | TOTAL   | FAMILY | TOTAL   | ADULT  | CHILD     | TOTAL   | FAMILY   | TOTAL     | ADULT     | CHILD     | TOTAL      | FAMILY  | TOTAL | ADULT   | CHILD     | TOTAL     | FAMILY |
|             | CASES   | RECIPS  | RECIPS   | RECIPS  | SIZE   | CASES   | RECIPS | RECIPS    | RECIPS  | SIZE     | CASES     | RECIPS    | RECIPS    | RECIPS     | SIZE    | CASES | RECIPS  | RECIPS    | RECIPS    | SIZE   |
| Jul 19      | 49,182  | 58,988  | 0        | 58,988  | 1.20   | 7,749   | 801    | 12,197    | 12,998  | 1.68     | 144,336   | 150,737   | 0         | 150,737    | 1.04    | 655   | 661     | 0         | 661       | 1.01   |
| Aug         | 49,082  | 58,837  | 0        | 58,837  | 1.20   | 7,748   | 806    | 12,177    | 12,983  | 1.68     | 144,365   | 150,729   | 1         | 150,730    | 1.04    | 612   | 617     | 0         | 617       | 1.01   |
| Sep         | 48,895  | 58,611  | 0        | 58,611  | 1.20   | 7,691   | 792    | 12,071    | 12,863  | 1.67     | 144,513   | 150,862   | 1         | 150,863    | 1.04    | 612   | 619     | 0         | 619       | 1.01   |
| Oct         | 48,916  | 58,588  | 0        | 58,588  | 1.20   | 7,747   | 820    | 12,101    | 12,921  | 1.67     | 144,897   | 151,183   | 2         | 151,185    | 1.04    | 620   | 625     | 0         | 625       | 1.01   |
| Nov         | 48,530  | 58,090  | 1        | 58,091  | 1.20   | 7,788   | 840    | 12,187    | 13,027  | 1.67     | 144,043   | 150,301   | 1         | 150,302    | 1.04    | 594   | 609     | 0         | 609       | 1.03   |
| Dec         | 48,426  | 58,000  | 1        | 58,001  | 1.20   | 7,832   | 840    | 12,325    | 13,165  | 1.68     | 144,510   | 150,793   | 2         | 150,795    | 1.04    | 633   | 644     | 0         | 644       | 1.02   |
| Jan 20      | 48,519  | 58,071  | 1        | 58,072  | 1.20   | 7,987   | 864    | 12,591    | 13,455  | 1.68     | 144,701   | 150,970   | 2         | 150,972    | 1.04    | 631   | 643     | 0         | 643       | 1.02   |
| Feb         | 48,176  | 57,621  | 1        | 57,622  | 1.20   | 8,020   | 869    | 12,717    | 13,586  | 1.69     | 144,338   | 150,543   | 2         | 150,545    | 1.04    | 630   | 639     | 0         | 639       | 1.01   |
| Mar         | 48,489  | 58,031  | 1        | 58,032  | 1.20   | 8,148   | 885    | 12,965    | 13,850  | 1.70     | 145,600   | 151,895   | 2         | 151,897    | 1.04    | 599   | 609     | 0         | 609       | 1.02   |
| Apr         |         |         |          |         |        |         |        |           |         |          |           |           |           |            |         |       |         |           |           |        |
| May         |         |         |          |         |        |         |        |           |         |          |           |           |           |            |         |       |         |           |           |        |
| Jun         |         |         |          |         |        |         |        |           |         |          |           |           |           |            |         |       |         |           |           |        |
| SFY20 TOTAL | 438,215 | 524,837 | 5        | 524,842 |        | 70,710  | 7,517  | 111,331   | 118,848 |          | 1,301,303 | 1,358,013 | 13        | 1,358,026  |         | 5,586 | 5,666   | 0         | 5,666     |        |
| SFY20 AVG   | 48,691  | 58,315  | 1        | 58,316  | 1.20   | 7,857   | 835    | 12,370    | 13,205  | 2        | 144,589   | 150,890   | 1         | 150,892    | 1.04    | 621   | 630     | 0         | 630       | 1.01   |
|             |         |         |          |         |        |         |        |           |         |          |           |           |           |            |         |       |         |           |           |        |
|             |         |         | EM8 - 11 |         |        | TOTAL A | CA MED | ONLY W/PE | - MANDA | ORY (11) | TOTAL     | ACA MED   | ONLY W/PI | E - OPTION | AL (13) |       | TOTAL A | CA W/PE - | (11 & 13) |        |

|             |       |        | EM8 - 11 |        |        | TOTAL A | CA MED ( | ONLY W/PE | - MANDA | ORY (11) | TOTAL     | ACA MED   | ONLY W/PI | E - OPTION | IAL (13) |           | TOTAL A   | CA W/PE - | (11 & 13) |         |
|-------------|-------|--------|----------|--------|--------|---------|----------|-----------|---------|----------|-----------|-----------|-----------|------------|----------|-----------|-----------|-----------|-----------|---------|
|             | AID   | AID    | AID      | AID    | AID    | TOT     | TOT      | TOT       | TOT     | TOT      | TOT       | TOT       | TOT       | TOT        | TOT      | TOT       | TOT       | TOT       | TOT       | TOT     |
|             | CODE  | CODE   | CODE     | CODE   | CODE   | ACA     | ACA      | ACA       | ACA     | ACA      | ACA       | ACA       | ACA       | ACA        | ACA      | ACA       | ACA       | ACA       | ACA       | ACA     |
|             | EM8   | EM8    | EM8      | EM8    | EM8    | 11      | 11       | 11        | 11      | 11       | 13        | 13        | 13        | 13         | 13       | 11 & 13   | 11 & 13   | 11 & 13   | 11 & 13   | 11 & 13 |
|             | TOTAL | ADULT  | CHILD    |        | FAMILY | TOTAL   | ADULT    | CHILD     | TOTAL   | FAMILY   | TOTAL     | ADULT     | CHILD     | TOTAL      | FAMILY   | TOTAL     | ADULT     | CHILD     | TOTAL     | FAMILY  |
| MONTH       | CASES | RECIPS | RECIPS   | RECIPS | SIZE   | CASES   | RECIPS   | RECIPS    | RECIPS  | SIZE     | CASES     | RECIPS    | RECIPS    | RECIPS     | SIZE     | CASES     | RECIPS    | RECIPS    | RECIPS    | SIZE    |
| Jul 19      | 4     | 2      | 2        | 4      | 1.00   | 7,753   | 803      | 12,199    | 13,002  | 1.68     | 194,173   | 210,386   | 0         | 210,386    | 210,386  | 201,926   | 211,189   | 12,199    | 223,388   |         |
| Aug         | 4     | 2      | 2        | 4      | 1.00   | 7,752   | 808      | 12,179    | 12,987  | 1.68     | 194,059   | 210,183   | 1         | 210,184    | 210,184  | 201,811   | 210,991   | 12,180    | 223,171   |         |
| Sep         | 4     | 1      | 4        | 5      | 1.25   | 7,695   | 793      | 12,075    | 12,868  | 1.67     | 194,020   | 210,092   | 1         | 210,093    | 210,093  | 201,715   | 210,885   | 12,076    | 222,961   | 1.11    |
| Oct         | 4     | 1      | 3        | 4      | 1.00   | 7,751   | 821      | 12,104    | 12,925  | 1.67     | 194,433   | 210,396   | 2         | 210,398    | 210,398  | 202,184   | 211,217   | 12,106    | 223,323   |         |
| Nov         | 2     | 1      | 1        | 2      | 1.00   | 7,790   | 841      | 12,188    | 13,029  | 1.67     | 193,167   | 209,000   | 2         | 209,002    | 209,002  | 200,957   | 209,841   | 12,190    | 222,031   |         |
| Dec         | 3     | 1      | 2        | 3      | 1.00   | 7,835   |          | 12,327    | 13,168  | 1.68     | 193,569   | 209,437   | 3         | 209,440    | 209,440  | 201,404   | 210,278   | 12,330    | 222,608   |         |
| Jan 20      | 4     | 1      | 3        | 4      | 1.00   | 7,991   | 865      | 12,594    | 13,459  | 1.68     | 193,851   | 209,684   | 3         | 209,687    | 209,687  | 201,842   | 210,549   | 12,597    | 223,146   |         |
| Feb         | 3     | 1      | 2        | 3      | 1.00   | 8,023   | 870      | 12,719    | 13,589  | 1.69     | 193,144   | 208,803   | 3         | 208,806    | 208,806  | 201,167   | 209,673   | 12,722    | 222,395   |         |
| Mar         | 2     | 1      | 1        | 2      | 1.00   | 8,150   | 886      | 12,966    | 13,852  | 1.70     | 194,688   | 210,535   | 3         | 210,538    | 210,538  | 202,838   | 211,421   | 12,969    | 224,390   | 1.11    |
| Apr         |       |        |          |        |        |         |          |           |         |          |           |           |           |            |          |           |           |           |           |         |
| May         |       |        |          |        |        |         |          |           |         |          |           |           |           |            |          |           |           |           |           |         |
| Jun         |       |        |          |        |        |         |          |           |         |          |           |           |           |            |          |           |           |           |           |         |
| SFY20 TOTAL | 30    | 11     | 20       | 31     |        | 70,740  | 7,528    | 111,351   | 118,879 |          | 1,745,104 | 1,888,516 | 18        | -,000,     |          | 1,815,844 | 1,896,044 | 111,369   | 2,007,413 |         |
| SFY20 AVG   | 3     | 1      | 2        | 3      | 1.03   | 7,860   | 836      | 12,372    | 13,209  | 1.68     | 193,900   | 209,835   | 2         | 209,837    | 209,837  | 201,760   | 210,672   | 12,374    | 223,046   | 1.11    |

|             |         | 1       | 1 WITH PE | E- 13   |        |        | СН     | 1 WITH PE | - 11    |        |           | CA        | WITH PE - | 13        |        |
|-------------|---------|---------|-----------|---------|--------|--------|--------|-----------|---------|--------|-----------|-----------|-----------|-----------|--------|
|             | AID     | AID     | AID       | AID     | AID    | AID    | AID    | AID       | AID     | AID    | AID       | AID       | AID       | AID       | AID    |
|             | CODE    | CODE    | CODE      | CODE    | CODE   | CODE   | CODE   | CODE      | CODE    | CODE   | CODE      | CODE      | CODE      | CODE      | CODE   |
|             | AM1     | AM1     | AM1       | AM1     | AM1    | CH1    | CH1    | CH1       | CH1     | CH1    | CA        | CA        | CA        | CA        | CA     |
|             | TOTAL   | ADULT   | CHILD     |         | FAMILY | TOTAL  | ADULT  | CHILD     | TOTAL   | FAMILY | TOTAL     | ADULT     | CHILD     | TOTAL     | FAMILY |
| MONTH       | CASES   | RECIPS  | RECIPS    | RECIPS  | SIZE   | CASES  | RECIPS | RECIPS    | RECIPS  | SIZE   | CASES     | RECIPS    | RECIPS    | RECIPS    | SIZE   |
| Jul 19      | 49,182  | 58,988  | 0         | 58,988  | 1.20   | 7,749  | 801    | 12,197    | 12,998  | 1.68   | 144,336   | 150,737   | 0         | 150,737   | 1.04   |
| Aug         | 49,082  | 58,837  | 0         | 58,837  | 1.20   | 7,748  | 806    | 12,177    | 12,983  | 1.68   | 144,365   | 150,729   | 1         | 150,730   | 1.04   |
| Sep         | 48,895  | 58,611  | 0         | 58,611  | 1.20   | 7,691  | 792    | 12,071    | 12,863  | 1.67   | 144,513   | 150,862   | 1         | 150,863   | 1.04   |
| Oct         | 48,916  | 58,588  | 0         | 58,588  | 1.20   | 7,747  | 820    | 12,101    | 12,921  | 1.67   | 144,897   | 151,183   | 2         | 151,185   | 1.04   |
| Nov         | 48,530  | 58,090  | 1         | 58,091  | 1.20   | 7,788  | 840    | 12,187    | 13,027  | 1.67   | 144,043   | 150,301   | 1         | 150,302   | 1.04   |
| Dec         | 48,426  | 58,000  | 1         | 58,001  | 1.20   | 7,832  | 840    | 12,325    | 13,165  | 1.68   | 144,510   | 150,793   | 2         | 150,795   | 1.04   |
| Jan 20      | 48,519  | 58,071  | 1         | 58,072  | 1.20   | 7,987  | 864    | 12,591    | 13,455  | 1.68   | 144,701   | 150,970   | 2         | 150,972   | 1.04   |
| Feb         | 48,176  | 57,621  | 1         | 57,622  | 1.20   | 8,020  | 869    | 12,717    | 13,586  | 1.69   | 144,338   | 150,543   | 2         | 150,545   | 1.04   |
| Mar         | 48,489  | 58,031  | 1         | 58,032  | 1.20   | 8,148  | 885    | 12,965    | 13,850  | 1.70   | 145,600   | 151,895   | 2         | 151,897   | 1.04   |
| Apr         |         |         |           |         |        |        |        |           |         |        |           |           |           |           |        |
| May         |         |         |           |         |        |        |        |           |         |        |           |           |           |           |        |
| Jun         |         |         |           |         |        |        |        |           |         |        |           |           |           |           |        |
| SFY20 TOTAL | 438,215 | 524,837 | 5         | 524,842 |        | 70,710 | 7,517  | 111,331   | 118,848 |        | 1,301,303 | 1,358,013 | 13        | 1,358,026 |        |
| SFY20 AVG   | 48,691  | 58,315  | 1         | 58,316  | 1.20   | 7,857  | 835    | 12,370    | 13,205  | 1.68   | 144,589   | 150,890   | 1         | 150,892   | 1      |

K:\BUDGET\R&S\Caseload by Aid Code\DWSS Secondary
PE = PRESUMPTIVE MED-21b SOURCES:

### PRESUMPTIVE ELIGIBILITY CASELOAD HISTORY AID CODES; AM, AMI, CH, CHI, CHP\*, CA STATE FISCAL YEAR 2020

|             |       |        | AM - 12 |        |        |       |        | AM1 - 13 |        |        |       |        | CH - 12 |        |        |       |        | CH1 - 11 |        |        |
|-------------|-------|--------|---------|--------|--------|-------|--------|----------|--------|--------|-------|--------|---------|--------|--------|-------|--------|----------|--------|--------|
|             | AID   | AID    | AID     | AID    | AID    | AID   | AID    | AID      | AID    | AID    | AID   | AID    | AID     | AID    | AID    | AID   | AID    | AID      | AID    | AID    |
|             | CODE  | CODE   | CODE    | CODE   | CODE   | CODE  | CODE   | CODE     | CODE   | CODE   | CODE  | CODE   | CODE    | CODE   | CODE   | CODE  | CODE   | CODE     | CODE   | CODE   |
|             | AM    | AM     | AM      | AM     | AM     | AM1   | AM1    | AM1      | AM1    | AM1    | СН    | СН     | СН      | СН     | СН     | CH1   | CH1    | CH1      | CH1    | CH1    |
|             | TOTAL |        | CHILD   |        | FAMILY | TOTAL |        | CHILD    |        | FAMILY | TOTAL | ADULT  | CHILD   |        | FAMILY | TOTAL | ADULT  | CHILD    |        | FAMILY |
|             | CASES | RECIPS | RECIPS  | RECIPS | SIZE   | CASES | RECIPS | RECIPS   | RECIPS | SIZE   | CASES | RECIPS | RECIPS  | RECIPS | SIZE   | CASES | RECIPS | RECIPS   | RECIPS | SIZE   |
| Jul 19      |       |        |         |        |        |       |        |          |        |        |       |        |         |        |        |       |        |          |        |        |
| Aug         |       |        |         |        |        |       |        |          |        |        |       |        |         |        |        |       |        |          |        |        |
| Sep         |       |        |         |        |        |       |        |          |        |        |       |        |         |        |        |       |        |          |        |        |
| Oct         |       |        |         |        |        |       |        |          |        |        |       |        |         |        |        |       |        |          |        |        |
| Nov         |       |        |         |        |        |       |        |          |        |        |       |        |         |        |        |       |        |          |        |        |
| Dec         |       |        |         |        |        |       |        |          |        |        |       |        |         |        |        |       |        |          |        |        |
| Jan 20      |       |        |         |        |        |       |        |          |        |        |       |        |         |        |        |       |        |          |        |        |
| Feb         |       |        |         |        |        |       |        |          |        |        |       |        |         |        |        |       |        |          |        |        |
| Mar         |       |        |         |        |        |       |        |          |        |        |       |        |         |        |        |       |        |          |        |        |
| Apr         |       |        |         |        |        |       |        |          |        |        |       |        |         |        |        |       |        |          |        |        |
| May         |       |        |         |        |        |       |        |          |        |        |       |        |         |        |        |       |        |          |        |        |
| Jun         |       |        |         |        |        |       |        |          |        |        |       |        |         |        |        |       |        |          |        |        |
| SFY20 TOTAL |       |        |         |        |        |       |        |          |        |        |       |        |         |        |        |       |        |          |        |        |
| SFY20 AVG   |       |        |         |        |        |       |        |          |        |        |       |        |         |        |        |       |        |          |        |        |
|             |       |        |         |        |        |       |        |          |        |        |       |        |         |        |        |       |        |          |        |        |

|             |       |        | CHP - 12 |        |        |       | TOTAL  | CH (CH + C | (HP) - 12 |        |       |        | CA - 13 |        |        | TOT   | TAL PRES | UMPTIVE ! | ELIGIBIL | ITY    |
|-------------|-------|--------|----------|--------|--------|-------|--------|------------|-----------|--------|-------|--------|---------|--------|--------|-------|----------|-----------|----------|--------|
|             | AID   | AID    | AID      | AID    | AID    | TOT   | TOT    | TOT        | TOT       | TOT    | AID   | AID    | AID     | AID    | AID    |       |          |           |          |        |
|             | CODE  | CODE   | CODE     | CODE   | CODE   | CH    | CH     | CHILD      | CH        | CH     | CODE  | CODE   | CODE    | CODE   | CODE   | TOT   | TOT      | TOT       | TOT      | TOT    |
|             | CHP   | CHP    | CHP      | CHP    | CHP    | 11    | 11     | 11         | 11        | 11     | CA    | CA     | CA      | CA     | CA     | PE    | PE       | PE        | PE       | PE     |
|             | TOTAL | ADULT  | CHILD    | TOTAL  | FAMILY | TOTAL | ADULT  | CHILD      | TOTAL     | FAMILY | TOTAL | ADULT  | CHILD   | TOTAL  | FAMILY | TOTAL | ADULT    | CHILD     | TOTAL    | FAMILY |
| MONTH       | CASES | RECIPS | RECIPS   | RECIPS | SIZE   | CASES | RECIPS | RECIPS     | RECIPS    | SIZE   | CASES | RECIPS | RECIPS  | RECIPS | SIZE   | CASES | RECIPS   | RECIPS    | RECIPS   | SIZE   |
| Jul 19      |       |        |          |        |        |       |        |            |           |        |       |        |         |        |        |       |          |           |          |        |
| Aug         |       |        |          |        |        |       |        |            |           |        |       |        |         |        |        |       |          |           |          |        |
| Sep         |       |        |          |        |        |       |        |            |           |        |       |        |         |        |        |       |          |           |          |        |
| Oct         |       |        |          |        |        |       |        |            |           |        |       |        |         |        |        |       |          |           |          |        |
| Nov         |       |        |          |        |        |       |        |            |           |        |       |        |         |        |        |       |          |           |          |        |
| Dec         |       |        |          |        |        |       |        |            |           |        |       |        |         |        |        |       |          |           |          |        |
| Jan 20      |       |        |          |        |        |       |        |            |           |        |       |        |         |        |        |       |          |           |          |        |
| Feb         |       |        |          |        |        |       |        |            |           |        |       |        |         |        |        |       |          |           |          |        |
| Mar         |       |        |          |        |        |       |        |            |           |        |       |        |         |        |        |       |          |           |          |        |
| Apr         |       |        |          |        |        |       |        |            |           |        |       |        |         |        |        |       |          |           |          |        |
| May         |       |        |          |        |        |       |        |            |           |        |       |        |         |        |        |       |          |           |          |        |
| Jun         |       |        |          |        |        |       |        |            |           |        |       |        |         |        |        |       |          |           |          |        |
| SFY20 TOTAL |       |        |          |        |        |       |        |            |           |        |       |        |         |        |        |       |          |           |          |        |
| SFY20 AVG   |       |        |          |        |        |       |        |            |           |        |       |        |         |        |        |       |          |           |          |        |

SOURCE:

NOTE: \*NOTE:

XXXXXX MONTHLY PE RECIPIENTS REPORT (CASE COUNT IS 1 FOR 1 RECIPIENT).
PROGRAM DOES NOT START UNTIL DECEMBER 2014.
"CHP" IS NOT AN AID CODE AND INCLUDED FOR TRACKING PURPOSES ONLY; SIGNIFIES PREGNANT WOMEN AND IS ADDED TO "CH"

#### TOTAL TANF CASH CASELOAD HISTORY

#### AID CODES: TN, TN1, TN2, CON, COK, COA, COS, TP, TL, SG

#### STATE FISCAL YEAR 2020

| (1) (2)     |       | (3)                            |        |        |        | (4)                            |         |         |        | (5)     |         |         |      | (6)                              |                 |       |      | (7)                                |                  |       |      | (8)     |       |       |
|-------------|-------|--------------------------------|--------|--------|--------|--------------------------------|---------|---------|--------|---------|---------|---------|------|----------------------------------|-----------------|-------|------|------------------------------------|------------------|-------|------|---------|-------|-------|
|             | 1     | GROSS GI<br>PAID WITH<br>HOUSI | PUBLIC |        |        | GROSS G<br>PAID WI<br>PUBLIC H | THOUT   |         |        | TOTAL O |         |         |      | GRA<br>CANCELL<br>WITH P<br>HOUS | ATIONS<br>UBLIC |       |      | GRAD<br>CANCELL<br>WITHOUT<br>HOUS | ATIONS<br>PUBLIC |       |      | TOTAL C |       |       |
| MONTH       | CASE  | ADULT                          | CHILD  | RECIP  | CASE   | ADULT                          | CHILD   | RECIP   | CASE   | ADULT   | CHILD   | RECIP   | CASE | ADULT                            | CHILD           | RECIP | CASE | ADULT                              | CHILD            | RECIP | CASE | ADULT   | CHILD | RECIP |
| Jul 19      | 1,043 | 429                            | 2,008  | 2,437  | 7,335  | 4,733                          | 13,767  | 18,500  | 8,378  | 5,162   | 15,775  | 20,937  | 0    | 0                                | 0               | 0     | 0    | 0                                  | 0                | 0     | 0    | 0       | 0     | 0     |
| Aug         | 1,003 | 400                            | 1,937  | 2,337  | 7,199  | 4,664                          | 13,534  | 18,198  | 8,202  | 5,064   | 15,471  | 20,535  | 0    | 0                                | 0               | 0     | 0    | 0                                  | 0                | 0     | 0    | 0       | 0     | 0     |
| Sep         | 994   | 405                            | 1,869  | 2,274  | 7,244  | 4,743                          | 13,686  | 18,429  | 8,238  | 5,148   | 15,555  | 20,703  | 0    | 0                                | 0               | 0     | 0    | 0                                  | 0                | 0     | 0    | 0       | 0     | 0     |
| Oct         | 1,018 | 419                            | 1,920  | 2,339  | 7,492  | 4,960                          | 14,180  | 19,140  | 8,510  | 5,379   | 16,100  | 21,479  | 0    | 0                                | 0               | 0     | 0    | 0                                  | 0                | 0     | 0    | 0       | 0     | 0     |
| Nov         | 970   | 378                            | 1,811  | 2,189  | 7,137  | 4,684                          | 13,478  | 18,162  | 8,107  | 5,062   | 15,289  | 20,351  | 0    | 0                                | 0               | 0     | 0    | 0                                  | 0                | 0     | 0    | 0       | 0     | 0     |
| Dec         | 936   | 368                            | 1,768  | 2,136  | 6,953  | 4,567                          | 13,123  | 17,690  | 7,889  | 4,935   | 14,891  | 19,826  | 0    | 0                                | 0               | 0     | 0    | 0                                  | 0                | 0     | 0    | 0       | 0     | 0     |
| Jan 20      | 960   | 393                            | 1,807  | 2,200  | 7,264  | 4,805                          | 13,598  | 18,403  | 8,224  | 5,198   | 15,405  | 20,603  | 0    | 0                                | 0               | 0     | 0    | 0                                  | 0                | 0     | 0    | 0       | 0     | 0     |
| Feb         | 968   | 393                            | 1,830  | 2,223  | 7,010  | 4,672                          | 13,060  | 17,732  | 7,978  | 5,065   | 14,890  | 19,955  | 0    | 0                                | 0               | 0     | 0    | 0                                  | 0                | 0     | 0    | 0       | 0     | 0     |
| Mar         | 987   | 410                            | 1,801  | 2,211  | 7,097  | 4,813                          | 13,215  | 18,028  | 8,084  | 5,223   | 15,016  | 20,239  | 0    | 0                                | 0               | 0     | 0    | 0                                  | 0                | 0     | 0    | 0       | 0     | 0     |
| Apr         |       |                                |        |        |        |                                |         |         |        |         |         |         |      |                                  |                 |       |      |                                    |                  |       |      |         |       |       |
| May         |       |                                |        |        |        |                                |         |         |        |         |         |         |      |                                  |                 |       |      |                                    |                  |       |      |         |       |       |
| Jun         |       |                                |        |        |        |                                |         |         |        |         |         |         |      |                                  |                 |       |      |                                    |                  |       |      |         |       |       |
| SFY20 TOTAL | 8,879 | 3,595                          | 16,751 | 20,346 | 64,731 | 42,641                         | 121,641 | 164,282 | 73,610 | 46,236  | 138,392 | 184,628 | 0    | 0                                | 0               | 0     | 0    | 0                                  | 0                | 0     | 0    | 0       | 0     | 0     |
| SFY20 AVG   | 987   | 399                            | 1,861  | 2,261  | 7,192  | 4,738                          | 13,516  | 18,254  | 8,179  | 5,137   | 15,377  | 20,514  | 0    | 0                                | 0               | 0     | 0    | 0                                  | 0                | 0     | 0    | 0       | 0     | 0     |

|             |       | (9)                         |        |        |        | (10)                        |         |         |        | (11)     |         |         | (12) |
|-------------|-------|-----------------------------|--------|--------|--------|-----------------------------|---------|---------|--------|----------|---------|---------|------|
|             |       | NET GRAN<br>WITH PI<br>HOUS | UBLIC  |        |        | NET GRAN<br>WITHOUT<br>HOUS | PUBLIC  |         |        | NET GRAN | TS PAID |         | AVG  |
|             |       |                             |        |        |        |                             |         |         |        |          |         |         | FAM  |
| MONTH       | CASE  | ADULT                       | CHILD  | RECIP  | CASE   | ADULT                       | CHILD   | RECIP   | CASE   | ADULT    | CHILD   | RECIP   | SIZE |
| Jul 19      | 1,043 | 429                         | 2,008  | 2,437  | 7,335  | 4,733                       | 13,767  | 18,500  | 8,378  | 5,162    | 15,775  | 20,937  | 2.50 |
| Aug         | 1,003 | 400                         | 1,937  | 2,337  | 7,199  | 4,664                       | 13,534  | 18,198  | 8,202  | 5,064    | 15,471  | 20,535  | 2.50 |
| Sep         | 994   | 405                         | 1,869  | 2,274  | 7,244  | 4,743                       | 13,686  | 18,429  | 8,238  | 5,148    | 15,555  | 20,703  | 2.51 |
| Oct         | 1,018 | 419                         | 1,920  | 2,339  | 7,492  | 4,960                       | 14,180  | 19,140  | 8,510  | 5,379    | 16,100  | 21,479  | 2.52 |
| Nov         | 970   | 378                         | 1,811  | 2,189  | 7,137  | 4,684                       | 13,478  | 18,162  | 8,107  | 5,062    | 15,289  | 20,351  | 2.51 |
| Dec         | 936   | 368                         | 1,768  | 2,136  | 6,953  | 4,567                       | 13,123  | 17,690  | 7,889  | 4,935    | 14,891  | 19,826  | 2.51 |
| Jan 20      | 960   | 393                         | 1,807  | 2,200  | 7,264  | 4,805                       | 13,598  | 18,403  | 8,224  | 5,198    | 15,405  | 20,603  | 2.51 |
| Feb         | 968   | 393                         | 1,830  | 2,223  | 7,010  | 4,672                       | 13,060  | 17,732  | 7,978  | 5,065    | 14,890  | 19,955  | 2.50 |
| Mar         | 987   | 410                         | 1,801  | 2,211  | 7,097  | 4,813                       | 13,215  | 18,028  | 8,084  | 5,223    | 15,016  | 20,239  | 2.50 |
| Apr         |       |                             |        |        |        |                             |         |         |        |          |         |         |      |
| May         |       |                             |        |        |        |                             |         |         |        |          |         |         |      |
| Jun         |       |                             |        |        |        |                             |         |         |        |          |         |         |      |
| SFY20 TOTAL | 8,879 | 3,595                       | 16,751 | 20,346 | 64,731 | 42,641                      | 121,641 | 164,282 | 73,610 | 46,236   | 138,392 | 184,628 |      |
| SFY20 AVG   | 987   | 399                         | 1,861  | 2,261  | 7,192  | 4,738                       | 13,516  | 18,254  | 8,179  | 5,137    | 15,377  | 20,514  | 2.51 |

SOURCES: INDIVIDUAL PAGES FOR EACH TANF CASH AID CODE.

#### TOTAL TANF CASH CASELOAD HISTORY

#### AID CODES: TN, TN1, TN2, CON, COK, COA, COS, TP, TL, SG

#### STATE FISCAL YEAR 2020

|             | (13)           | (14)            | (15)            | (16)           | (17)           | (18)          | (19)           | (20)            | (21)            | (22)       | (23)       | (24)       | (25)       |
|-------------|----------------|-----------------|-----------------|----------------|----------------|---------------|----------------|-----------------|-----------------|------------|------------|------------|------------|
|             | GROSS TOTAL    | GROSS TOTAL     | GROSS           | TOTAL          | TOTAL          | ()            | NET TOTAL      | NET TOTAL       | NET             | AVG        | AVG        | AVG        | AVG        |
|             | GRANTS PAID    | GRANTS PAID     | TOTAL           | CANCELLATIONS  | CANCELLATIONS  |               | GRANTS PAID    | GRANTS PAID     | TOTAL           | GRANT      | GRANT      | GRANT      | GRANT      |
|             | WITH PUBLIC    | WITHOUT PUBLIC  | GRANTS          | WITH           | WITHOUT        | TOTAL         | WITH PUBLIC    | WITHOUT PUBLIC  | GRANTS          | PER RECIP  | PER RECIP  | PER        | PER        |
| MONTH       | HOUSING        | HOUSING         | PAID            | PUBLIC HOUSING | PUBLIC HOUSING | CANCELLATIONS | HOUSING        | HOUSING         | PAID            | WITH PH    | W/O PH     | RECIP      | FAMILY     |
| Jul 19      | \$353,410.00   | \$2,379,193.00  | \$2,732,603.00  | \$0.00         | \$0.00         | \$0.00        | \$353,410.00   | \$2,379,193.00  | \$2,732,603.00  | \$145.02   | \$128.61   | \$130.52   | \$326.16   |
| Aug         | \$343,267.00   | \$2,385,600.00  | \$2,728,867.00  | \$0.00         | \$0.00         | \$0.00        | \$343,267.00   | \$2,385,600.00  | \$2,728,867.00  | \$146.88   | \$131.09   | \$132.89   | \$332.71   |
| Sep         | \$334,501.00   | \$2,418,575.00  | \$2,753,076.00  | \$0.00         | \$0.00         | \$0.00        | \$334,501.00   | \$2,418,575.00  | \$2,753,076.00  | \$147.10   | \$131.24   | \$132.98   | \$334.19   |
| Oct         | \$337,092.00   | \$2,441,619.00  | \$2,778,711.00  | \$0.00         | \$0.00         | \$0.00        | \$337,092.00   | \$2,441,619.00  | \$2,778,711.00  | \$144.12   | \$127.57   | \$129.37   | \$326.52   |
| Nov         | \$331,236.00   | \$2,381,974.00  | \$2,713,210.00  | \$0.00         | \$0.00         | \$0.00        | \$331,236.00   | \$2,381,974.00  | \$2,713,210.00  | \$151.32   | \$131.15   | \$133.32   | \$334.67   |
| Dec         | \$323,669.00   | \$2,340,513.00  | \$2,664,182.00  | \$0.00         | \$0.00         | \$0.00        | \$323,669.00   | \$2,340,513.00  | \$2,664,182.00  | \$151.53   | \$132.31   | \$134.38   | \$337.71   |
| Jan 20      | \$322,329.00   | \$2,355,869.00  | \$2,678,198.00  | \$0.00         | \$0.00         | \$0.00        | \$322,329.00   | \$2,355,869.00  | \$2,678,198.00  | \$146.51   | \$128.02   | \$129.99   | \$325.66   |
| Feb         | \$329,132.00   | \$2,334,805.00  | \$2,663,937.00  | \$0.00         | \$0.00         | \$0.00        | \$329,132.00   | \$2,334,805.00  | \$2,663,937.00  | \$148.06   | \$131.67   | \$133.50   | \$333.91   |
| Mar         | \$326,160.00   | \$2,316,337.00  | \$2,642,497.00  | \$0.00         | \$0.00         | \$0.00        | \$326,160.00   | \$2,316,337.00  | \$2,642,497.00  | \$147.52   | \$128.49   | \$130.56   | \$326.88   |
| Apr         |                |                 |                 |                |                |               |                |                 |                 |            |            |            |            |
| May         |                |                 |                 |                |                |               |                |                 |                 |            |            |            |            |
| Jun         |                |                 |                 |                |                |               |                |                 |                 |            |            |            |            |
| SFY20 TOTAL | \$3,000,796.00 | \$21,354,485.00 | \$24,355,281.00 | \$0.00         | \$0.00         | \$0.00        | \$3,000,796.00 | \$21,354,485.00 | \$24,355,281.00 | \$1,328.05 | \$1,170.13 | \$1,187.50 | \$2,978.42 |
| SFY20 AVG   | \$333,421.78   | \$2,372,720.56  | \$2,706,142.33  | \$0.00         | \$0.00         | \$0.00        | \$333,421.78   | \$2,372,720.56  | \$2,706,142.33  | \$147.56   | \$130.01   | \$131.94   | \$330.94   |

NOTE: ALL NON-CASH AID CODE PAYMENTS ARE ADDED TO COLUMN # 4 & 7 & 14.

SOURCES: AFR18A FOR CASES, RECIPIENTS & EXPENDITURES. AFR10A FOR CANCELLATIONS.

K:\BUDGET\R&S\Caseload by Aid Code\DWSS Secondary

#### TOTAL TANF CASH, ADULT MED (PREVIOUSLY TANF MED), ACA & PRESUMPTIVE MED CASELOAD HISTORY

### TANF CASH AID CODES: COA, COK, CON, COS, SG, TL, TN, TN1, TN2, TP - NOT MED ELIGIBLE STATE FISCAL YEAR 2020

|           |        |        | (1)      |         |         |         | (2)      |         |           |           | (3)     |           |           |           | (4)     |           |           |           | (5)       |            |      |       |      |       |
|-----------|--------|--------|----------|---------|---------|---------|----------|---------|-----------|-----------|---------|-----------|-----------|-----------|---------|-----------|-----------|-----------|-----------|------------|------|-------|------|-------|
|           | TOTAL  |        | CASH CA  | ASES &  | тот     | AL ADU  | LT MEDIO | CAID    | то        | TAL ACA   | MEDICA  | ID        | TOTAL     | ADULT M   |         | MED       | TOTAL     | OF ADUI   | T MEDIC   | AID &      |      |       |      | ADULT |
|           |        | RECIP  | TENIS    |         |         |         |          |         |           |           |         |           |           |           |         |           | ACA MED   | ICAID WI  | TH PWC (  | w/o Retro) | TANF | ADULT | ACA  | MED   |
|           | (NOT ! | MEDICA | AID ELIC | GIBLE)  |         |         |          |         |           |           |         |           |           |           |         |           |           | R&S USI   | E ONLY)   |            | CASH | MED   | MED  | & ACA |
|           | CASE . | ADULT  | CHILD    | RECIP   | CASE    | ADULT   | CHILD    | RECIP   | CASE      | ADULT     | CHILD   | RECIP     | CASE      | ADULT     | CHILD   | RECIP     | CASE      | ADULT     | CHILD     | RECIP      | AFS  | AFS   | AFS  | AFS   |
| Jul 19    | 8,378  | 5,162  | 15,775   | 20,937  | 47,961  | 51,364  | 5,406    | 56,770  | 201,926   | 211,189   | 12,199  | 223,388   | 249,887   | 262,553   | 17,605  | 280,158   | 375,711   | 281,984   | 249,600   | 531,584    | 2.50 | 1.18  | 1.11 | 1.12  |
| Aug       | 8,202  | 5,064  | 15,471   | 20,535  | 47,938  | 51,233  | 5,399    | 56,632  | 201,811   | 210,991   | 12,180  | 223,171   | 249,749   | 262,224   | 17,579  | 279,803   | 375,684   | 281,910   | 249,553   | 531,463    | 2.50 | 1.18  | 1.11 | 1.12  |
| Sep       | 8,238  | 5,148  | 15,555   | 20,703  | 47,875  | 51,118  | 5,464    | 56,582  | 201,715   | 210,885   | 12,076  | 222,961   | 249,590   | 262,003   | 17,540  | 279,543   | 375,231   | 281,713   | 249,106   | 530,819    | 2.51 | 1.18  | 1.11 | 1.12  |
| Oct       | 8,510  | 5,379  | 16,100   | 21,479  | 47,648  | 50,830  | 5,488    | 56,318  | 202,184   | 211,217   | 12,106  | 223,323   | 249,832   | 262,047   | 17,594  | 279,641   | 375,132   | 281,704   | 248,325   | 530,029    | 2.52 | 1.18  | 1.10 | 1.12  |
| Nov       | 8,107  | 5,062  | 15,289   | 20,351  | 47,010  | 50,093  | 5,383    | 55,476  | 200,957   | 209,841   | 12,190  | 222,031   | 247,967   | 259,934   | 17,573  | 277,507   | 372,008   | 279,124   | 246,036   | 525,160    | 2.51 | 1.18  | 1.10 | 1.12  |
| Dec       | 7,889  | 4,935  | 14,891   | 19,826  | 46,996  | 50,038  | 5,374    | 55,412  | 201,404   | 210,278   | 12,330  | 222,608   | 248,400   | 260,316   | 17,704  | 278,020   | 372,190   | 279,390   | 245,814   | 525,204    | 2.51 | 1.18  | 1.11 | 1.12  |
| Jan 20    | 8,224  | 5,198  | 15,405   | 20,603  | 46,952  | 49,977  | 5,456    | 55,433  | 201,842   | 210,549   | 12,597  | 223,146   | 248,794   | 260,526   | 18,053  | 278,579   | 372,616   | 279,615   | 245,858   | 525,473    | 2.51 | 1.18  | 1.11 | 1.12  |
| Feb       | 7,978  | 5,065  | 14,890   | 19,955  | 47,043  | 50,085  | 5,410    | 55,495  | 201,167   | 209,673   | 12,722  | 222,395   | 248,210   | 259,758   | 18,132  | 277,890   | 371,577   | 278,753   | 244,891   | 523,644    | 2.50 | 1.18  | 1.11 | 1.12  |
| Mar       | 8,084  | 5,223  | 15,016   | 20,239  | 47,503  | 50,574  | 5,516    | 56,090  | 202,838   | 211,421   | 12,969  | 224,390   | 250,341   | 261,995   | 18,485  | 280,480   | 373,697   | 280,977   | 244,937   | 525,914    | 2.50 | 1.18  | 1.11 | 1.12  |
| Apr       |        |        |          |         |         |         |          |         |           |           |         |           |           |           |         |           |           |           |           |            |      |       |      |       |
| May       |        |        |          |         |         |         |          |         |           |           |         |           |           |           |         |           |           |           |           |            |      |       |      |       |
| Jun       |        |        |          |         |         |         |          |         |           |           |         |           |           |           |         |           |           |           |           |            |      |       |      |       |
| SFY20 AVG | 73,610 | 46,236 | 138,392  | 184,628 | 426,926 | 455,312 | 48,896   | 504,208 | 1,815,844 | 1,896,044 | 111,369 | 2,007,413 | 2,242,770 | 2,351,356 | 160,265 | 2,511,621 | 3,363,846 | 2,525,170 | 2,224,120 | 4,749,290  |      |       |      |       |
| SFY20 AVG | 8,179  | 5,137  | 15,377   | 20,514  | 47,436  | 50,590  | 5,433    | 56,023  | 201,760   | 210,672   | 12,374  | 223,046   | 249,197   | 261,262   | 17,807  | 279,069   | 373,761   | 280,574   | 247,124   | 527,699    | 2.51 | 1.18  | 1.11 | 1.12  |

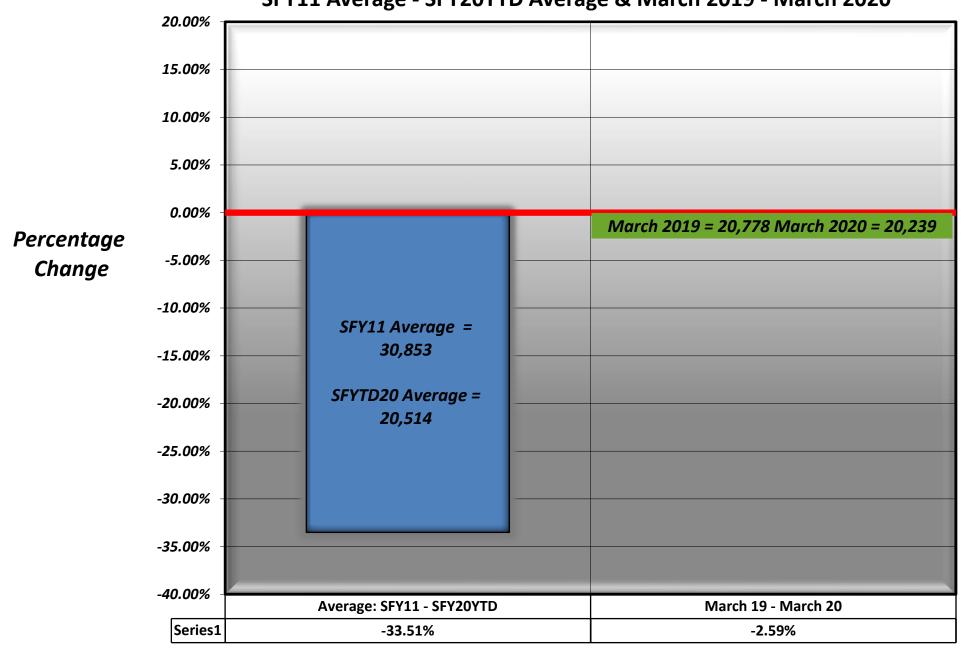
SOURCES: INDIVIDUAL PAGES FOR EACH TANF CASH AND MEDICAID ONLY AID CODE.

\*NOTE: CASH AID CODES HAVE A DUAL AID CODE FOR TANF MED.

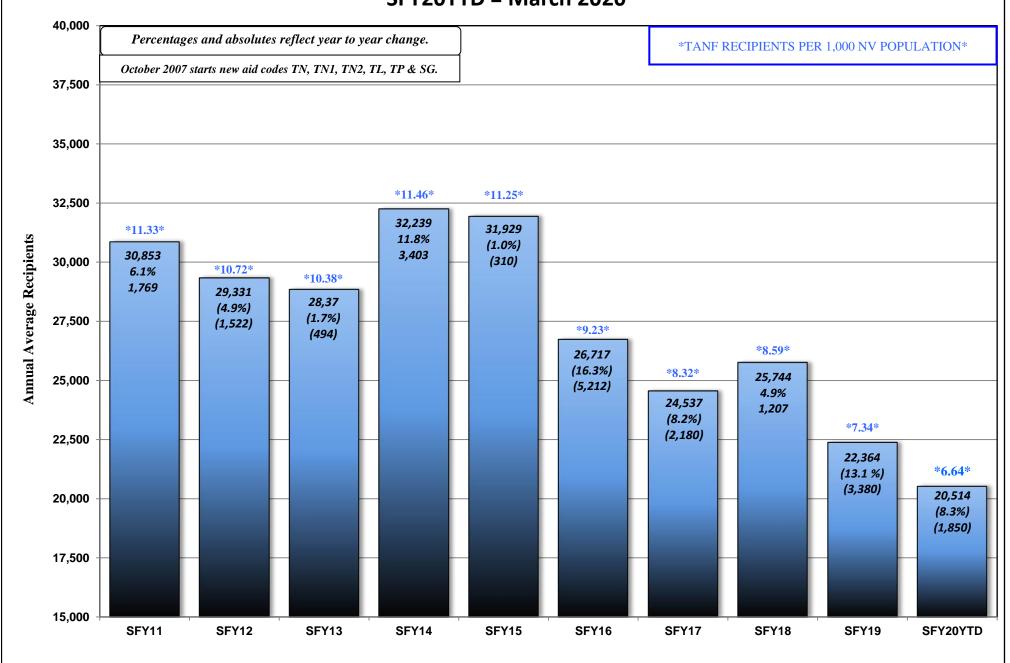
TANF MED RENAMED "ADULT MED" DUE TO CHANGES MADE BY THE AFFORDABLE HEALTH CARE ACT (ACA).

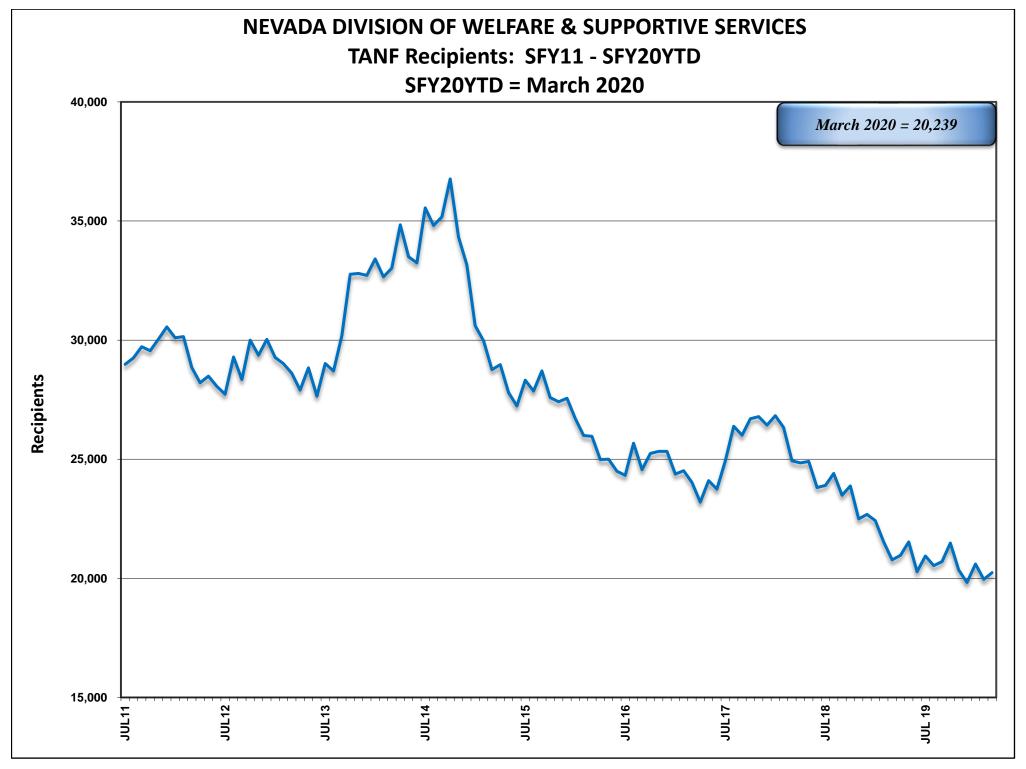
<sup>&</sup>quot;Presumptive Eligibility" aid codes are a combination of Adult Med and ACA Med aid codes. See page 21b for breakout.

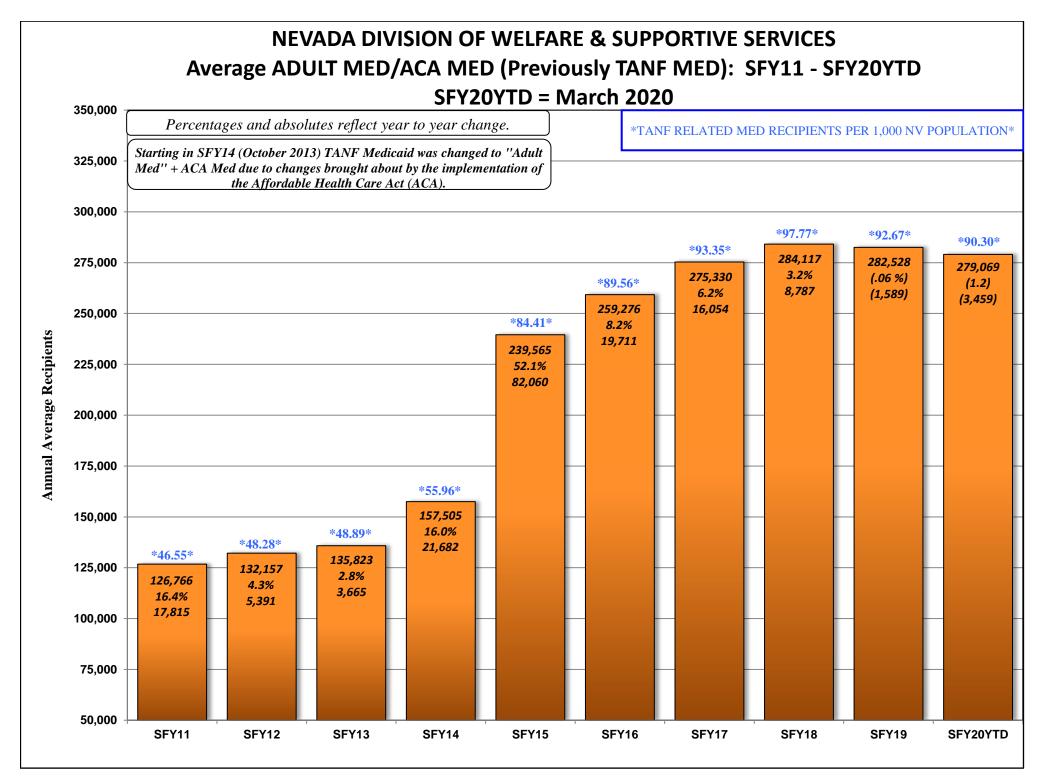
## NEVADA DIVISION OF WELFARE & SUPPORTIVE SERVICES TANF Recipients Percentage Change SFY11 Average - SFY20YTD Average & March 2019 - March 2020



## NEVADA DIVISION OF WELFARE & SUPPORTIVE SERVICES Average TANF Recipients: SFY11 - SFY20YTD SFY20YTD = March 2020







#### PREGNANT WOMAN AND CHILDREN (PWC) CASELOAD HISTORY

#### AID CODE: CH

#### **STATE FISCAL YEAR 2020**

|           | (1)       | (2)     | (3)       | (4) TOTAL  | (5) AVERAGE FAMILY |
|-----------|-----------|---------|-----------|------------|--------------------|
| MONTH     | CASES     | ADULTS  | CHILDREN  | RECIPIENTS | SIZE               |
| Jul 19    | 125,824   | 19,431  | 231,995   | 251,426    | 2.00               |
| Aug       | 125,935   | 19,686  | 231,974   | 251,660    | 2.00               |
| Sep       | 125,641   | 19,710  | 231,566   | 251,276    | 2.00               |
| Oct       | 125,300   | 19,657  | 230,731   | 250,388    | 2.00               |
| Nov       | 124,041   | 19,190  | 228,463   | 247,653    | 2.00               |
| Dec       | 123,790   | 19,074  | 228,110   | 247,184    | 2.00               |
| Jan 20    | 123,822   | 19,089  | 227,805   | 246,894    | 1.99               |
| Feb       | 123,367   | 18,995  | 226,759   | 245,754    | 1.99               |
| Mar       | 123,356   | 18,982  | 226,452   | 245,434    | 1.99               |
| Apr       |           |         |           |            |                    |
| May       |           |         |           |            |                    |
| Jun       |           |         |           |            |                    |
| SFY20 TOT | 1,121,076 | 173,814 | 2,063,855 | 2,237,669  |                    |
| SFY20 AVG | 124,564   | 19,313  | 229,317   | 248,630    | 2.00               |

Note: Pregnant Women and Children (PWC) previously known as CHAP.

Sources: (1) DWSS Secondary spreadsheet, Cases Tab - Aid Code CH Cases.

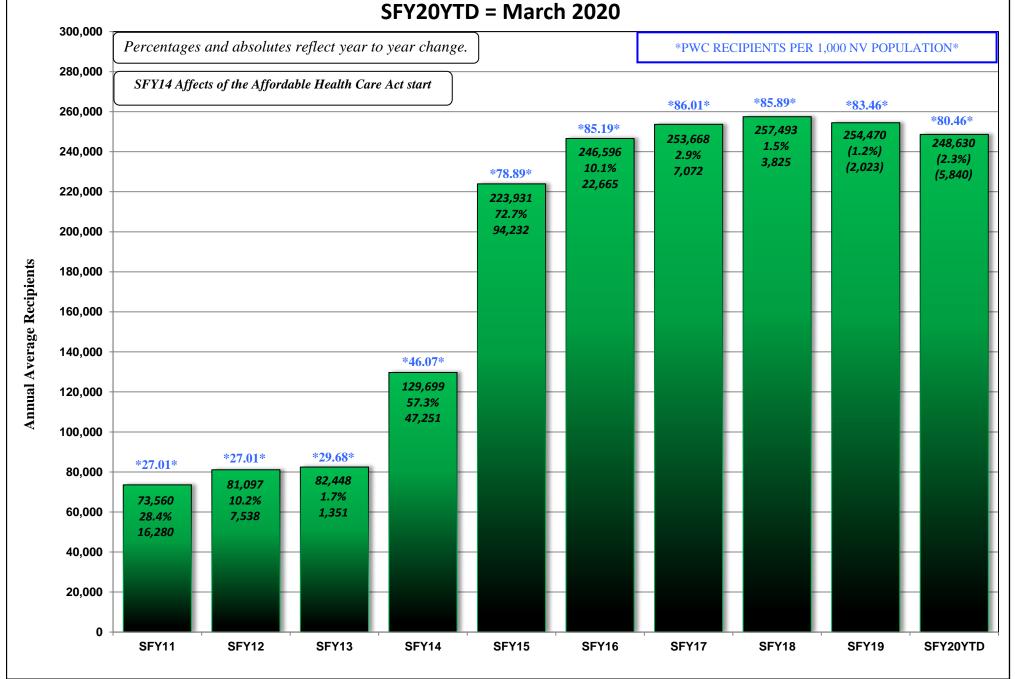
(2) DWSS Secondary spreadsheet, Adults Tab - Aid Code CH Adults.

(3) DWSS Secondary spreadsheet, Children Tab - Aid Code CH Children.

(4) Column (2) + Column (3).

(5) Column 4/Column 1.

## NEVADA DIVISION OF WELFARE & SUPPORTIVE SERVICES Average PWC Recipients: SFY11 - SFY20YTD SFY20YTD = March 2020



#### AGED CASELOAD HISTORY

#### AID CODES: EM1, SI1, WB1, SS1, IN1, AD1, PK1, PR1, SU1, GC1, WS1, WW1

#### STATE FISCAL YEAR 2020

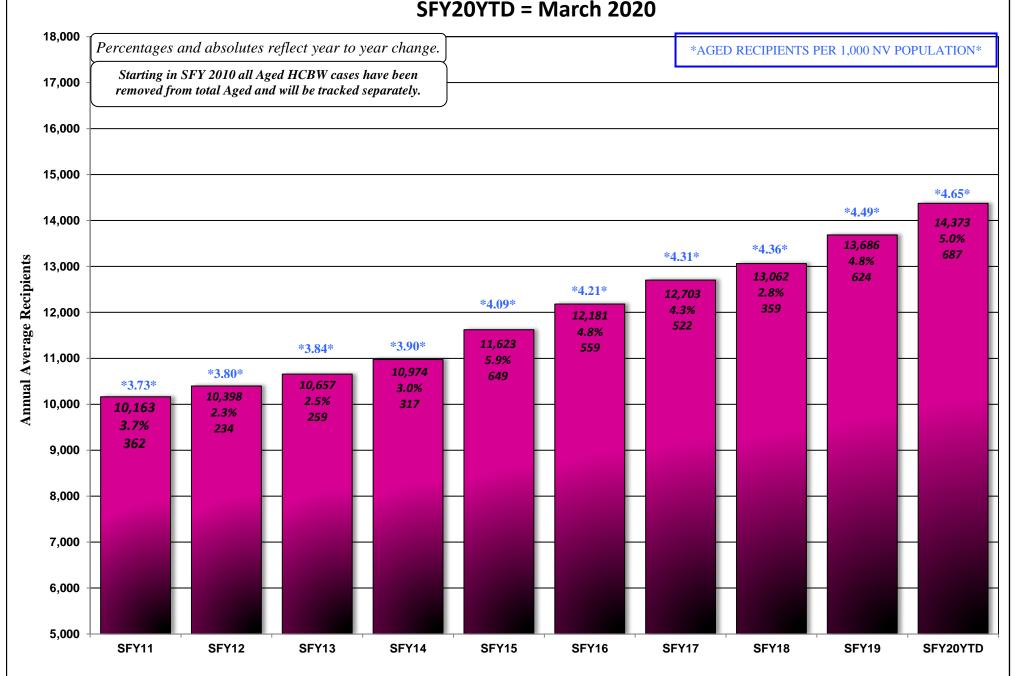
|           | (1)     | (2)    | (3)      | (4)   | (5)      | (6)*   |
|-----------|---------|--------|----------|-------|----------|--------|
|           |         |        |          |       | Total    | DWSS   |
|           | Tot XIX | Inst   | Non-Inst | AGCF  | Non-Inst | HCBW   |
| Month     | Cases   | Cases  | Cases    | Cases | Cases    | Cases  |
| Jul 19    | 14,030  | 1,345  | 12,668   | 17    | 12,685   | 2,617  |
| Aug       | 14,075  | 1,346  | 12,712   | 17    | 12,729   | 2,614  |
| Sep       | 14,169  | 1,338  | 12,815   | 16    | 12,831   | 2,608  |
| Oct       | 14,366  | 1,368  | 12,982   | 16    | 12,998   | 2,593  |
| Nov       | 14,441  | 1,366  | 13,060   | 15    | 13,075   | 2,565  |
| Dec       | 14,517  | 1,363  | 13,140   | 14    | 13,154   | 2,581  |
| Jan 20    | 14,552  | 1,358  | 13,181   | 13    | 13,194   | 2,567  |
| Feb       | 14,583  | 1,380  | 13,190   | 13    | 13,203   | 2,563  |
| Mar       | 14,626  | 1,438  | 13,175   | 13    | 13,188   | 2,709  |
| Apr       |         |        |          |       |          |        |
| May       |         |        |          |       |          |        |
| Jun       |         |        |          |       |          |        |
| SFY20 TOT | 129,359 | 12,302 | 116,923  | 134   | 117,057  | 23,417 |
| SFY20 AVG | 14,373  | 1,367  | 12,991   | 15    | 13,006   | 2,602  |

#### Sources:

- $(1) DWSS \ Secondary \ spreadsheet, Cases \ tab: Total \ Cases \ for \ Aid \ codes \ EM1, SI1, WB1, SS1, IN1, AD1, PK1, SU1, GC1, WS1.$ 
  - -Total of Columns 2, 3 & 4.
- (2) DWSS Secondary spreadsheet, Cases tab: Aid Codes SI1, SS1, WB1
- (3) DWSS Secondary spreadsheet, Cases tab: Total Cases for Aid codes AD1, EM1, IN1, PK1, PR1, SU1, WS1.
- (4) DWSS Secondary spreadsheet, Cases tab: Total Cases for Aid codes GC1.
- (5) Total of Columns 3 & 4.
- (6) DWSS Secondary spreadsheet, Cases tab: Aid codes AL1, HC1, HD1, HG1, HR1.

\*Note: HCBW cases are included for information purposes only and are NOT included in Total XIX Cases

# NEVADA DIVISION OF WELFARE & SUPPORTIVE SERVICES Average Aged Recipients: SFY11 - SFY20YTD SFY20YTD = March 2020



#### **BLIND CASELOAD HISTORY**

#### AID CODES: EM3, SI3, WB3, SS3, IN3, AD3, KB3, PK3, SU3, GC3, WW3, WS3

#### STATE FISCAL YEAR 2020

|           | (1)       | (2)   | (3)      | (4)   | (5)      | (6)*  |
|-----------|-----------|-------|----------|-------|----------|-------|
|           |           |       |          |       | Total    | DWSS  |
|           | Total XIX | Inst  | Non-Inst | AGCF  | Non-Inst | HCBW  |
| Month     | Cases     | Cases | Cases    | Cases | Cases    | Cases |
| Jul 19    | 347       | 10    | 337      | 0     | 337      | 43    |
| Aug       | 339       | 10    | 329      | 0     | 329      | 46    |
| Sep       | 348       | 10    | 338      | 0     | 338      | 48    |
| Oct       | 355       | 10    | 345      | 0     | 345      | 51    |
| Nov       | 351       | 11    | 340      | 0     | 340      | 53    |
| Dec       | 352       | 10    | 342      | 0     | 342      | 54    |
| Jan 20    | 351       | 11    | 340      | 0     | 340      | 54    |
| Feb       | 350       | 10    | 340      | 0     | 340      | 56    |
| Mar       | 347       | 11    | 336      | 0     | 336      | 55    |
| Apr       |           |       |          |       |          |       |
| May       |           |       |          |       |          |       |
| Jun       |           |       |          |       |          |       |
| SFY20 TOT | 3,140     | 93    | 3,047    | 0     | 3,047    | 460   |
| SFY20 AVG | 349       | 10    | 339      | 0     | 339      | 51    |

#### Sources:

- (1) DWSS Secondary spreadsheet, Cases tab: Total Cases for Aid Codes EM3, SI3, WB3, SS3, IN3, AD3, KB3, PK3, SU3, GC3.
  - -Total of columns 2, 3 & 4.
- (2) DWSS Secondary spreadsheet, Cases tab: Total Cases for Aid Codes SI3, SS3, WB3
- (3) DWSS Secondary spreadsheet, Cases tab: Total Cases for Aid codes AD3, EM3, IN3, KB3, PK3, SU3, WS3, WW3.
- (4) DWSS Secondary spreadsheet, Cases tab: Total Cases for Aid codes GC3.
- (5) Total of Columns 3 & 4.
- (6) DWSS Secondary spreadsheet, Cases tab: Total Cases for Aid codes HD3, HG3, HR3.

\*Note: HCBW cases are included for information purposes only and are NOT included in Total XIX Cases

#### **DISABLED CASELOAD HISTORY**

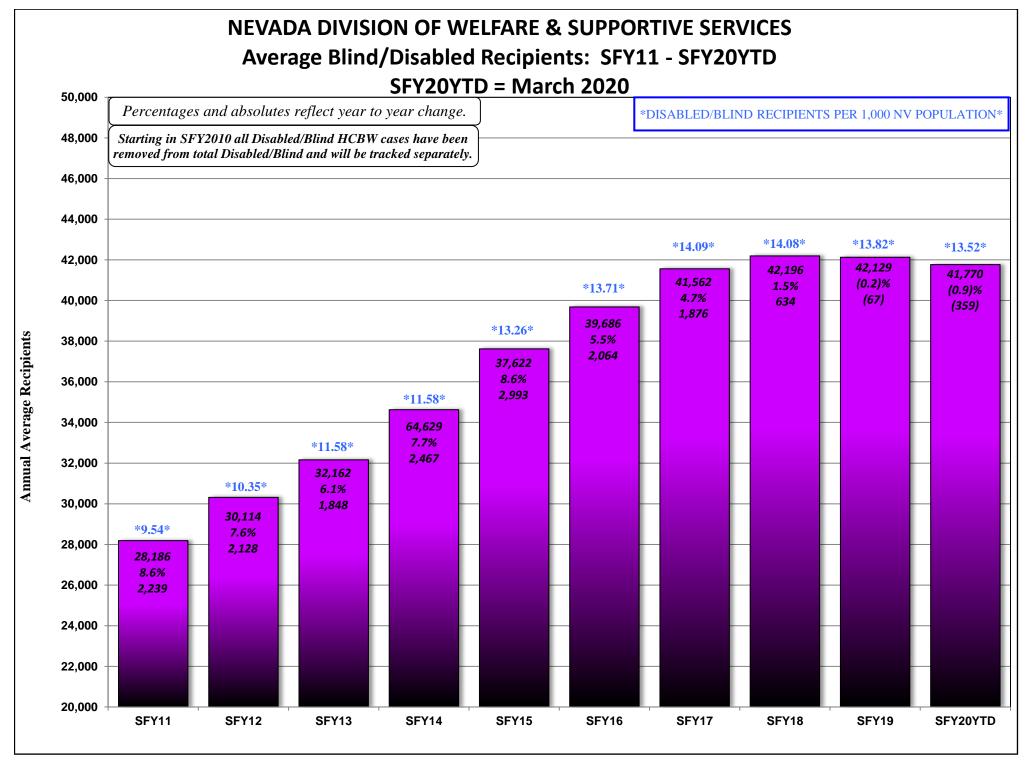
## AID CODES: EM9, QD9, SI9, WB9, SS9, IN9, AD9, KB9, PR9, PK9, SU9, WS9, WW9 STATE FISCAL YEAR 2020

|           | (1)       | (2)   | (3)      | (4)   | (5)      | (6)*   |
|-----------|-----------|-------|----------|-------|----------|--------|
|           |           |       |          |       | Total    | DWSS   |
|           | Total XIX | Inst  | Non-Inst | AGCF  | Non-Inst | HCBW   |
| Month     | Cases     | Cases | Cases    | Cases | Cases    | Cases  |
| Jul 19    | 41,509    | 806   | 40,694   | 9     | 40,703   | 2,903  |
| Aug       | 41,420    | 800   | 40,612   | 8     | 40,620   | 2,917  |
| Sep       | 41,510    | 804   | 40,698   | 8     | 40,706   | 2,957  |
| Oct       | 41,544    | 810   | 40,727   | 7     | 40,734   | 2,968  |
| Nov       | 41,501    | 815   | 40,678   | 8     | 40,686   | 2,980  |
| Dec       | 41,529    | 831   | 40,692   | 6     | 40,698   | 2,989  |
| Jan 20    | 41,358    | 847   | 40,505   | 6     | 40,511   | 3,025  |
| Feb       | 41,314    | 871   | 40,437   | 6     | 40,443   | 3,043  |
| Mar       | 41,101    | 844   | 40,252   | 5     | 40,257   | 3,100  |
| Apr       |           |       |          |       |          |        |
| May       |           |       |          |       |          |        |
| Jun       |           |       |          |       |          |        |
| SFY20 TOT | 372,786   | 7,428 | 365,295  | 63    | 365,358  | 26,882 |
| SFY20 AVG | 41,421    | 825   | 40,588   | 7     | 40,595   | 2,987  |

#### Sources:

- (1) DWSS Secondary spreadsheet, Cases tab: Total Cases for Aid Codes EM9, QD9, SI9, WB9, SS9, IN9, AD9, KB9, PK9, PR9, SU9, WS9, WW9 -(includes OBRAS). Total of columns 2, 3 & 4
- (2) DWSS Secondary spreadsheet, Cases tab: Total Cases for Aid Codes SI9, SS9, WB9
- (3) DWSS Secondary spreadsheet, Cases tab: Total Cases for Aid codes AD9, EM9, IN9, KB9, PK9, PR9, QD9, SU9, WS9, WW9.
- (4) DWSS Secondary spreadsheet, Cases tab: Total Cases for Aid codes GC9.
- (5) Total of Columns 3 & 4.
- (6) DWSS Secondary spreadsheet, Cases tab:Total Cases for Aid codes HD9, HR9.

\*Note: HCBW cases are included for information purposes only and are NOT included in Total XIX Cases



#### MAABD CASELOAD HISTORY

#### INCLUDES ALL AGED, BLIND, DISABLED AID CODES

#### **STATE FISCAL YEAR 2020**

|           | (1)       | (2)    | (3)      | (4)   | (5)      | (6)*   |
|-----------|-----------|--------|----------|-------|----------|--------|
|           |           |        |          |       | Total    | DWSS   |
|           | Total XIX | Inst   | Non-Inst | AGCF  | Non-Inst | HCBW   |
| Month     | Cases     | Cases  | Cases    | Cases | Cases    | Cases  |
| Jul 19    | 55,886    | 2,161  | 53,699   | 26    | 53,725   | 5,563  |
| Aug       | 55,834    | 2,156  | 53,653   | 25    | 53,678   | 5,577  |
| Sep       | 56,027    | 2,152  | 53,851   | 24    | 53,875   | 5,613  |
| Oct       | 56,265    | 2,188  | 54,054   | 23    | 54,077   | 5,612  |
| Nov       | 56,293    | 2,192  | 54,078   | 23    | 54,101   | 5,598  |
| Dec       | 56,398    | 2,204  | 54,174   | 20    | 54,194   | 5,624  |
| Jan 20    | 56,261    | 2,216  | 54,026   | 19    | 54,045   | 5,646  |
| Feb       | 56,247    | 2,261  | 53,967   | 19    | 53,986   | 5,662  |
| Mar       | 56,074    | 2,293  | 53,763   | 18    | 53,781   | 5,864  |
| Apr       |           |        |          |       |          |        |
| May       |           |        |          |       |          |        |
| Jun       |           |        |          |       |          |        |
| SFY20 TOT | 505,285   | 19,823 | 485,265  | 197   | 485,462  | 50,759 |
| SFY20 AVG | 56,143    | 2,203  | 53,918   | 22    | 53,940   | 5,640  |

Sources: Sum of Aged, Blind & Disabled Reports

\*Note: HCBW cases are included for information purposes only and are NOT included in Total XIX Cases.

#### HOME & COMMUNITY BASED WAIVER (HCBW) CASELOAD HISTORY

#### AID CODES: HD1, HD3, HD9, HC1, HG1, HG3, AL1, HR1, HR3, HR9

#### **STATE FISCAL YEAR 2020**

|           | DWSS<br>WIN   | DHCFP<br>WIN | DWSS<br>HCBW - FE  | DHCFP<br>HCBW - FE | DWSS<br>IID      | DHCFP<br>IID | DWSS   | DHCFP  |
|-----------|---------------|--------------|--------------------|--------------------|------------------|--------------|--------|--------|
|           |               |              | (Formerly CHIP)    | (Formerly CHIP)    | (Formerly MR/RC) | (Formerly    | HCBW   | HCBW   |
|           | HD1, HD3, HD9 |              | AL1, HC1, HG1, HG3 |                    | HR1, HR3, HR9    | MR/RC)       | TOTAL  | TOTAL  |
| Month     | Cases         | Cases        | Cases              | Cases              | Cases            | Cases        | Cases  | Cases  |
| Jul 19    | 859           | 854          | 2,366              | 2,279              | 2,338            | 2,330        | 5,563  | 5,463  |
| Aug       | 864           | 869          | 2,360              | 2,295              | 2,353            | 2,346        | 5,577  | 5,510  |
| Sep       | 881           | 876          | 2,353              | 2,286              | 2,379            | 2,346        | 5,613  | 5,508  |
| Oct       | 888           | 879          | 2,334              | 2,249              | 2,390            | 2,363        | 5,612  | 5,491  |
| Nov       | 891           | 885          | 2,303              | 2,248              | 2,404            | 2,384        | 5,598  | 5,517  |
| Dec       | 898           | 890          | 2,319              | 2,237              | 2,407            | 2,386        | 5,624  | 5,513  |
| Jan 20    | 913           | 893          | 2,304              | 2,218              | 2,429            | 2,422        | 5,646  | 5,533  |
| Feb       | 927           | 916          | 2,300              | 2,243              | 2,435            | 2,416        | 5,662  | 5,575  |
| Mar       | 975           | 904          | 2,444              | 2,226              | 2,445            | 2,427        | 5,864  | 5,557  |
| Apr       |               | 0            |                    | 0                  |                  | 0            |        | 0      |
| May       |               | 0            |                    | 0                  |                  | 0            |        | 0      |
| Jun       |               | 0            |                    | 0                  |                  | 0            |        | 0      |
| SFY20 TOT | 8,096         | 7,966        | 21,083             | 20,281             | 21,580           | 21,420       | 50,759 | 49,667 |
| SFY20 AVG | 900           | 885          | 2,343              | 2,253              | 2,398            | 2,380        | 5,640  | 5,519  |

NOTE: DHCFP HCBW CASES ARE PROVIDED BY DHCFP AND MAY HAVE UP TO A 2 TO 3 MONTH LAG.

NOTE: EFFECTIVE AUGUST 2014, THE AL WAIVER IS COMBINED WITH THE CHIP WAIVER

NOTE: EFFECTIVE MAY 2016 CHIP WAIVER WAS RENAMED TO HCBW-FE (HOME AND COMMUNITY BASED WAIVER FOR THE FRAIL ELDERLY)

NOTE: DWSS HCBW CASES ARE FROM AFR56A MONTHLY AID CODE REPORT FOR THE CURRENT MONTH.

DWSS SOURCE: AFR56A, Total Cases for Aid Codes HD1, HD3, HD9, HC1, HG1, HG3, AL1, HR1, HR3, HR9.

DHCFP SOURCE: Monthly HCBW report from DHCFP.

**WIN** = Persons with Physical Disabilities

**HCBW-FE** (Formerly CHIP) = Home and Community Based Waiver for the Frail Elderly

**IID** (Formerly MR/RC) = Individuals with Intellectual Disabilities

### QUALIFIED MEDICARE BENEFICIARY (QMB) CASELOAD HISTORY

#### AID CODES: QM1, QM3 & QM9

#### **STATE FISCAL YEAR 2020**

|           | Aged        | Blind       | Disabled    | MAABD   |
|-----------|-------------|-------------|-------------|---------|
| Month     | Cases (QM1) | Cases (QM3) | Cases (QM9) | Cases   |
| Jul 19    | 15,152      | 48          | 10,742      | 25,942  |
| Aug       | 15,122      | 52          | 10,683      | 25,857  |
| Sep       | 15,338      | 50          | 10,591      | 25,979  |
| Oct       | 15,423      | 46          | 10,474      | 25,943  |
| Nov       | 15,698      | 42          | 10,414      | 26,154  |
| Dec       | 15,746      | 41          | 10,318      | 26,105  |
| Jan 20    | 15,890      | 43          | 10,274      | 26,207  |
| Feb       | 16,123      | 46          | 10,306      | 26,475  |
| Mar       | 16,244      | 44          | 10,238      | 26,526  |
| Apr       |             |             |             |         |
| May       |             |             |             |         |
| Jun       |             |             |             |         |
| SFY20 TOT | 140,736     | 412         | 94,040      | 235,188 |
| SFY20 AVG | 15,637      | 46          | 10,449      | 26,132  |

SOURCES: DWSS Secondary spreadsheet, Cases tab - Total Cases for Aid Codes QM1, QM3, QM9.

NOTES: 1. QMB income level is 100% of poverty.

#### SPECIAL LOW-INCOME MEDICARE BENEFICIARY (SLMB) CASELOAD HISTORY

#### $AID\ CODES:\ QI1,\ QI3,\ QI9,\ SL1,\ SL3,\ SL9$

#### STATE FISCAL YEAR 2020

|           | QI1    | QI3   | Q19      | QI     | SLMB       | SLMB        | SLMB           | SLMB    |
|-----------|--------|-------|----------|--------|------------|-------------|----------------|---------|
|           | Aged   | Blind | Disabled | MAABD  | Aged (SL1) | Blind (SL3) | Disabled (SL9) | MAABD   |
| Month     | Cases  | Cases | Cases    | Cases  | Cases      | Cases       | Cases          | Cases   |
| Jul 19    | 3,665  | 12    | 2,746    | 6,423  | 6,018      | 27          | 5,133          | 11,178  |
| Aug       | 3,681  | 14    | 2,703    | 6,398  | 6,045      | 27          | 5,116          | 11,188  |
| Sep       | 3,676  | 14    | 2,688    | 6,378  | 6,102      | 27          | 5,114          | 11,243  |
| Oct       | 3,685  | 14    | 2,680    | 6,379  | 6,174      | 29          | 5,099          | 11,302  |
| Nov       | 3,732  | 15    | 2,664    | 6,411  | 6,229      | 30          | 5,066          | 11,325  |
| Dec       | 3,790  | 15    | 2,657    | 6,462  | 6,319      | 32          | 5,036          | 11,387  |
| Jan 20    | 3,832  | 14    | 2,682    | 6,528  | 6,409      | 32          | 5,047          | 11,488  |
| Feb       | 3,852  | 13    | 2,695    | 6,560  | 6,489      | 32          | 5,063          | 11,584  |
| Mar       | 3,870  | 13    | 2,672    | 6,555  | 6,487      | 31          | 5,020          | 11,538  |
| Apr       |        |       |          |        |            |             |                |         |
| May       |        |       |          |        |            |             |                |         |
| Jun       |        |       |          |        |            |             |                |         |
| SFY20 TOT | 33,783 | 124   | 24,187   | 58,094 | 56,272     | 267         | 45,694         | 102,233 |
| SFY20 AVG | 3,754  | 14    | 2,687    | 6,455  | 6,252      | 30          | 5,077          | 11,359  |

|           | SLMB/QI | SLMB/QI | SLMB/QI  | SLMB/QI |
|-----------|---------|---------|----------|---------|
|           | Aged    | Blind   | Disabled | MAABD   |
| Month     | Cases   | Cases   | Cases    | Cases   |
| Jul 19    | 9,683   | 39      | 7,879    | 17,601  |
| Aug       | 9,726   | 41      | 7,819    | 17,586  |
| Sep       | 9,778   | 41      | 7,802    | 17,621  |
| Oct       | 9,859   | 43      | 7,779    | 17,681  |
| Nov       | 9,961   | 45      | 7,730    | 17,736  |
| Dec       | 10,109  | 47      | 7,693    | 17,849  |
| Jan 20    | 10,241  | 46      | 7,729    | 18,016  |
| Feb       | 10,341  | 45      | 7,758    | 18,144  |
| Mar       | 10,357  | 44      | 7,692    | 18,093  |
| Apr       |         |         |          |         |
| May       |         |         |          |         |
| Jun       |         |         |          |         |
| SFY20 TOT | 90,055  | 391     | 69,881   | 160,327 |
| SFY20 AVG | 10,006  | 43      | 7,765    | 17,814  |

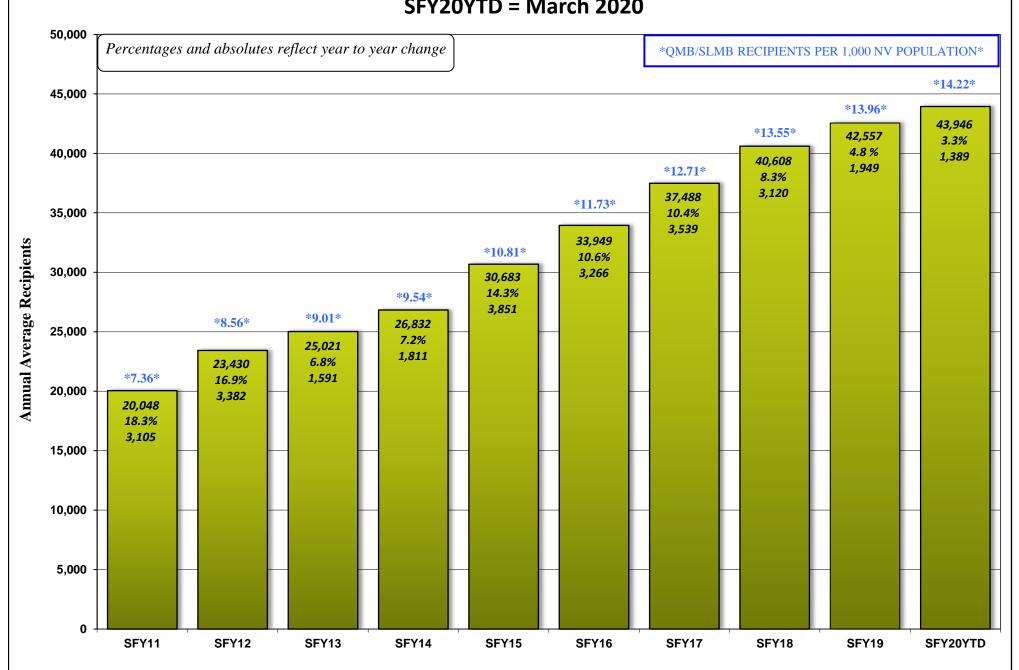
QI Source: DWSS Secondary spreadsheet, Cases tab - Total cases for Aid Codes QI1, QI3, QI9 NOTE: QI income level is 120% - 135% of poverty. Part B Premium only.

SLMB Source: DWSS Secondary spreadsheet, Cases Tab - Total Cases for Aid Codes SL1, SL3,SL9
(OBRA counted in Disabled)

NOTE: SLMB income level is 100% - 120% of poverty. Part B

Premium only.

# NEVADA DIVISION OF WELFARE & SUPPORTIVE SERVICES Average QMB & SLMB Recipients: SFY11 - SFY20YTD SFY20YTD = March 2020



## HEALTH INSURANCE WORK ADVANCEMENT PROGRAM (HIWA) CASELOAD HISTORY AID CODE: WY9

#### **STATE FISCAL YEAR 2020**

|           | HIWA (WY9) |
|-----------|------------|
| Month     | Cases      |
| Jul 19    | 4          |
| Aug       | 4          |
| Sep       | 4          |
| Oct       | 4          |
| Nov       | 4          |
| Dec       | 3          |
| Jan 20    | 3          |
| Feb       | 3          |
| Mar       | 2          |
| Apr       |            |
| May       |            |
| Jun       |            |
| SFY20 TOT | 31         |
| SFY20 AVG | 3          |

SOURCES: DWSS Secondary spreadsheet, Cases tab - Total Cases for Aid Code WY9.

#### **COUNTY MATCH CASELOAD HISTORY**

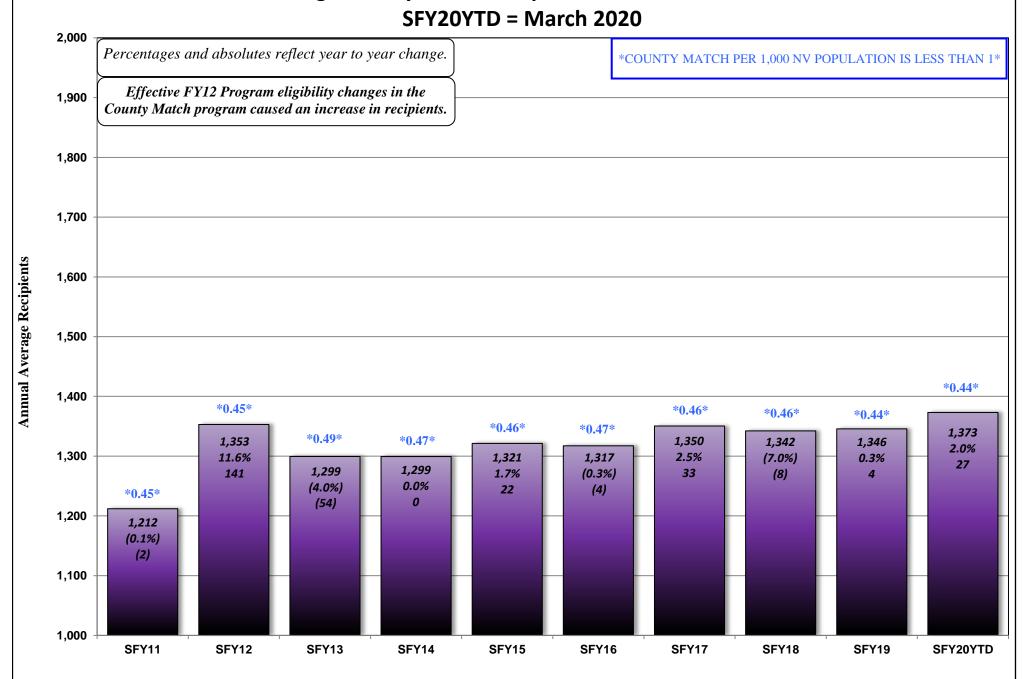
### AID CODES: CM1, CM3 & CM9

#### STATE FISCAL YEAR 2020

|           | Aged        | Blind       | Disabled    | MAABD  |
|-----------|-------------|-------------|-------------|--------|
| Month     | Cases (CM1) | Cases (CM3) | Cases (CM9) | Cases  |
| Jul 19    | 1,094       | 2           | 250         | 1,346  |
| Aug       | 1,098       | 2           | 250         | 1,350  |
| Sep       | 1,114       | 2           | 247         | 1,363  |
| Oct       | 1,137       | 2           | 241         | 1,380  |
| Nov       | 1,120       | 2           | 241         | 1,363  |
| Dec       | 1,126       | 2           | 245         | 1,373  |
| Jan 20    | 1,147       | 2           | 243         | 1,392  |
| Feb       | 1,136       | 2           | 242         | 1,380  |
| Mar       | 1,153       | 2           | 256         | 1,411  |
| Apr       |             |             |             |        |
| May       |             |             |             |        |
| Jun       |             |             |             |        |
| SFY20 TOT | 10,125      | 18          | 2,215       | 12,358 |
| SFY20 AVG | 1,125       | 2           | 246         | 1,373  |

Sources: DWSS Secondary spreadsheet, Cases tab: Total Cases for Aid Codes CM1, CM3, CM9.

# NEVADA DIVISION OF WELFARE & SUPPORTIVE SERVICES Average County Match Recipients: SFY11 - SFY20YTD SFY20YTD = March 2020



#### CHILD WELFARE CASELOAD HISTORY

#### AID CODES: 22, 26, 27, 52-59, 69, 60-68, 70, 72, 73, 75, 85 STATE FISCAL YEAR 2020

|           |          |          |              |                        |                      |     |                 |         | Non-XIX      |                 |
|-----------|----------|----------|--------------|------------------------|----------------------|-----|-----------------|---------|--------------|-----------------|
|           | Т        |          |              | Ţ                      | Title XIX Recipients |     | ı               |         | Recipients   |                 |
|           | Aid Code | Aid Code | Aid Code     | Total Aid Code         | DWSS Aid             | ROP | Tot Aid Code 61 | Tot CW  | Aid Codes    | Total Title XIX |
| Month     | 20s      | 50s      | 60s (not 61) | 20s, 50s & 60s (No 61) | Code 61 (No ROP)     | 85  | (Includes ROP)  | XIX     | 66, 68 + 70s | & Non-XIX       |
| Jul 19    | 25       | 7,962    | 3,700        | 11,687                 | 183                  | 95  | 278             | 11,965  | 46           | 12,011          |
| Aug       | 25       | 7,967    | 3,711        | 11,703                 | 179                  | 88  | 267             | 11,970  | 48           | 12,018          |
| Sep       | 27       | 8,085    | 3,632        | 11,744                 | 173                  | 90  | 263             | 12,007  | 46           | 12,053          |
| Oct       | 37       | 8,086    | 3,646        | 11,769                 | 164                  | 94  | 258             | 12,027  | 51           | 12,078          |
| Nov       | 32       | 8,181    | 3,635        | 11,848                 | 158                  | 93  | 251             | 12,099  | 53           | 12,152          |
| Dec       | 26       | 8,202    | 3,615        | 11,843                 | 159                  | 93  | 252             | 12,095  | 48           | 12,143          |
| Jan 20    | 47       | 8,210    | 3,690        | 11,947                 | 168                  | 96  | 264             | 12,211  | 50           | 12,261          |
| Feb       | 46       | 8,215    | 3,699        | 11,960                 | 154                  | 99  | 253             | 12,213  | 50           | 12,263          |
| Mar       | 43       | 8,197    | 3,735        | 11,975                 | 162                  | 105 | 267             | 12,242  | 49           | 12,291          |
| Apr       |          |          |              |                        |                      |     |                 |         |              | 0               |
| May       |          |          |              |                        |                      |     |                 |         |              | 0               |
| Jun       |          |          |              |                        |                      |     |                 |         |              | 0               |
| SFY20 TOT | 308      | 73,105   | 33,063       | 106,476                | 1,500                | 853 | 2,353           | 108,829 | 441          | 109,270         |
| SFY20 AVG | 34       | 8,123    | 3,674        | 11,831                 | 167                  | 95  | 261             | 12,092  | 49           | 12,141          |

Aid Code 20s = 22, 26, 27: Emergency

Aid Code 50s = 52 - 59, 69: IVE Eligibles

Aid Code 60s = 60, 62 - 65, 67: Foster Institutional Care

Aid Code 61 = Children Placed with Other Agencies

Aid Code 70s = 66, 68, 70, 72, 73, 75: Non-XIX

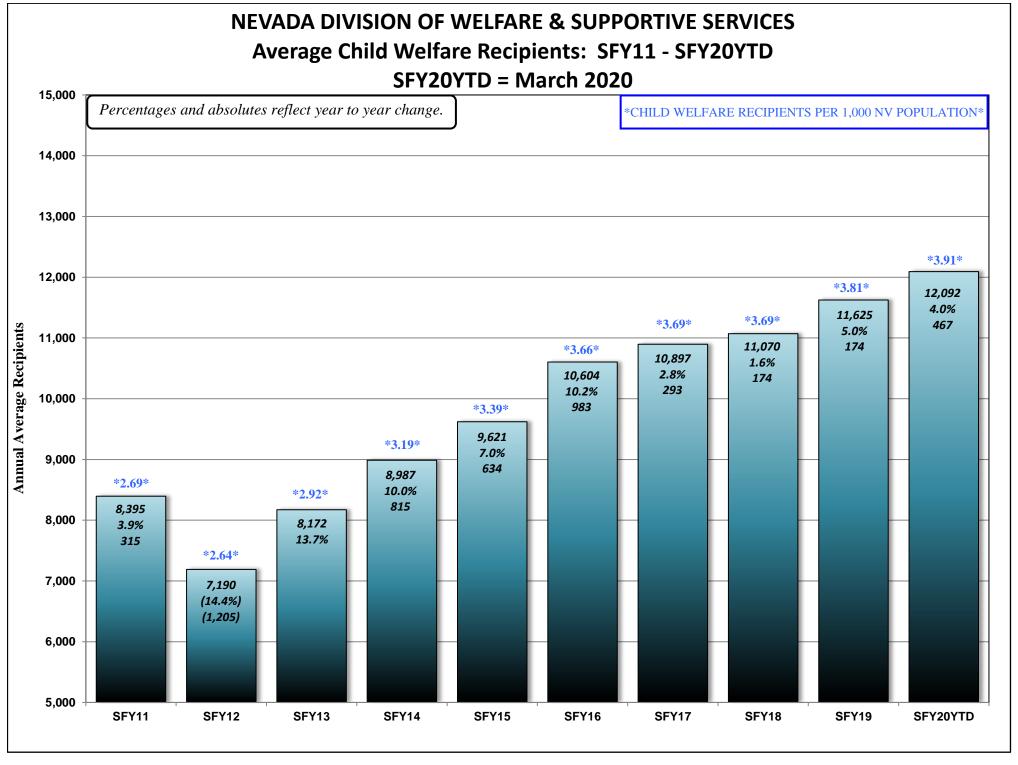
Rite of Passage (ROP 85) = AME96A Monthly Report

SOURCES: DHCFP Monthly Report WL80183A for all Aid Codes except 61 & ROP 85.

NOMADS AME96A (WNM00M30) for Aid Code 61 and ROP 85 (Rite-of-Passage).

DWSS Secondary spreadsheet, Total tab

NOTE: Total Title XIX & Non-XIX is for informational purposes only.



#### SUPPLEMENTAL NUTRITION ASSISTANCE PROGRAM (SNAP) CASELOAD HISTORY

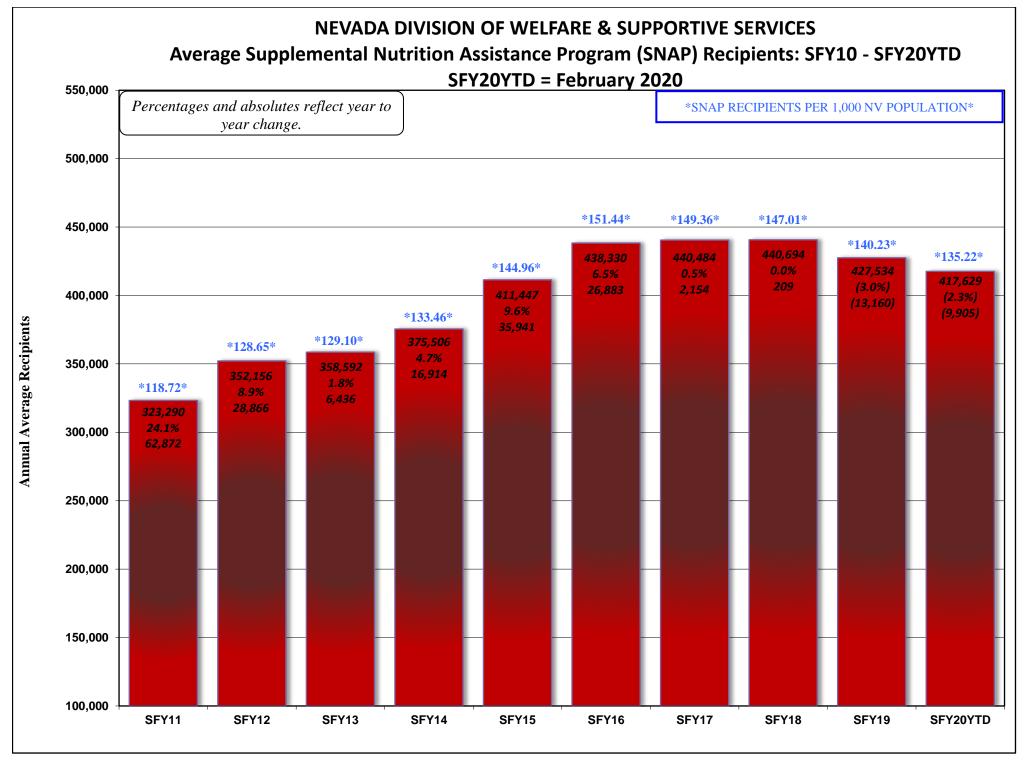
#### STATE FISCAL YEAR 2020

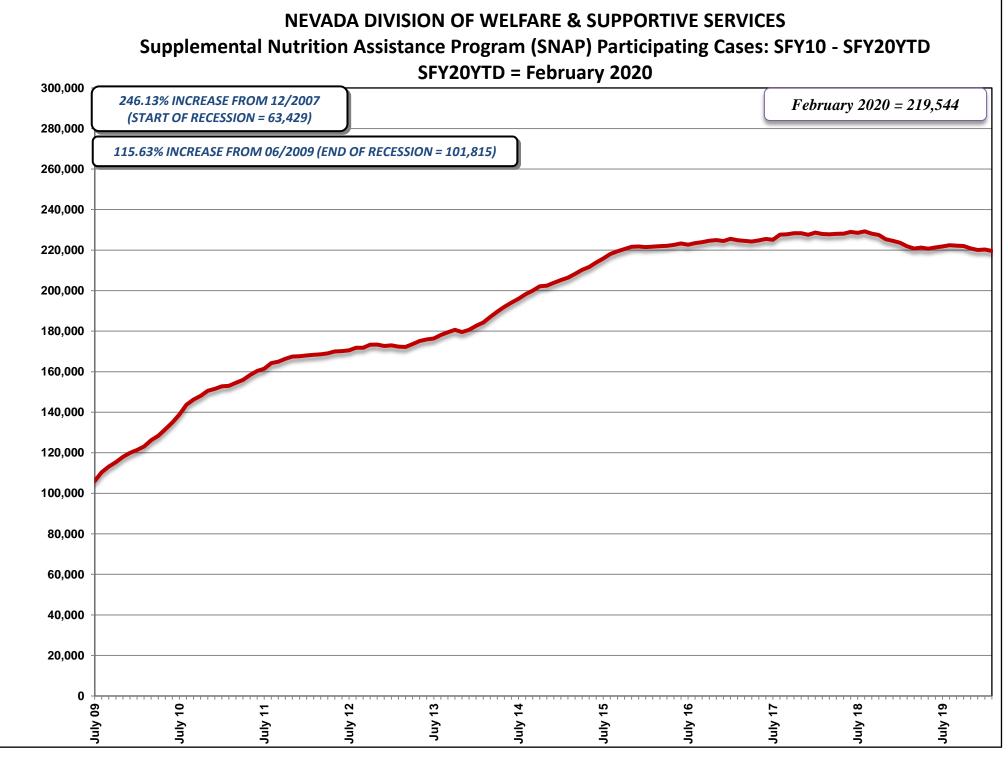
|           |         | (1)          |           |         | (2)         |           |         | (3)         |           | (4)  |             |       | (5)          | (6)      | (7)       |
|-----------|---------|--------------|-----------|---------|-------------|-----------|---------|-------------|-----------|------|-------------|-------|--------------|----------|-----------|
|           | AUT     | THORIZED CAS | SES       | PART    | TCIPATING C | ASES      | PARTIC  | IPATING REC | PIENTS    | AV   | G FAMILY SI | ZE    | DOLLAR       | AVG PER  | AVG PER   |
| Month     | PA      | NA           | TOTAL     | PA      | NA          | TOTAL     | PA      | NA          | TOTAL     | PA   | NA          | TOTAL | VALUE        | CASE     | RECIPIENT |
| Jul 19    | 29,345  | 191,511      | 220,856   | 29,525  | 192,294     | 221,819   | 39,017  | 381,726     | 420,743   | 1.32 | 1.99        | 1.90  | \$48,871,375 | \$220.32 | \$116.15  |
| Aug       | 29,476  | 191,862      | 221,338   | 29,557  | 192,855     | 222,412   | 39,103  | 382,378     | 421,481   | 1.32 | 1.98        | 1.90  | \$48,943,550 | \$220.06 | \$116.12  |
| Sep       | 29,656  | 191,248      | 220,904   | 29,720  | 192,496     | 222,216   | 39,516  | 381,499     | 421,015   | 1.33 | 1.98        | 1.89  | \$48,900,180 | \$220.06 | \$116.15  |
| Oct       | 29,789  | 190,817      | 220,606   | 30,057  | 191,974     | 222,031   | 39,799  | 380,033     | 419,832   | 1.32 | 1.98        | 1.89  | \$49,109,153 | \$221.18 | \$116.97  |
| Nov       | 29,612  | 189,644      | 219,256   | 30,025  | 190,779     | 220,804   | 39,774  | 377,222     | 416,996   | 1.32 | 1.98        | 1.89  | \$48,785,045 | \$220.94 | \$116.99  |
| Dec       | 29,539  | 188,751      | 218,290   | 29,892  | 190,122     | 220,014   | 39,548  | 375,016     | 414,564   | 1.32 | 1.97        | 1.88  | \$48,340,017 | \$219.71 | \$116.60  |
| Jan 20    | 29,515  | 188,703      | 218,218   | 29,792  | 190,463     | 220,255   | 39,516  | 374,542     | 414,058   | 1.33 | 1.97        | 1.88  | \$47,743,336 | \$216.76 | \$115.31  |
| Feb       | 29,445  | 187,855      | 217,300   | 29,786  | 189,758     | 219,544   | 39,562  | 372,780     | 412,342   | 1.33 | 1.96        | 1.88  | \$48,031,881 | \$218.78 | \$116.49  |
| Mar       |         |              |           |         |             |           |         |             |           |      |             |       |              |          |           |
| Apr       |         |              |           |         |             |           |         |             |           |      |             |       |              |          |           |
| May       |         |              |           |         |             |           |         |             |           |      |             |       |              |          |           |
| Jun       |         |              |           |         |             |           |         |             |           |      |             |       |              |          |           |
| SFY20 TOT | 236,377 | 1,520,391    | 1,756,768 | 238,354 | 1,530,741   | 1,769,095 | 315,835 | 3,025,196   | 3,341,031 |      |             |       | 388,724,537  |          |           |
| SFY20 AVG | 29,547  | 190,049      | 219,596   | 29,794  | 191,343     | 221,137   | 39,479  | 378,150     | 417,629   | 1.33 | 1.98        | 1.89  | 48,590,567   | 219.73   | \$116.35  |

#### (1) AME37A, REVISED CASELOAD FOR PRIOR MONTH (minus revivied caseload from prior month (under suffix) from subtotal on the same line.)-GREEN BAR REPORT - RECEIVED AROUND THE 1ST OF THE MONTH.

- (2) FAME AFE25A, NUMBER OF HOUSEHOLDS RUN ON THE 15TH FOR PRIOR MONTH
- (3) FAME AFE25A, NUMBER OF PERSONS RUN ON THE 15TH FOR PRIOR MONTH
- (4) Column 3 divided by Column 2
- $(5)\ FAME\ -\ AFE25A,\ DOLLAR\ ISSUANCE,\ Total\ Report\ -\ RUN\ ON\ THE\ 15TH\ FOR\ PRIOR\ MONTH$
- (6) Column 5 divided by Column 2 TOTAL
- (7) Column 5 divided by Column 3 TOTAL
- \* SNAP Authorized Cases = cases authorized or found eligible for benefits.
- \*\* SNAP Participating Cases = how many authorized cases actually accessed (spent) any of their SNAP benefit.

<sup>\*\*\*</sup> SNAP Authorized/Not Participating Cases = zero benefit cases; this occurs when a participant's net income is too high to receive a SNAP benefit; however, a zero benefit helps participants receive other services e.g. school lunch, meals on wheels, E&T, EAP, etc. Also, there are some participants who do not spend their benefit within the month.





### NEVADA CHECK UP CASELOAD HISTORY

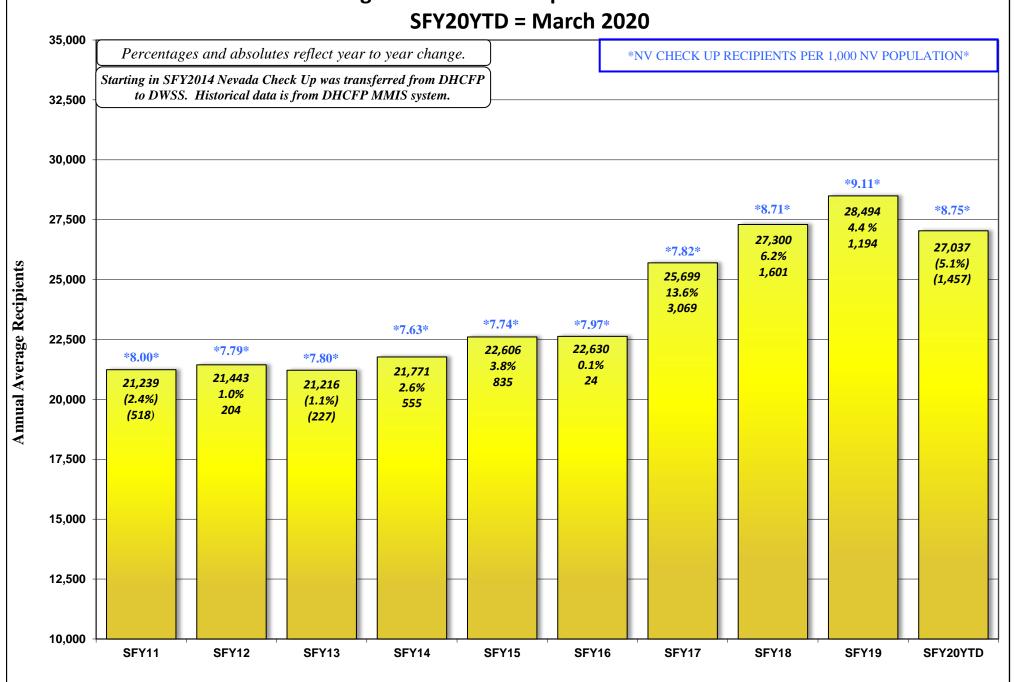
#### **AID CODE: NC**

#### **STATE FISCAL YEAR 2020**

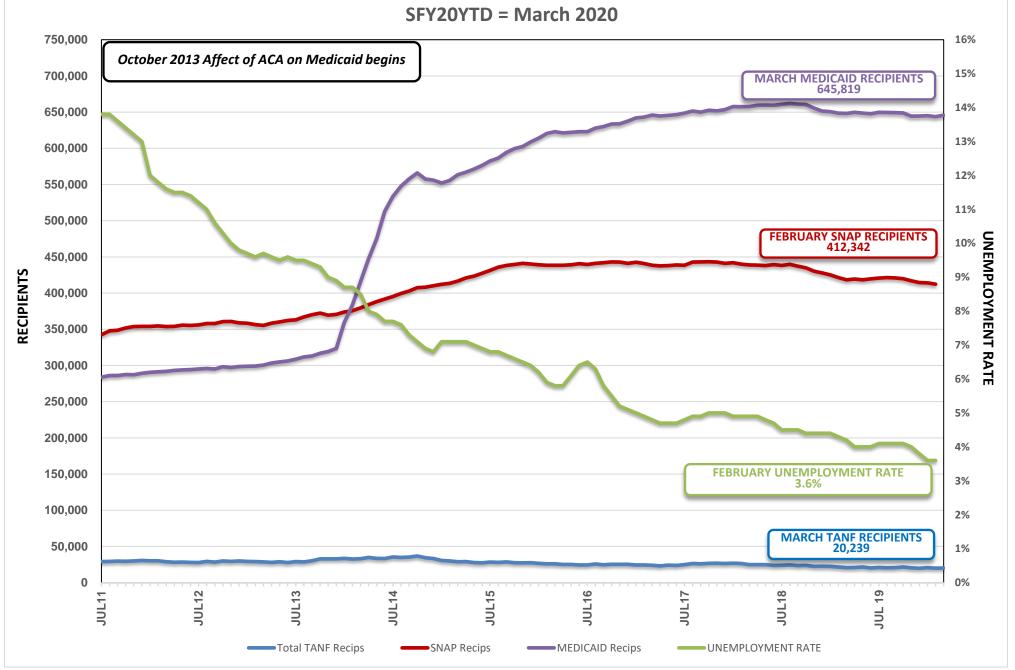
|           | CHECK UP (NC) | CHECK UP (NC) | Average     |
|-----------|---------------|---------------|-------------|
| Month     | Cases         | Recipients    | Family Size |
| Jul 19    | 14,934        | 26,523        | 1.78        |
| Aug       | 15,366        | 27,255        | 1.77        |
| Sep       | 14,719        | 26,126        | 1.77        |
| Oct       | 15,586        | 27,526        | 1.77        |
| Nov       | 15,511        | 27,494        | 1.77        |
| Dec       | 15,081        | 26,759        | 1.77        |
| Jan 20    | 15,169        | 26,883        | 1.77        |
| Feb       | 15,566        | 27,584        | 1.77        |
| Mar       | 15,413        | 27,184        | 1.76        |
| Apr       |               |               |             |
| May       |               |               |             |
| Jun       |               |               |             |
| SFY20 TOT | 137,345       | 243,334       |             |
| SFY20 AVG | 15,261        | 27,037        | 1.77        |

SOURCE: DWSS Secondary spreadsheet, Total Cases & Recipients for Aid Code NC.

# NEVADA DIVISION OF WELFARE & SUPPORTIVE SERVICES Average Nevada Check Up: SFY11 - SFY20YTD SFY20YTD = March 2020



# NEVADA DIVISION OF WELFARE & SUPPORTIVE SERVICES TOTAL TANF CASH, SNAP, MEDICAID & UNEMPLOYMENT COMPARISON: SFY11 - SFY20YTD SFY20YTD = March 2020



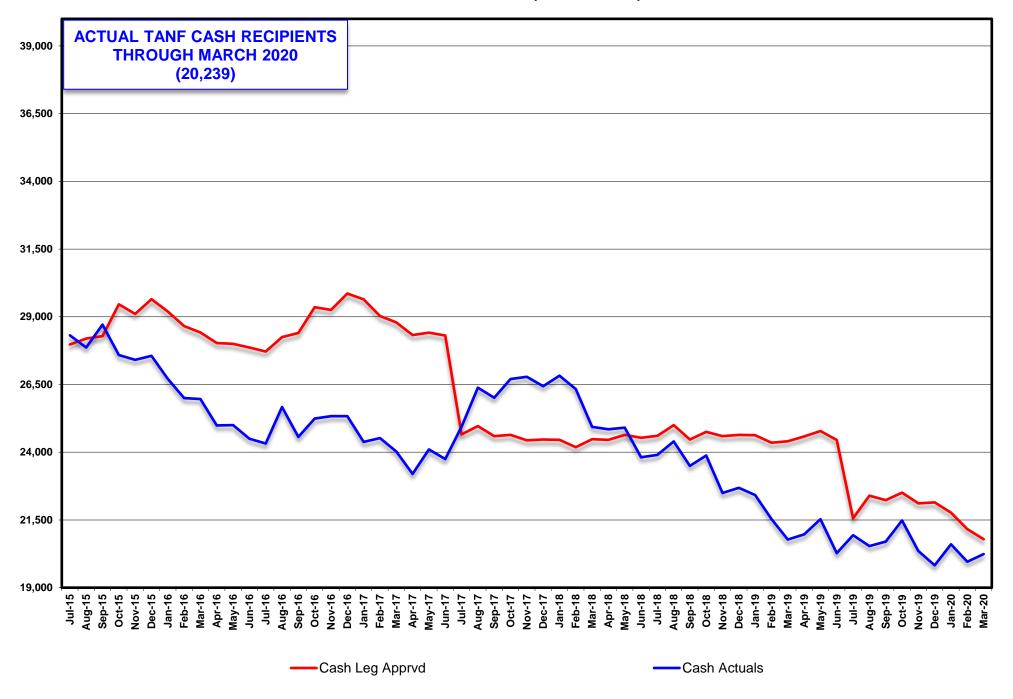
### SUMMARY SPREADSHEETS

#### **STATE FISCAL YEAR 2020**

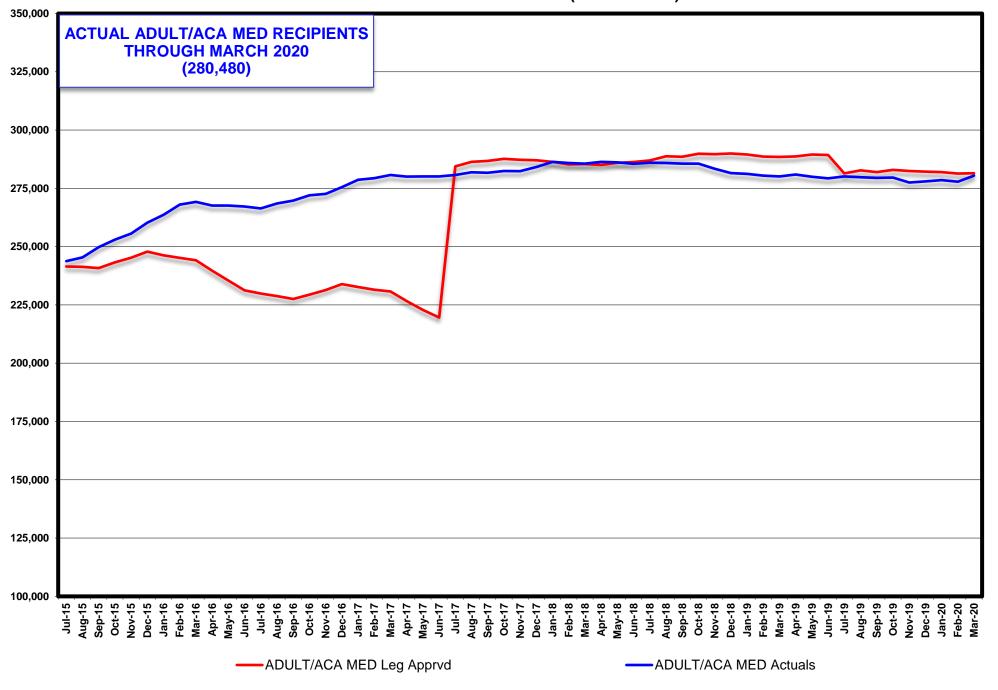
#### April 20, 2020 CASELOAD MEETING

| <u>Title</u>        |  | Page No. |
|---------------------|--|----------|
| Leg Approved Com    | pared to Actuals (Graphs)  |          |
|                     | Graph: TANF Cash Recipients  | 1        |
|                     | Graph: Adult/ACA Med (Previously TANF Med) Recipients                | 1a       |
|                     | Graph: Medicaid Recipients   | 1b       |
|                     | Graph: SNAP Participating Persons                                    | 1c       |
|                     | Graph: Child Care Recipients   | 1d       |
|                     | Graph: Child Support Recipients                                      | 1e       |
|                     | Graph: Energy Assistance Program                                     | 1f       |
| TANF Recipient Gr   | owth Analysis  | 2 - 3    |
|                     | Graph: TANF Recipient Percentages (Current Month)                    | 3a       |
|                     | Graph: TANF Recipient Percentages (SFYTD)                            | 3b       |
|                     |  |          |
| TANF Case Time L    | imits  | 4        |
| TANF NEON Cash      | Hardship Cases   | 5 - 6    |
| TANF Conciliation   | Cases  | 7        |
| County Caseload Pe  | ercentages   | 8 - 10   |
| Recipients and Expe | enditures by County  | 11 - 13  |
| Welfare Statistics  |  | 14 - 16  |
|                     | Graph: Total AFDC/TANF Grant Recipients w/Statewide Population       | 16a      |
|                     | Graph: Average TANF Grant Per Recipient                              | 16b      |
|                     | Graph: PWC Recipients (w/o Retro)                                    | 16c      |
|                     | Graph: % TANF Grant Cases with Earnings                              | 16d      |
|                     | Graph: NEON Cases (Single & Two Parent)                              | 16e      |
|                     | Graph: Number Employed Per Month                                     | 16f      |
|                     | Graph: Average Hours Worked Per Week                                 | 16g      |
|                     | Graph: Nevada Employment: Total and HGR                              | 16h      |
|                     | Graph: Nevada Unemployment Rate (Seasonally Adjusted)                | 16i      |
|                     | Graph: CSEP – PA & NA Caseload                                       | 16j      |
|                     | Graph: CSEP – Payments to Former TANF Clients                        | 16k      |
| Medicaid Eligibles  |  | 17 - 21  |
| Graph: Total Medic  | caid Recipients  | 21a      |
| Caseload Demograp   | phics  | 22 -22a  |
| Cumulative Time or  | n Rolls  | 23       |
| Change Over Time    |  | 24 - 27  |
| Supplemental Nutrit | tion Assistance Program (SNAP) Summary Report (by State Fiscal Year) | 28       |

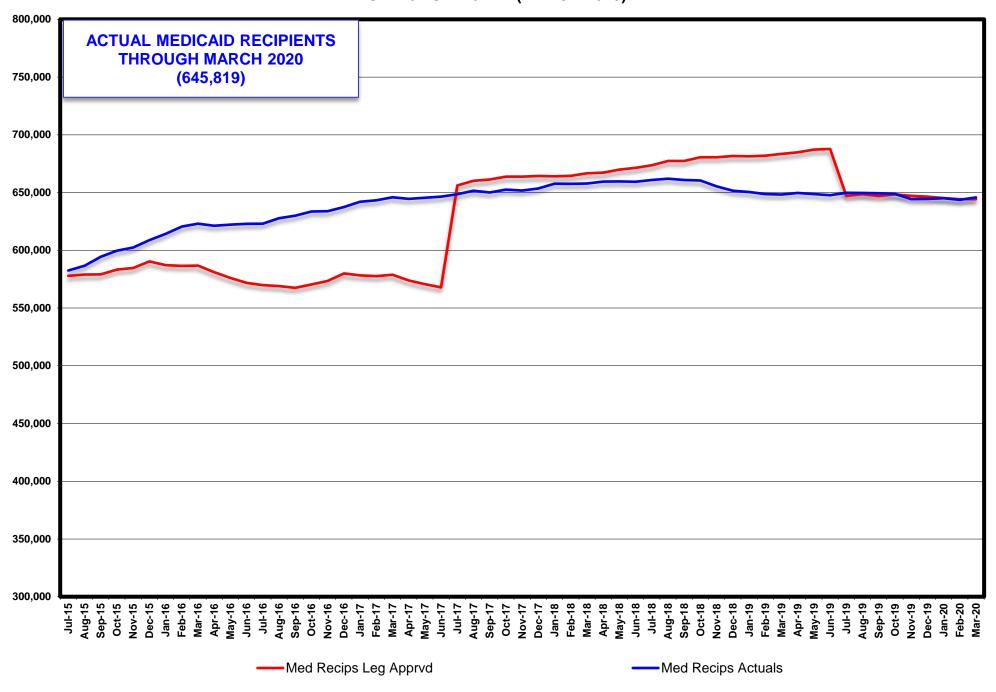
#### TANF CASH RECIPIENTS LEG APPROVED COMPARED TO ACTUALS SFY16 - SFY20YTD (MARCH 2020)



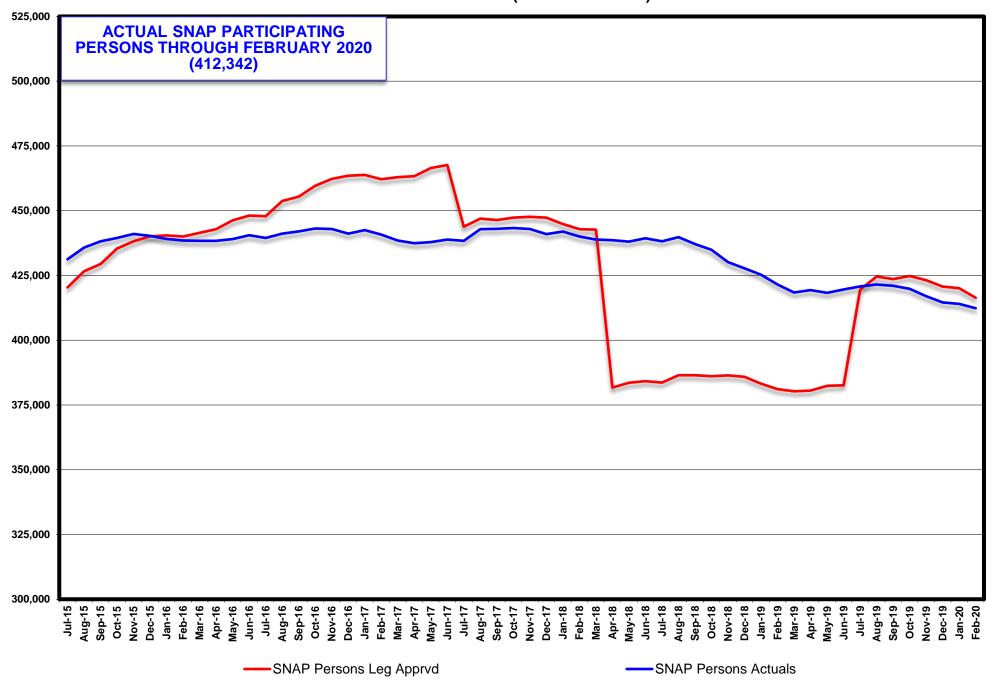
## ADULT/ACA MED RECIPIENTS (PREVIOUSLY TANF MED) LEG APPROVED COMPARED TO ACTUALS SFY16 - SFY20YTD (MARCH 2020)



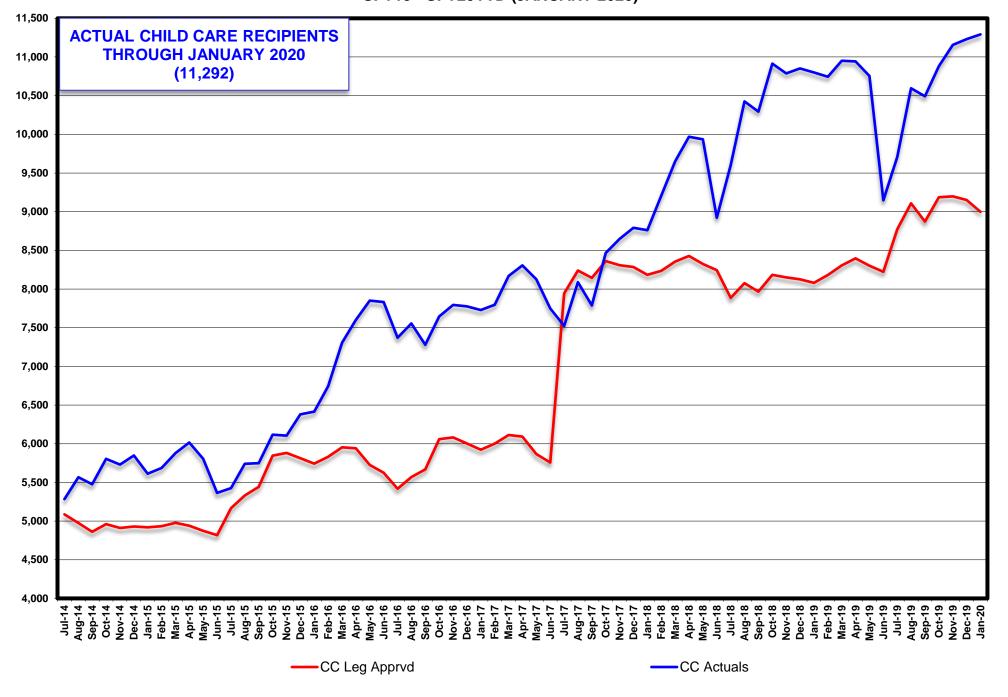
#### MEDICAID RECIPIENTS (w/o NV Check up) LEG APPROVED COMPARED TO ACTUALS SFY16 - SFY20YTD (MARCH 2020)



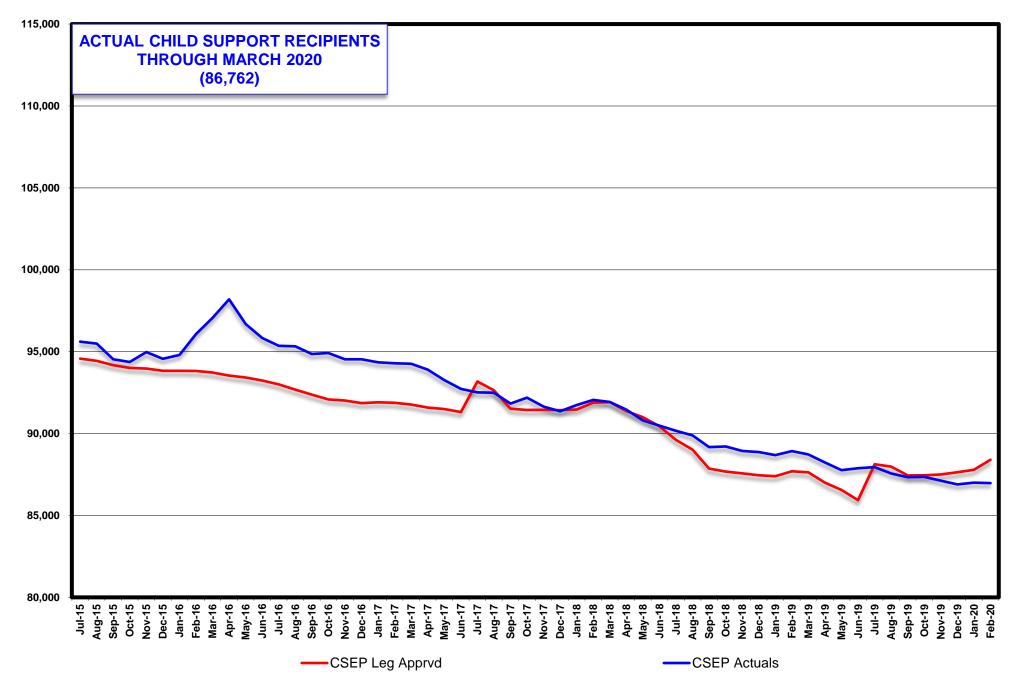
#### SUPPLEMENTAL NUTRITION ASSISTANCE PROGRAM (SNAP) PARTICIPATING PERSONS LEG APPROVED COMPARED TO ACTUALS SFY16 - SFY20YTD (FEBRUARY 2020)



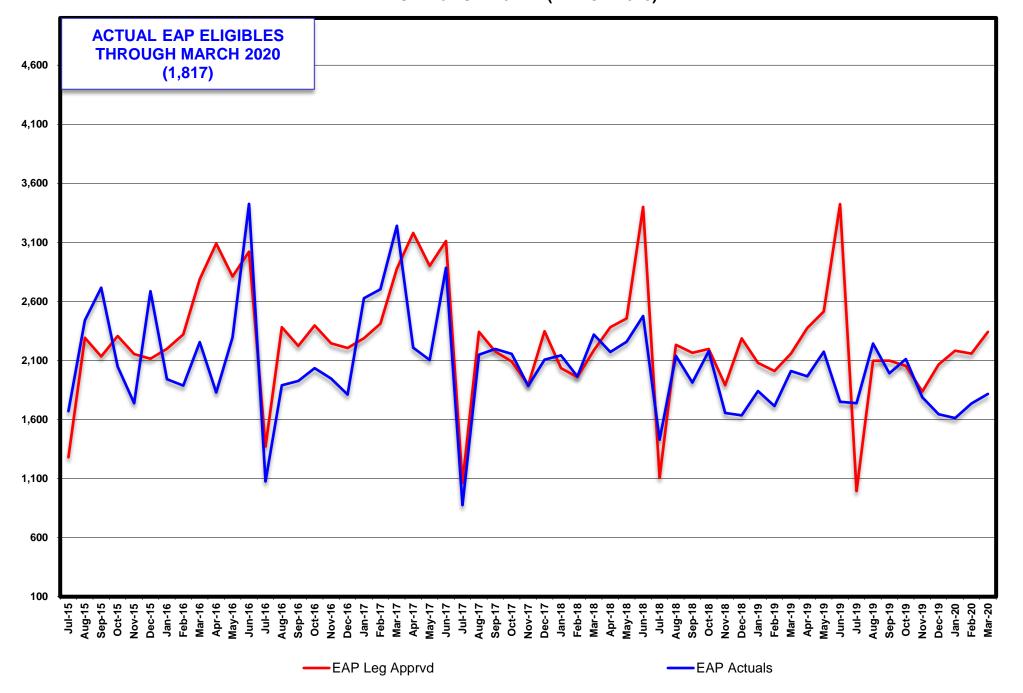
# CHILD CARE RECIPIENTS LEG APPROVED COMPARED TO ACTUALS SFY15 - SFY20YTD (JANUARY 2020)



#### CHILD SUPPORT RECIPIENTS LEG APPROVED COMPARED TO ACTUALS SFY16 - SFY20YTD (MARCH 2020)



#### ENERGY ASSISTANCE PROGRAM ELIGIBLES LEG APPROVED COMPARED TO ACTUALS SFY16 - SFY20YTD (MARCH 2020)



#### **TANF RECIPIENT GROWTH ANALYSIS SFY16 - 19**

|                |              | Single Parent (TN | N)                           | Two          | Parent Incapacitate | ed (TN 1)                    |              | Two Parent (TN  | 2)                           | I            | Relative Caregiver ( | CON)                         |              | Kinship (COK)   | )                            | TAN          | F Children Househo | old (COA)                    |
|----------------|--------------|-------------------|------------------------------|--------------|---------------------|------------------------------|--------------|-----------------|------------------------------|--------------|----------------------|------------------------------|--------------|-----------------|------------------------------|--------------|--------------------|------------------------------|
| TANF PROGRAM   | Total Recips | % of Total TANF   | % Change from<br>Prior Month | Total Recips | % of Total TANF     | % Change from<br>Prior Month | Total Recips | % of Total TANF | % Change from<br>Prior Month | Total Recips | % of Total TANF      | % Change from<br>Prior Month | Total Recips | % of Total TANF | % Change from<br>Prior Month | Total Recips | % of Total TANF    | % Change from<br>Prior Month |
| Jul 16         | 11,642       | 47.86%            | -1.23%                       | 216          | 0.89%               | 30.91%                       | 3,302        | 13.58%          | -1.43%                       | 3,069        | 12.62%               | 0.49%                        | 354          | 1.46%           | -2.48%                       | 3,854        | 15.84%             | -0.59%                       |
| Aug 16         | 12,761       | 49.71%            | 9.61%                        | 196          | 0.76%               | -9.26%                       | 3,508        | 13.67%          | 6.24%                        | 3,119        | 12.15%               | 1.63%                        | 334          | 1.30%           | -5.65%                       | 3,840        | 14.96%             | -0.36%                       |
| Sep 16         | 11,924       | 48.55%            | -6.56%                       | 223          | 0.91%               | 13.78%                       | 3,337        | 13.59%          | -4.87%                       | 3,130        | 12.74%               | 0.35%                        | 328          | 1.34%           | -1.80%                       | 3,699        | 15.06%             | -3.67%                       |
| Oct 16         | 12,671       | 50.19%            | 6.26%                        | 196          | 0.78%               | -12.11%                      | 3,343        | 13.24%          | 0.18%                        | 3,091        | 12.24%               | -1.25%                       | 325          | 1.29%           | -0.91%                       | 3,707        | 14.68%             | 0.22%                        |
| Nov 16         | 12,556       | 49.57%            | -0.91%                       | 235          | 0.93%               | 19.90%                       | 3,436        | 13.57%          | 2.78%                        | 3,189        | 12.59%               | 3.17%                        | 331          | 1.31%           | 1.85%                        | 3,605        | 14.23%             | -2.75%                       |
| Dec 16         | 12,484       | 49.28%            | -0.57%                       | 218          | 0.86%               | -7.23%                       | 3,532        | 13.94%          | 2.79%                        | 3,131        | 12.36%               | -1.82%                       | 322          | 1.27%           | -2.72%                       | 3,647        | 14.40%             | 1.17%                        |
| Jan 17         | 11,905       | 48.83%            | -4.64%                       | 201          | 0.82%               | -7.80%                       | 3,262        | 13.38%          | -7.64%                       | 3,119        | 12.79%               | -0.38%                       | 320          | 1.31%           | -0.62%                       | 3,593        | 14.74%             | -1.48%                       |
| Feb 17         | 12,111       | 49.39%            | 1.73%                        | 144          | 0.59%               | -28.36%                      | 3,310        | 13.50%          | 1.47%                        | 3,031        | 12.36%               | -2.82%                       | 312          | 1.27%           | -2.50%                       | 3,650        | 14.89%             | 1.59%                        |
| Mar 17         | 11,886       | 49.47%            | -1.86%                       | 134          | 0.56%               | -6.94%                       | 3,125        | 13.01%          | -5.59%                       | 3,031        | 12.61%               | 0.00%                        | 338          | 1.41%           | 8.33%                        | 3,551        | 14.78%             | -2.71%                       |
| Apr 17         | 11,365       | 48.99%            | -4.38%                       | 166          | 0.72%               | 23.88%                       | 3,095        | 13.34%          | -0.96%                       | 2,982        | 12.85%               | -1.62%                       | 330          | 1.42%           | -2.37%                       | 3,365        | 14.50%             | -5.24%                       |
| May 17         | 12,193       | 50.59%            | 7.29%                        | 178          | 0.74%               | 7.23%                        | 3,101        | 12.87%          | 0.19%                        | 2,995        | 12.43%               | 0.44%                        | 325          | 1.35%           | -1.52%                       | 3,335        | 13.84%             | -0.89%                       |
| Jun 17         | 11,874       | 50.00%            | -2.62%                       | 207          | 0.87%               | 16.29%                       | 3,044        | 12.82%          | -1.84%                       | 3,009        | 12.67%               | 0.47%                        | 388          | 1.63%           | 19.38%                       | 3,280        | 13.81%             | -1.65%                       |
| SFY17 Average: | 12,114       | 49.37%            | 0.18%                        | 193          | 0.79%               | 3.36%                        | 3,283        | 13.38%          | -0.72%                       | 3,075        | 12.53%               | -0.11%                       | 334          | 1.36%           | 0.75%                        | 3,594        | 14.65%             | -1.37%                       |

|                |              | Single Parent (T | N)                           | Two          | Parent Incapacitate | ed (TN 1)                    |              | Two Parent (TN  | 2)                           | I            | Relative Caregiver ( | CON)                         |              | Kinship (COK)   | )                            | TAN          | F Children Househo | old (COA)                    |
|----------------|--------------|------------------|------------------------------|--------------|---------------------|------------------------------|--------------|-----------------|------------------------------|--------------|----------------------|------------------------------|--------------|-----------------|------------------------------|--------------|--------------------|------------------------------|
| TANF PROGRAM   | Total Recips | % of Total TANF  | % Change from<br>Prior Month | Total Recips | % of Total TANF     | % Change from<br>Prior Month | Total Recips | % of Total TANF | % Change from<br>Prior Month | Total Recips | % of Total TANF      | % Change from<br>Prior Month | Total Recips | % of Total TANF | % Change from<br>Prior Month | Total Recips | % of Total TANF    | % Change from<br>Prior Month |
| Jul 17         | 12,857       | 51.55%           | 8.28%                        | 254          | 1.02%               | 22.71%                       | 3,235        | 12.97%          | 6.27%                        | 2,935        | 11.77%               | -2.46%                       | 337          | 1.35%           | -13.14%                      | 3,349        | 13.43%             | 2.10%                        |
| Aug 17         | 14,043       | 53.22%           | 9.22%                        | 249          | 0.94%               | -1.97%                       | 3,543        | 13.43%          | 9.52%                        | 2,939        | 11.14%               | 0.14%                        | 311          | 1.18%           | -7.72%                       | 3,341        | 12.66%             | -0.24%                       |
| Sep 17         | 13,731       | 52.79%           | -2.22%                       | 256          | 0.98%               | 2.81%                        | 3,518        | 13.52%          | -0.71%                       | 2,966        | 11.40%               | 0.92%                        | 334          | 1.28%           | 7.40%                        | 3,231        | 12.42%             | -3.29%                       |
| Oct 17         | 14,267       | 53.43%           | 3.90%                        | 254          | 0.95%               | -0.78%                       | 3,676        | 13.77%          | 4.49%                        | 2,933        | 10.98%               | -1.11%                       | 315          | 1.18%           | -5.69%                       | 3,256        | 12.19%             | 0.77%                        |
| Nov 17         | 14,517       | 54.19%           | 1.75%                        | 279          | 1.04%               | 9.84%                        | 3,604        | 13.45%          | -1.96%                       | 2,983        | 11.14%               | 1.70%                        | 306          | 1.14%           | -2.86%                       | 3,141        | 11.73%             | -3.53%                       |
| Dec 17         | 14,114       | 53.39%           | -2.78%                       | 255          | 0.96%               | -8.60%                       | 3,619        | 13.69%          | 0.42%                        | 2,991        | 11.31%               | 0.27%                        | 329          | 1.24%           | 7.52%                        | 3,137        | 11.87%             | -0.13%                       |
| Jan 18         | 14,377       | 53.59%           | 1.86%                        | 243          | 0.91%               | -4.71%                       | 3,705        | 13.81%          | 2.38%                        | 3,120        | 11.63%               | 4.31%                        | 328          | 1.22%           | -0.30%                       | 3,126        | 11.65%             | -0.35%                       |
| Feb 18         | 13,988       | 53.13%           | -2.71%                       | 215          | 0.82%               | -11.52%                      | 3,696        | 14.04%          | -0.24%                       | 3,074        | 11.67%               | -1.47%                       | 315          | 1.20%           | -3.96%                       | 3,085        | 11.72%             | -1.31%                       |
| Mar 18         | 13,063       | 52.39%           | -6.61%                       | 182          | 0.73%               | -15.35%                      | 3,380        | 13.56%          | -8.55%                       | 2,989        | 11.99%               | -2.77%                       | 331          | 1.33%           | 5.08%                        | 3,091        | 12.40%             | 0.19%                        |
| Apr 18         | 13,153       | 52.93%           | 0.69%                        | 182          | 0.73%               | 0.00%                        | 3,239        | 13.04%          | -4.17%                       | 3,027        | 12.18%               | 1.27%                        | 324          | 1.30%           | -2.11%                       | 3,004        | 12.09%             | -2.81%                       |
| May 18         | 13,293       | 53.37%           | 1.06%                        | 198          | 0.79%               | 8.79%                        | 3,252        | 13.06%          | 0.40%                        | 3,064        | 12.30%               | 1.22%                        | 309          | 1.24%           | -4.63%                       | 2,912        | 11.69%             | -3.06%                       |
| Jun 18         | 12,585       | 52.84%           | -5.33%                       | 200          | 0.84%               | 1.01%                        | 3,060        | 12.85%          | -5.90%                       | 2,958        | 12.42%               | -3.46%                       | 316          | 1.33%           | 2.27%                        | 2,822        | 11.85%             | -3.09%                       |
| SFY18 Average: | 13,666       | 53.08%           | 0.59%                        | 231          | 0.90%               | 0.19%                        | 3,461        | 13.44%          | 0.16%                        | 2,998        | 11.65%               | -0.12%                       | 321          | 1.25%           | -1.51%                       | 3,125        | 12.14%             | -1.23%                       |

|                |              | Single Parent (T) | N)                           | Two          | Parent Incapacitat | ed (TN1)                     |              | Two Parent (TN2 | 2)                           | R            | telative Caregiver ( | CON)                         |              | Kinship (COK)   | )                            | TAN          | F Children Househo | old (COA)                    |
|----------------|--------------|-------------------|------------------------------|--------------|--------------------|------------------------------|--------------|-----------------|------------------------------|--------------|----------------------|------------------------------|--------------|-----------------|------------------------------|--------------|--------------------|------------------------------|
| TANF PROGRAM   | Total Recips | % of Total TANF   | % Change from<br>Prior Month | Total Recips | % of Total TANF    | % Change from<br>Prior Month | Total Recips | % of Total TANF | % Change from<br>Prior Month | Total Recips | % of Total TANF      | % Change from<br>Prior Month | Total Recips | % of Total TANF | % Change from<br>Prior Month | Total Recips | % of Total TANF    | % Change from<br>Prior Month |
| Jul 18         | 12,500       | 52.30%            | -0.68%                       | 212          | 0.89%              | 6.00%                        | 3,204        | 13.40%          | 4.71%                        | 2,963        | 12.40%               | 0.17%                        | 313          | 1.31%           | -0.95%                       | 2,804        | 11.73%             | -0.64%                       |
| Aug 18         | 13,086       | 53.63%            | 4.69%                        | 212          | 0.87%              | 0.00%                        | 3,110        | 12.75%          | -2.93%                       | 3,055        | 12.52%               | 3.10%                        | 317          | 1.30%           | 1.28%                        | 2,764        | 11.33%             | -1.43%                       |
| Sep 18         | 12,344       | 52.54%            | -5.67%                       | 154          | 0.66%              | -27.36%                      | 2,945        | 12.54%          | -5.31%                       | 3,150        | 13.41%               | 3.11%                        | 311          | 1.32%           | -1.89%                       | 2,746        | 11.69%             | -0.65%                       |
| Oct 18         | 12,736       | 53.34%            | 3.18%                        | 171          | 0.72%              | 11.04%                       | 2,889        | 12.10%          | -1.90%                       | 3,193        | 13.37%               | 1.37%                        | 326          | 1.37%           | 4.82%                        | 2,707        | 11.34%             | -1.42%                       |
| Nov 18         | 11,793       | 52.42%            | -7.40%                       | 162          | 0.72%              | -5.26%                       | 2,705        | 12.02%          | -6.37%                       | 3,068        | 13.64%               | -3.91%                       | 314          | 1.40%           | -3.68%                       | 2,647        | 11.77%             | -2.22%                       |
| Dec 18         | 12,017       | 52.98%            | 1.90%                        | 132          | 0.58%              | -18.52%                      | 2,702        | 11.91%          | -0.11%                       | 3,065        | 13.51%               | -0.10%                       | 313          | 1.38%           | -0.32%                       | 2,642        | 11.65%             | -0.19%                       |
| Jan 19         | 11,797       | 52.61%            | -1.83%                       | 149          | 0.66%              | 12.88%                       | 2,751        | 12.27%          | 1.81%                        | 3,078        | 13.73%               | 0.42%                        | 322          | 1.44%           | 2.88%                        | 2,556        | 11.40%             | -3.26%                       |
| Feb 19         | 11,177       | 51.90%            | -5.26%                       | 144          | 0.67%              | -3.36%                       | 2,651        | 12.31%          | -3.64%                       | 2,972        | 13.80%               | -3.44%                       | 300          | 1.39%           | -6.83%                       | 2,529        | 11.74%             | -1.06%                       |
| Mar 19         | 10,595       | 50.99%            | -5.21%                       | 145          | 0.70%              | 0.69%                        | 2,531        | 12.18%          | -4.53%                       | 2,953        | 14.21%               | -0.64%                       | 323          | 1.55%           | 7.67%                        | 2,515        | 12.10%             | -0.55%                       |
| Apr 19         | 10,709       | 51.08%            | 1.08%                        | 118          | 0.56%              | -18.62%                      | 2,602        | 12.41%          | 2.81%                        | 2,949        | 14.07%               | -0.14%                       | 356          | 1.70%           | 10.22%                       | 2,493        | 11.89%             | -0.87%                       |
| May 19         | 11,364       | 52.78%            | 6.12%                        | 106          | 0.49%              | -10.17%                      | 2,591        | 12.03%          | -0.42%                       | 2,925        | 13.59%               | -0.81%                       | 350          | 1.63%           | -1.69%                       | 2,464        | 11.45%             | -1.16%                       |
| Jun 19         | 10,340       | 50.99%            | -9.01%                       | 108          | 0.53%              | 1.89%                        | 2,435        | 12.01%          | -6.02%                       | 2,945        | 14.52%               | 0.68%                        | 327          | 1.61%           | -6.57%                       | 2,445        | 12.06%             | -0.77%                       |
| SFY19 Average: | 11,705       | 52.34%            | -1.51%                       | 151          | 0.68%              | -4.23%                       | 2,760        | 12.34%          | -1.83%                       | 3,026        | 13.53%               | -0.02%                       | 323          | 1.44%           | 0.41%                        | 2,609        | 11.67%             | -1.18%                       |

|                | ī            | Single Parent (T) | N)                           | Two          | Parent Incapacitat | ed (TN1)                     | ī            | Two Parent (TN  | 2)                           | T i          | Relative Caregiver ( | CON)                         |              | Kinship (COK)   |                              | TAN          | F Children Househo | ld (COA)                     |
|----------------|--------------|-------------------|------------------------------|--------------|--------------------|------------------------------|--------------|-----------------|------------------------------|--------------|----------------------|------------------------------|--------------|-----------------|------------------------------|--------------|--------------------|------------------------------|
| TANF PROGRAM   | Total Recips | % of Total TANF   | % Change from<br>Prior Month | Total Recips | % of Total TANF    | % Change from<br>Prior Month | Total Recips | % of Total TANF | % Change from<br>Prior Month | Total Recips | % of Total TANF      | % Change from<br>Prior Month | Total Recips | % of Total TANF | % Change from<br>Prior Month | Total Recips | % of Total TANF    | % Change from<br>Prior Month |
| Jul 19         | 10,940       | 52.25%            | 5.80%                        | 133          | 0.64%              | 23.15%                       | 2,536        | 12.11%          | 4.15%                        | 2,944        | 14.06%               | -0.03%                       | 330          | 1.58%           | 0.92%                        | 2,381        | 11.37%             | -2.62%                       |
| Aug 19         | 10,671       | 51.96%            | -2.46%                       | 113          | 0.55%              | -15.04%                      | 2,510        | 12.22%          | -1.03%                       | 2,965        | 14.44%               | 0.71%                        | 335          | 1.63%           | 1.52%                        | 2,323        | 11.31%             | -2.44%                       |
| Sep 19         | 10,683       | 51.60%            | 0.11%                        | 133          | 0.64%              | 17.70%                       | 2,677        | 12.93%          | 6.65%                        | 2,978        | 14.38%               | 0.44%                        | 319          | 1.54%           | -4.78%                       | 2,265        | 10.94%             | -2.50%                       |
| Oct 19         | 11,125       | 51.79%            | 4.14%                        | 125          | 0.58%              | -6.02%                       | 2,811        | 13.09%          | 5.01%                        | 3,135        | 14.60%               | 5.27%                        | 324          | 1.51%           | 1.57%                        | 2,283        | 10.63%             | 0.79%                        |
| Nov 19         | 10,501       | 51.60%            | -5.61%                       | 81           | 0.40%              | -35.20%                      | 2,581        | 12.68%          | -8.18%                       | 2,999        | 14.74%               | -4.34%                       | 329          | 1.62%           | 1.54%                        | 2,227        | 10.94%             | -2.45%                       |
| Dec 19         | 9,976        | 50.32%            | -5.00%                       | 73           | 0.37%              | -9.88%                       | 2,670        | 13.47%          | 3.45%                        | 2,920        | 14.73%               | -2.63%                       | 318          | 1.60%           | -3.34%                       | 2,247        | 11.33%             | 0.90%                        |
| Jan 20         | 10,515       | 51.04%            | 5.40%                        | 73           | 0.35%              | 0.00%                        | 2,781        | 13.50%          | 4.16%                        | 3,023        | 14.67%               | 3.53%                        | 331          | 1.61%           | 4.09%                        | 2,260        | 10.97%             | 0.58%                        |
| Feb 20         | 10,253       | 51.38%            | -2.49%                       | 122          | 0.61%              | 67.12%                       | 2,550        | 12.78%          | -8.31%                       | 2,940        | 14.73%               | -2.75%                       | 326          | 1.63%           | -1.51%                       | 2,174        | 10.89%             | -3.81%                       |
| Mar 20         | 10,430       | 51.53%            | 1.73%                        | 117          | 0.58%              | -4.10%                       | 2,672        | 13.20%          | 4.78%                        | 2,955        | 14.60%               | 0.51%                        | 347          | 1.71%           | 6.44%                        | 2,155        | 10.65%             | -0.87%                       |
| Apr 20         |              |                   |                              |              |                    |                              |              |                 |                              |              |                      |                              |              |                 |                              |              |                    |                              |
| May 20         |              |                   |                              |              |                    |                              |              |                 |                              |              |                      |                              |              |                 |                              |              |                    |                              |
| Jun 20         |              | ·                 |                              |              |                    |                              |              |                 |                              |              |                      |                              |              |                 |                              |              |                    |                              |
| SFY20 Average: | 10,566       | 51.51%            | 0.18%                        | 108          | 0.53%              | 4.19%                        | 2,643        | 12.88%          | 1.19%                        | 2,984        | 14.55%               | 0.08%                        | 329          | 1.60%           | 0.72%                        | 2,257        | 11.00%             | -1.38%                       |

#### **TANF RECIPIENT GROWTH ANALYSIS SFY16 - 19**

|                | SS           | I Household (CO    | OS)                          | Т            | EMP Household (T | <b>P</b> )                   | L            | OAN Household (T | L)                           |              | SSG Household   |                              | TOTAL T      | ANF GRANTS                   |
|----------------|--------------|--------------------|------------------------------|--------------|------------------|------------------------------|--------------|------------------|------------------------------|--------------|-----------------|------------------------------|--------------|------------------------------|
| TANF PROGRAM   | Total Recips | % of Total<br>TANF | % Change from<br>Prior Month | Total Recips | % of Total TANF  | % Change from<br>Prior Month | Total Recips | % of Total TANF  | % Change from<br>Prior Month | Total Recips | % of Total TANF | % Change from<br>Prior Month | Total Recips | % Change from<br>Prior Month |
| Jul 16         | 1,883        | 7.74%              | -1.00%                       |              |                  |                              | 0            | 0.00%            | 0.00%                        | 4            | 0.02%           | 100.00%                      | 24,324       | -0.71%                       |
| Aug 16         | 1,912        | 7.45%              | 1.54%                        |              |                  |                              | 0            | 0.00%            | 0.00%                        | 0            | 0.00%           | -100.00%                     | 25,670       | 5.53%                        |
| Sep 16         | 1,921        | 7.82%              | 0.47%                        |              |                  |                              | 0            | 0.00%            | 0.00%                        | 0            | 0.00%           | 0.00%                        | 24,562       | -4.32%                       |
| Oct 16         | 1,907        | 7.55%              | -0.73%                       |              |                  |                              | 0            | 0.00%            | 0.00%                        | 4            | 0.02%           | 100.00%                      | 25,244       | 2.78%                        |
| Nov 16         | 1,974        | 7.79%              | 3.51%                        |              |                  |                              | 0            | 0.00%            | 0.00%                        | 3            | 0.01%           | -25.00%                      | 25,329       | 0.34%                        |
| Dec 16         | 1,988        | 7.85%              | 0.71%                        |              |                  |                              | 0            | 0.00%            | 0.00%                        | 11           | 0.04%           | 266.67%                      | 25,333       | 0.02%                        |
| Jan 17         | 1,975        | 8.10%              | -0.65%                       |              |                  |                              | 0            | 0.00%            | 0.00%                        | 5            | 0.02%           | -54.55%                      | 24,380       | -3.76%                       |
| Feb 17         | 1,962        | 8.00%              | -0.66%                       |              |                  |                              | 0            | 0.00%            | 0.00%                        | 0            | 0.00%           | -100.00%                     | 24,520       | 0.57%                        |
| Mar 17         | 1,956        | 8.14%              | -0.31%                       |              |                  |                              | 0            | 0.00%            | 0.00%                        | 6            | 0.02%           | 100.00%                      | 24,027       | -2.01%                       |
| Apr 17         | 1,894        | 8.16%              | -3.17%                       |              |                  |                              | 0            | 0.00%            | 0.00%                        | 3            | 0.01%           | -50.00%                      | 23,200       | -3.44%                       |
| May 17         | 1,975        | 8.19%              | 4.28%                        |              |                  |                              | 0            | 0.00%            | 0.00%                        | 0            | 0.00%           | -100.00%                     | 24,102       | 3.89%                        |
| Jun 17         | 1,946        | 8.19%              | -1.47%                       |              |                  |                              | 0            | 0.00%            | 0.00%                        | 0            | 0.00%           | 0.00%                        | 23,748       | -1.47%                       |
| SFY17 Average: | 1,941        | 7.91%              | 0.21%                        | 0            | 0.00%            | 0.00%                        | 0            | 0.00%            | 0.00%                        | 3            | 0.01%           | 11.43%                       | 24,537       | -0.22%                       |

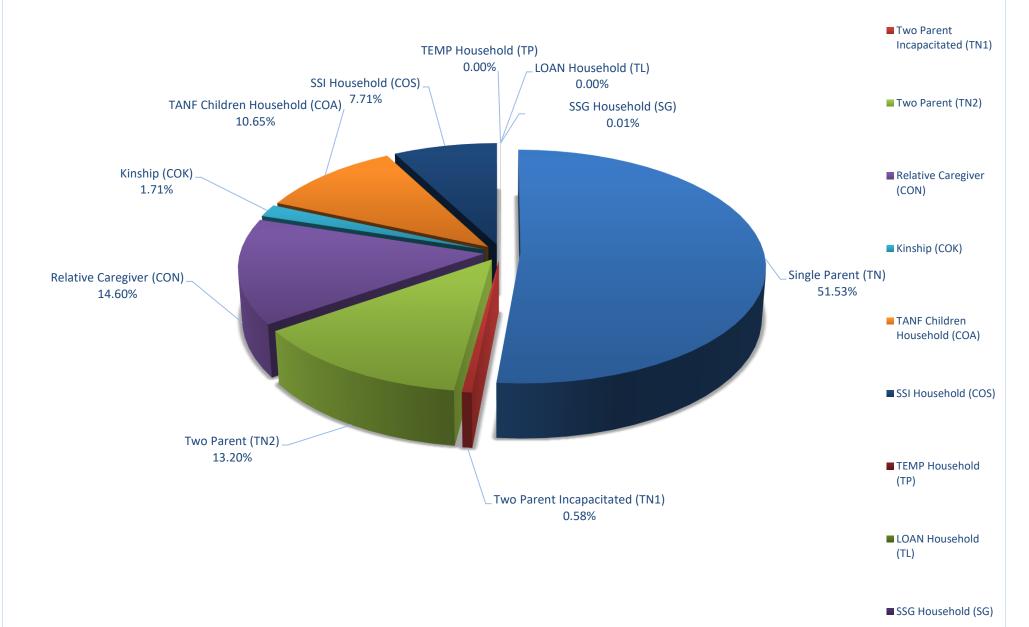
|                |              | SSI Household (C   | COS)                         |              | TEMP Household ( | TP)                          |              | LOAN Household ( | (TL)                         |              | SSG Household   | l                            | TOTAL TA     | ANF GRANTS                   |
|----------------|--------------|--------------------|------------------------------|--------------|------------------|------------------------------|--------------|------------------|------------------------------|--------------|-----------------|------------------------------|--------------|------------------------------|
| TANF PROGRAM   | Total Recips | % of Total<br>TANF | % Change from<br>Prior Month | Total Recips | % of Total TANF  | % Change from<br>Prior Month | Total Recips | % of Total TANF  | % Change from<br>Prior Month | Total Recips | % of Total TANF | % Change from<br>Prior Month | Total Recips | % Change from<br>Prior Month |
| Jul 17         | 1,962        | 7.87%              | 0.82%                        |              |                  |                              | 0            | 0.00%            | 0.00%                        | 12           | 0.05%           | 100.00%                      | 24,941       | 5.02%                        |
| Aug 17         | 1,951        | 7.39%              | -0.56%                       |              |                  |                              | 0            | 0.00%            | 0.00%                        | 9            | 0.03%           | -25.00%                      | 26,386       | 5.79%                        |
| Sep 17         | 1,963        | 7.55%              | 0.62%                        |              |                  |                              | 0            | 0.00%            | 0.00%                        | 13           | 0.05%           | 44.44%                       | 26,012       | -1.42%                       |
| Oct 17         | 1,990        | 7.45%              | 1.38%                        |              |                  |                              | 0            | 0.00%            | 0.00%                        | 10           | 0.04%           | -23.08%                      | 26,701       | 2.65%                        |
| Nov 17         | 1,953        | 7.29%              | -1.86%                       |              |                  |                              | 0            | 0.00%            | 0.00%                        | 4            | 0.01%           | -60.00%                      | 26,787       | 0.32%                        |
| Dec 17         | 1,987        | 7.52%              | 1.74%                        |              |                  |                              | 0            | 0.00%            | 0.00%                        | 2            | 0.01%           | -50.00%                      | 26,434       | -1.32%                       |
| Jan 18         | 1,925        | 7.18%              | -3.12%                       |              |                  |                              | 0            | 0.00%            | 0.00%                        | 4            | 0.01%           | 100.00%                      | 26,828       | 1.49%                        |
| Feb 18         | 1,952        | 7.41%              | 1.40%                        |              |                  |                              | 0            | 0.00%            | 0.00%                        | 5            | 0.02%           | 25.00%                       | 26,330       | -1.86%                       |
| Mar 18         | 1,898        | 7.61%              | -2.77%                       |              |                  |                              | 0            | 0.00%            | 0.00%                        | 0            | 0.00%           | -100.00%                     | 24,934       | -5.30%                       |
| Apr 18         | 1,913        | 7.70%              | 0.79%                        |              |                  |                              | 0            | 0.00%            | 0.00%                        | 6            | 0.02%           | 100.00%                      | 24,848       | -0.34%                       |
| May 18         | 1,879        | 7.54%              | -1.78%                       |              |                  |                              | 0            | 0.00%            | 0.00%                        | 0            | 0.00%           | -100.00%                     | 24,907       | 0.24%                        |
| Jun 18         | 1,872        | 7.86%              | -0.37%                       |              |                  |                              | 0            | 0.00%            | 0.00%                        | 2            | 0.01%           | 100.00%                      | 23,815       | -4.38%                       |
| SFY18 Average: | 1,937        | 7.52%              | -0.31%                       | 0            | 0.00%            | 0.00%                        | 0            | 0.00%            | 0.00%                        | 6            | 0.02%           | 9.28%                        | 25,744       | 0.07%                        |

|                | 5            | SSI Household (C   | COS)                         |              | TEMP Household  | (TP)                         |              | LOAN Household ( | (TL)                         |              | SSG Household   |                              | TOTAL T      | ANF GRANTS                   |
|----------------|--------------|--------------------|------------------------------|--------------|-----------------|------------------------------|--------------|------------------|------------------------------|--------------|-----------------|------------------------------|--------------|------------------------------|
| TANF PROGRAM   | Total Recips | % of Total<br>TANF | % Change from<br>Prior Month | Total Recips | % of Total TANF | % Change from<br>Prior Month | Total Recips | % of Total TANF  | % Change from<br>Prior Month | Total Recips | % of Total TANF | % Change from<br>Prior Month | Total Recips | % Change from<br>Prior Month |
| Jul 18         | 1,892        | 7.92%              | 1.07%                        |              |                 |                              | 0            | 0.00%            | 0.00%                        | 14           | 0.06%           | 100.00%                      | 23,902       | 0.37%                        |
| Aug 18         | 1,852        | 7.59%              | -2.11%                       |              |                 |                              | 0            | 0.00%            | 0.00%                        | 5            | 0.02%           | -64.29%                      | 24,401       | 2.09%                        |
| Sep 18         | 1,841        | 7.84%              | -0.59%                       |              |                 |                              | 0            | 0.00%            | 0.00%                        | 2            | 0.01%           | -60.00%                      | 23,493       | -3.72%                       |
| Oct 18         | 1,850        | 7.75%              | 0.49%                        |              |                 |                              | 0            | 0.00%            | 0.00%                        | 5            | 0.02%           | 150.00%                      | 23,877       | 1.63%                        |
| Nov 18         | 1,802        | 8.01%              | -2.59%                       |              |                 |                              | 0            | 0.00%            | 0.00%                        | 7            | 0.03%           | 40.00%                       | 22,498       | -5.78%                       |
| Dec 18         | 1,806        | 7.96%              | 0.22%                        |              |                 |                              | 0            | 0.00%            | 0.00%                        | 7            | 0.03%           | 0.00%                        | 22,684       | 0.83%                        |
| Jan 19         | 1,767        | 7.88%              | -2.16%                       |              |                 |                              | 0            | 0.00%            | 0.00%                        | 2            | 0.01%           | -71.43%                      | 22,422       | -1.15%                       |
| Feb 19         | 1,757        | 8.16%              | -0.57%                       |              |                 |                              | 0            | 0.00%            | 0.00%                        | 5            | 0.02%           | 150.00%                      | 21,535       | -3.96%                       |
| Mar 19         | 1,712        | 8.24%              | -2.56%                       |              |                 |                              | 0            | 0.00%            | 0.00%                        | 4            | 0.02%           | -20.00%                      | 20,778       | -3.52%                       |
| Apr 19         | 1,737        | 8.28%              | 1.46%                        |              |                 |                              | 0            | 0.00%            | 0.00%                        | 2            | 0.01%           | -50.00%                      | 20,966       | 0.90%                        |
| May 19         | 1,724        | 8.01%              | -0.75%                       |              |                 |                              | 0            | 0.00%            | 0.00%                        | 5            | 0.02%           | 150.00%                      | 21,529       | 2.69%                        |
| Jun 19         | 1,676        | 8.27%              | -2.78%                       |              |                 |                              | 0            | 0.00%            | 0.00%                        | 2            | 0.01%           | -60.00%                      | 20,278       | -5.81%                       |
| SFY19 Average: | 1,785        | 7.98%              | -0.91%                       | 0            | 0.00%           | 0.00%                        | 0            | 0.00%            | 0.00%                        | 5            | 0.02%           | 22.02%                       | 22,364       | -1.29%                       |

| -              |              |                    |                              |              |                 |                              | Page 3       |                  |                              |              |                 |                              |              |                              |
|----------------|--------------|--------------------|------------------------------|--------------|-----------------|------------------------------|--------------|------------------|------------------------------|--------------|-----------------|------------------------------|--------------|------------------------------|
|                | 5            | SSI Household (C   | COS)                         |              | TEMP Household  | TP)                          |              | LOAN Household ( | TL)                          |              | SSG Household   | l                            | TOTAL TA     | ANF GRANTS                   |
| TANF PROGRAM   | Total Recips | % of Total<br>TANF | % Change from<br>Prior Month | Total Recips | % of Total TANF | % Change from<br>Prior Month | Total Recips | % of Total TANF  | % Change from<br>Prior Month | Total Recips | % of Total TANF | % Change from<br>Prior Month | Total Recips | % Change from<br>Prior Month |
| Jul 19         | 1,654        | 7.90%              | -1.31%                       |              |                 |                              | 0            | 0.00%            | 0.00%                        | 19           | 0.09%           | 850.00%                      | 20,937       | 3.25%                        |
| Aug 19         | 1,618        | 7.88%              | -2.18%                       |              |                 |                              | 0            | 0.00%            | 0.00%                        | 0            | 0.00%           | -100.00%                     | 20,535       | -1.92%                       |
| Sep 19         | 1,642        | 7.93%              | 1.48%                        |              |                 |                              | 0            | 0.00%            | 0.00%                        | 6            | 0.03%           | 100.00%                      | 20,703       | 0.82%                        |
| Oct 19         | 1,671        | 7.78%              | 1.77%                        |              |                 |                              | 0            | 0.00%            | 0.00%                        | 5            | 0.02%           | 200.00%                      | 21,479       | 3.75%                        |
| Nov 19         | 1,613        | 7.93%              | -3.47%                       |              |                 |                              | 0            | 0.00%            | 0.00%                        | 20           | 0.10%           | 300.00%                      | 20,351       | -5.25%                       |
| Dec 19         | 1,618        | 8.16%              | 0.31%                        |              |                 |                              | 0            | 0.00%            | 0.00%                        | 4            | 0.02%           | 400.00%                      | 19,826       | -2.58%                       |
| Jan 20         | 1,610        | 7.81%              | -0.49%                       |              |                 |                              | 0            | 0.00%            | 0.00%                        | 10           | 0.05%           | 500.00%                      | 20,603       | 3.92%                        |
| Feb 20         | 1,587        | 7.95%              | -1.43%                       |              |                 |                              | 0            | 0.00%            | 0.00%                        | 3            | 0.02%           | 600.00%                      | 19,955       | -3.15%                       |
| Mar 20         | 1,560        | 7.71%              | -1.70%                       |              |                 |                              | 0            | 0.00%            | 0.00%                        | 3            | 0.01%           | 700.00%                      | 20,239       | 1.42%                        |
| Apr 20         |              |                    |                              |              |                 |                              |              |                  |                              |              |                 |                              |              | I                            |
| May 20         |              |                    |                              |              |                 |                              |              |                  |                              |              |                 |                              |              |                              |
| Jun 20         |              |                    |                              |              |                 |                              |              |                  |                              |              |                 |                              |              | <u>-</u>                     |
| SFY20 Average: | 1,619        | 7.89%              | -0.78%                       | 0            | 0.00%           | 0.00%                        | 0            | 0.00%            | 0.00%                        | 8            | 0.04%           | 394.44%                      | 20,514       | 0.03%                        |

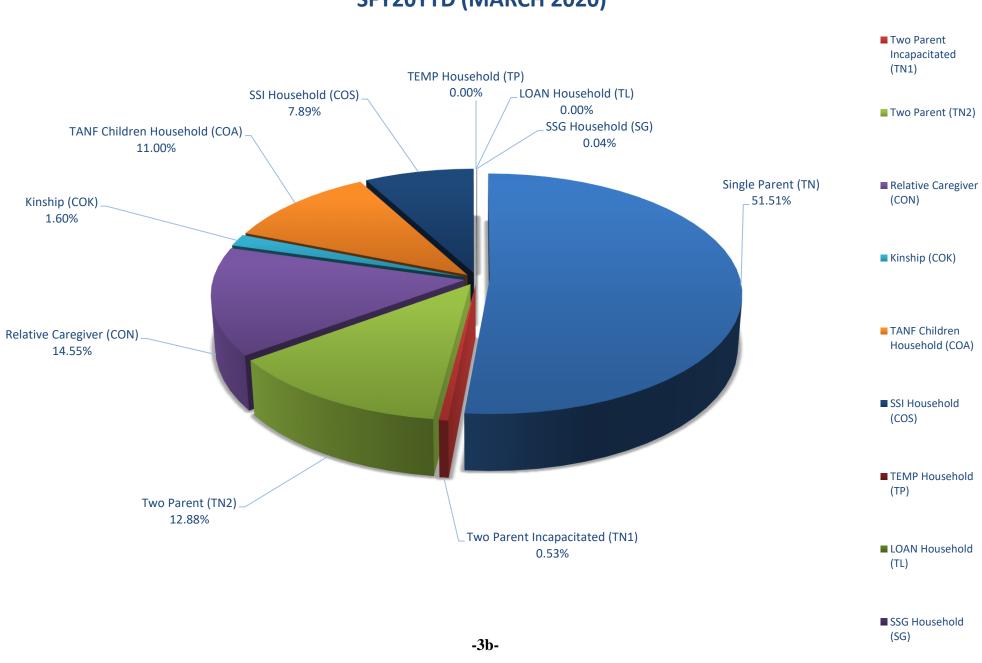
## TANF RECIPIENT PERCENTAGES FOR MONTH OF MARCH 2020







■ Single Parent (TN)



#### TANF CASE TIME LIMIT STATISTICS REPORT

|           | ENDING<br>FIRST | STARTING<br>IMMEDIATELY<br>AFTER FIRST | ENDING<br>SECOND | STARTING<br>IMMEDIATELY<br>AFTER SECOND | ENDING<br>60 MONTH<br>LIFETIME |
|-----------|-----------------|--|------------------|---|--------------------------------|
| MONTH     | 24 MONTHS       | SITOUT                                 | 24 MONTHS        | SITOUT                                  | LIMIT                          |
| SFY05 TOT | 461             | 149                                    | 14               | 4                                       | 29                             |
| SFY05 AVG | 51              | 17                                     | 2                | 0                                       | 3                              |
| SFY06 TOT | 557             | 80                                     | 54               | 4                                       | 59                             |
| SFY06 AVG | 46              | 7                                      | 5                | 0                                       | 5                              |
| SFY07 TOT | 459             | 69                                     | 69               | 5                                       | 42                             |
| SFY07 AVG | 38              | 6                                      | 6                | 0                                       | 4                              |
| SFY08 TOT | 471             | 35                                     | 51               | 5                                       | 40                             |
| SFY08 AVG | 43              | 3                                      | 5                | 0                                       | 4                              |
| SFY09 TOT | 471             | 38                                     | 60               | 4                                       | 55                             |
| SFY09 AVG | 39              | 3                                      | 5                | 0                                       | 5                              |
| SFY10 TOT | 593             | 4                                      | 45               | 2                                       | 55                             |
| SFY10 AVG | 49              | 0                                      | 4                | 0                                       | 5                              |
| SFY11 TOT | 794             | 0                                      | 74               | 3                                       | 58                             |
| SFY11 AVG | 66              | 0                                      | 6                | 0                                       | 5                              |
| SFY12 TOT | 963             | 0                                      | 92               | 30                                      | 74                             |
| SFY12 AVG | 80              | 0                                      | 8                | 3                                       | 6                              |
| SFY13 TOT | 1,026           | 0                                      | 77               | 5                                       | 76                             |
| SFY13 AVG | 86              | 0                                      | 6                | 0                                       | 6                              |
| SFY14 TOT | 1,096           | 0                                      | 113              | 12                                      | 100                            |
| SFY14 AVG | 91              | 0                                      | 9                | 1                                       | 8                              |
| SFY15 TOT | 1,137           | 0                                      | 142              | 10                                      | 128                            |
| SFY15 AVG | 95              | 0                                      | 12               | 1                                       | 11                             |
| SFY16 TOT | 881             | 0                                      | 128              | 18                                      | 98                             |
| SFY16 AVG | 73              | 0                                      | 11               | 2                                       | 8                              |
| SFY17 TOT | 742             | 0                                      | 101              | 18                                      | 98                             |
| SFY17 AVG | 62              | 0                                      | 8                | 2                                       | 8                              |
| SFY18 TOT | 760             | 0                                      | 104              | 18                                      | 86                             |
| SFY18 AVG | 63              | 0                                      | 9                | 2                                       | 7                              |
| SFY19 TOT | 834             | 0                                      | 122              | 20                                      | 107                            |
| SFY19 AVG | 70              | 0                                      | 10               | 2                                       | 9                              |
| JUL 19    | 74              | 0                                      | 12               | 0                                       | 8                              |
| AUG       | 71              | 0                                      | 12               | 1                                       | 7                              |
| SEP       | 68              | 0                                      | 6                | 0                                       | 11                             |
| ОСТ       | 52              | 0                                      | 5                | 0                                       | 9                              |
| NOV       | 50              | 0                                      | 6                | 0                                       | 6                              |
| DEC       | 40              | 0                                      | 8                | 0                                       | 3                              |
| JAN 20    | 52              | 0                                      | 6                | 0                                       | 7                              |
| FEB       | 39              | 0                                      | 3                | 0                                       | 6                              |
| MAR       | 65              | 0                                      | 7                | 0                                       | 9                              |
| APR       |                 |  |                  |   |                                |
| MAY       |                 |  |                  |   |                                |
| JUN       |                 |  |                  |   |                                |
| SFY20 TOT | 511             | 0                                      | 65               | 1                                       | 66                             |
| SFY20 AVG | 57              | 0                                      | 7                | 0                                       | 7                              |

NOTE: OCTOBER 2004 CHANGED FORMAT TO MATCH NEW SOURCE. FIRST MONTH COLUMN 4 AVAILABLE. SFY05 INCOMPLETE. \*SFY08 - SEPTEMBER 2007 DATA NOT AVAILABLE DUE TO PRODUCTION PROBLEMS AND CANNOT BE RECAPTURED.

Source: BRIO REPORT AME99A (JUL 09). CRYSTAL REPORT - FAME\_TIMELIMITS.rpt. THESE ARE CASE COUNTS.

### TANF NEON CASH CASES HARDSHIP REPORT STATE FISCAL YEAR 2020

|                |   |   |   |    |       |       |        |      |        |       | PERCENT TO     | PERCENT TO      |
|----------------|---|---|---|----|-------|-------|--------|------|--------|-------|----------------|-----------------|
|                |   |   |   |    |       |       |        |      |        |       | TOTAL HARDSHIP | TOTAL TANF      |
| JULY 2019      | A | В | C | D  | E     | F     | G      | Н    | I      | TOTAL | CASES          | NEON CASH CASES |
| 24 - 59 MONTHS | 0 | 0 | 4 | 10 | 0     | 0     | 3      | 0    | 21     | 38    | 74.51%         | 0.75%           |
| 60 + MONTHS    | 0 | 0 | 4 | 1  | 0     | 0     | 2      | 1    | 5      | 13    | 25.49%         | 0.26%           |
| TOTAL          | 0 | 0 | 8 | 11 | 0     | 0     | 5      | 1    | 26     | 51    |                | 1.00%           |
|                |   |   |   | J  | UL TO | TAL T | ANF CA | SH C | ASES = | 5,089 |                |                 |
|                |   |   |   |    |       |       |        |      |        |       |                |                 |
| AUGUST 2019    | A | В | C | D  | E     | F     | G      | H    | I      | TOTAL |                |                 |
| 24 - 59 MONTHS | 0 | 0 | 1 | 10 | 0     | 0     | 2      | 0    | 21     | 34    | 65.38%         | 0.68%           |
| 60 + MONTHS    | 0 | 1 | 4 | 3  | 0     | 0     | 2      | 0    | 8      | 18    | 34.62%         | 0.36%           |
| TOTAL          | 0 | 1 | 5 | 13 | 0     | 0     | 4      | 0    | 29     | 52    |                | 1.05%           |
|                |   |   |   | Al | UG TO | TAL T | ANF CA | SH C | ASES = | 4,966 |                |                 |
|                | 1 |   |   |    |       |       |        |      |        | T     |                |                 |
| SEPTEMBER 2019 | A | В | C | D  | E     | F     | G      | H    | I      | TOTAL |                |                 |
| 24 - 59 MONTHS | 0 | 0 | 0 | 11 | 0     | 0     | 2      | 0    | 23     | 36    | 64.29%         | 0.71%           |
| 60 + MONTHS    | 0 | 1 | 2 | 5  | 0     | 0     | 3      | 1    | 8      | 20    | 35.71%         | 0.40%           |
| TOTAL          | 0 | 1 | 2 | 16 | 0     | 0     | 5      | 1    | 31     | 56    |                | 1.11%           |
|                |   |   |   | S  | EP TO | TAL T | ANF CA | SH C | ASES = | 5,056 |                |                 |
|                |   |   |   |    |       |       |        |      |        |       |                |                 |
| OCTOBER 2019   | A | В | C | D  | E     | F     | G      | H    | I      | TOTAL |                |                 |
| 24 - 59 MONTHS | 0 | 0 | 3 | 5  | 0     | 0     | 1      | 0    | 28     | 37    | 67.27%         | 0.71%           |
| 60 + MONTHS    | 0 | 1 | 2 | 6  | 0     | 0     | 4      | 1    | 4      | 18    | 32.73%         | 0.34%           |
| TOTAL          | 0 | 1 | 5 | 11 | 0     | 0     | 5      | 1    | 32     | 55    |                | 1.05%           |
|                |   |   |   | 0  | ст то | TAL T | ANF CA | SH C | ASES = | 5,242 |                |                 |
|                | 1 |   |   |    |       |       |        |      |        |       |                |                 |
| NOVEMBER 2019  | A | В | C | D  | E     | F     | G      | H    | I      | TOTAL |                |                 |
| 24 - 59 MONTHS | 0 | 0 | 3 | 6  | 0     | 0     | 0      | 0    | 31     | 40    | 76.92%         | 0.82%           |
| 60 + MONTHS    | 0 | 1 | 1 | 2  | 0     | 0     | 4      | 1    | 3      | 12    | 23.08%         | 0.24%           |
| TOTAL          | 0 | 1 | 4 | 8  | 0     | 0     | 4      | 1    | 34     | 52    |                | 1.06%           |
|                |   |   |   | N  | OV TO | TAL T | ANF CA | SH C | ASES = | 4,904 |                |                 |
|                |   |   |   |    |       |       |        |      |        |       |                |                 |
| DECEMBER 2019  | A | В | C | D  | E     | F     | G      | H    | I      | TOTAL |                |                 |
| 24 - 59 MONTHS | 1 | 0 | 3 | 6  | 0     | 0     | 1      | 0    | 32     | 43    | 78.18%         | 0.90%           |
| 60 + MONTHS    | 0 | 1 | 1 | 3  | 0     | 0     | 2      | 0    | 5      | 12    | 21.82%         | 0.25%           |
| TOTAL          | 1 | 1 | 4 | 9  | 0     | 0     | 3      | 0    | 37     | 55    |                | 1.15%           |
|                |   |   |   | D  | EC TO | TAL T | ANF CA | SH C | ASES = | 4,765 |                |                 |
| <b>-</b>       | 1 |   |   |    |       |       |        |      |        |       |                |                 |
| JANUARY 2020   | A | В | C | D  | E     | F     | G      | Н    | I      | TOTAL |                |                 |
| 24 - 59 MONTHS | 1 | 0 | 4 | 8  | 0     | 0     | 1      | 0    | 31     | 45    | 80.36%         | 0.88%           |
| 60 + MONTHS    | 0 | 1 | 1 | 4  | 0     | 0     | 1      | 0    | 4      | 11    | 19.64%         | 0.21%           |
| TOTAL          | 1 | 1 | 5 | 12 | 0     | 0     | 2      | 0    | 35     | 56    |                | 1.09%           |
|                |   |   |   | J  | AN TO | TAL T | ANF CA | SH C | ASES = | 5,130 |                |                 |
|                | 1 |   |   |    |       |       |        |      |        | Т     |                |                 |
| FEBRUARY 2020  | A | В | С | D  | E     | F     | G      | Н    | I      | TOTAL |                |                 |
| 24 - 59 MONTHS | 0 | 0 | 5 | 5  | 0     | 0     | 1      | 0    | 35     | 46    | 86.79%         | 0.95%           |
| 60 + MONTHS    | 1 | 1 | 1 | 2  | 0     | 0     | 1      | 0    | 1      | 7     | 13.21%         | 0.14%           |
| TOTAL          | 1 | 1 | 6 | 7  | 0     | 0     | 2      | 0    | 36     | 53    |                | 1.09%           |
|                |   |   |   | F  | ЕВ ТО | TAL T | ANF CA | SH C | ASES = | 4,856 |                |                 |

#### **STATE FISCAL YEAR 2020**

|                  |   |                                      |    |       |       |       |        |        |        |       | PERCENT TO     | PERCENT TO      |
|------------------|---|--------------------------------------|----|-------|-------|-------|--------|--------|--------|-------|----------------|-----------------|
|                  | 1 |                                      |    |       |       |       |        |        |        | Г     | TOTAL HARDSHIP | TOTAL TANF      |
| MARCH 2020       | A | В                                    | С  | D     | E     | F     | G      | H      | I      | TOTAL | CASES          | NEON CASH CASES |
| 24 - 59 MONTHS   | 0 | 0                                    | 3  | 5     | 0     | 0     | 4      | 0      | 34     | 46    | 79.31%         | 0.92%           |
| 60 + MONTHS      | 0 | 2                                    | 0  | 3     | 0     | 0     | 3      | 1      | 3      | 12    | 20.69%         | 0.24%           |
| TOTAL            | 0 | 2                                    | 3  | 8     | 0     | 0     | 7      | 1      | 37     | 58    |                | 1.16%           |
|                  |   |                                      |    | M     | AR TO | TAL T | ANF CA | ASH CA | ASES = | 4,997 |                |                 |
| APRIL 2020       | A | В                                    | С  | D     | E     | F     | G      | Н      | I      | TOTAL |                |                 |
| 24 - 59 MONTHS   |   |                                      |    |       |       |       |        |        |        |       |                |                 |
| 60 + MONTHS      |   |                                      |    |       |       |       |        |        |        |       |                |                 |
| TOTAL            | 0 | 0                                    | 0  | 0     | 0     | 0     | 0      | 0      | 0      |       |                | 0.00%           |
|                  |   |                                      |    | A     | PR TO | TAL T | ANF CA | SH C   | ASES = |       |                |                 |
|                  |   | •                                    |    |       |       |       |        |        |        |       | •              |                 |
| MAY 2020         | A | В                                    | С  | D     | E     | F     | G      | H      | I      | TOTAL |                |                 |
| 24 - 59 MONTHS   |   |                                      |    |       |       |       |        |        |        |       |                |                 |
| 60 + MONTHS      |   |                                      |    |       |       |       |        |        |        |       |                |                 |
| TOTAL            | 0 | 0                                    | 0  | 0     | 0     | 0     | 0      | 0      | 0      |       |                | 0.00%           |
|                  |   |                                      |    | M     | AY TO | TAL T | ANF CA | SH C   | ASES = |       |                |                 |
|                  |   |                                      |    |       |       |       |        |        |        |       |                |                 |
| JUNE 2020        | A | В                                    | C  | D     | E     | F     | G      | Н      | I      | TOTAL |                |                 |
| 24 - 59 MONTHS   |   |                                      |    |       |       |       |        |        |        |       |                |                 |
| 60 + MONTHS      |   |                                      |    |       |       |       |        |        |        |       |                |                 |
| TOTAL            | 0 | 0                                    | 0  | 0     | 0     | 0     | 0      | 0      | 0      |       |                | 0.00%           |
|                  |   |                                      |    | J     | UN TO | TAL T | ANF CA | SH C   | ASES = |       |                |                 |
|                  |   |                                      |    |       |       |       |        |        |        |       |                |                 |
| SFY 2020 TOTAL   | A | В                                    | C  | D     | E     | F     | G      | H      | I      | TOTAL |                |                 |
| 24 - 59 MONTHS   | 2 | 0                                    | 26 | 66    | 0     | 0     | 15     | 0      | 256    | 365   | 74.80%         | 0.81%           |
| 60 + MONTHS      | 1 | 9                                    | 16 | 29    | 0     | 0     | 22     | 5      | 41     | 123   | 25.20%         | 0.27%           |
| TOTAL            | 3 | 9                                    | 42 | 95    | 0     | 0     | 37     | 5      | 297    | 488   |                | 1.08%           |
|                  |   | SFY20 TOTAL TANF CASH CASES = 45,005 |    |       |       |       |        |        |        |       |                |                 |
|                  |   |                                      |    |       |       |       |        |        |        |       |                |                 |
| SFY 2020 AVERAGE | A | В                                    | C  | D     | E     | F     | G      | H      | I      | TOTAL |                |                 |
| 24 - 59 MONTHS   | 0 | 0                                    | 3  | 7     | 0     | 0     | 2      | 0      | 28     | 41    | 74.80%         | 0.81%           |
| 60 + MONTHS      | 0 | 1                                    | 2  | 3     | 0     | 0     | 2      | 1      | 5      | 14    | 25.20%         | 0.27%           |
| TOTAL            | 0 | 1                                    | 5  | 11    | 0     | 0     | 4      | 1      | 33     | 54    |                | 1.08%           |
|                  |   |                                      |    | SFY20 | AVER  | AGE T | ANF CA | SH C   | ASES = | 5,001 |                |                 |

A = REPORT OF ILLNESS INDICATING THE HOH IS ILL OR PHYSICALLY OR MENTALLY INCAPACITATED

B = REPORT OF ILLNESS STATING THE HOH MUST CARE FOR AN ILL OR INCAPACITATED MEMBER OF THEIR HOUSEHOLD

 $C = HOH \: IS \: A \: SINGLE \: CUSTODIAL \: PARENT \: OF \: A \: CHILD \: WHO \: IS \: LESS \: THAN \: ONE \: YEAR \: OF \: AGE \: (12-MONTH \: LIFETIME \: LIMITATION)$ 

D = EXTENSION TO COMPLETE SELF-SUFFICIENCY PLAN

E = HOH IS UNMARRIED PARENT LESS THAN 18 YEARS OLD AND COMPLIES WITH HIGH SCHOOL ATTENDANCE AND LIVING ARRANGEMENT REQUIREMENTS

F = HOH IS 60 YEARS OF AGE OR OLDER, THE CARETAKER OF A CHILD, AND A RELATIVE (OTHER THAN A PARENT) OF THAT CHILD

G = HOH IS SUFFERING FROM OTHER CONDITION OR CIRCUMSTANCE THE SWM DEEMS TO BE A HARDSHIP. CASES WILL BE REVIEWED CASE-BY-CASE

H = HAVING DOMESTIC VIOLENCE HARDSHIP

I = ERP (EMPLOYMENT RETENTION PAYMENT) CONTINUATION (STARTED JULY 2018)

Source: Hardship - AME98A: GREEN BAR OR OUTPUT MANAGER: JOB# WNM00M32 (STATEWIDE TOTALS - REPORT MONTH).

Total TANF NEON Cash Cases - DWSS Minor spreadsheet.

## DISTRICT OFFICE CONCILIATION CASE COUNTS STATE FISCAL YEAR 2020

| District Office       | JUL 19 | AUG   | SEP   | ОСТ   | NOV   | DEC   | JAN 20 | FEB   | MAR   | APR | MAY | JUN              | TOTAL  |
|-----------------------|--------|-------|-------|-------|-------|-------|--------|-------|-------|-----|-----|------------------|--------|
| Belrose               | 40     | 37    | 42    | 42    | 46    | 38    | 46     | 41    | 37    |     |     |                  | 369    |
| Carson City           | 2      | 2     | 1     | 2     | 1     | 1     | 0      | 0     | 0     |     |     |                  | 9      |
| Nellis                | 1      | 1     | 0     | 0     | 0     | 0     | 0      | 1     | 0     |     |     |                  | 3      |
| Craig Road            | 0      | 0     | 0     | 0     | 1     | 0     | 0      | 1     | 0     |     |     |                  | 2      |
| Decatur               | 0      | 0     | 0     | 0     | 0     | 0     | 0      | 1     | 1     |     |     |                  | 2      |
| Durango               | 2      | 3     | 1     | 0     | 1     | 2     | 0      | 1     | 0     |     |     |                  | 10     |
| Elko                  | 0      | 0     | 0     | 1     | 1     | 1     | 1      | 1     | 1     |     |     |                  | 6      |
| Ely                   | 0      | 0     | 0     | 0     | 0     | 0     | 0      | 0     | 0     |     |     |                  | 0      |
| Fallon                | 2      | 1     | 1     | 1     | 0     | 0     | 0      | 0     | 0     |     |     |                  | 5      |
| Flamingo              | 0      | 0     | 0     | 0     | 0     | 1     | 0      | 0     | 1     |     |     |                  | 2      |
| Hawthorne             | 0      | 0     | 0     | 0     | 0     | 0     | 0      | 0     | 0     |     |     |                  | 0      |
| Henderson             | 10     | 10    | 9     | 9     | 8     | 12    | 11     | 13    | 12    |     |     |                  | 94     |
| Community Assist. Ctr | 0      | 0     | 0     | 0     | 0     | 0     | 0      | 0     | 0     |     |     |                  | 0      |
| Cambridge             | 0      | 0     | 0     | 0     | 0     | 0     | 0      | 0     | 0     |     |     |                  | 0      |
| Owens                 | 0      | 0     | 0     | 0     | 1     | 0     | 0      | 1     | 0     |     |     |                  | 2      |
| Pahrump               | 2      | 1     | 1     | 1     | 2     | 2     | 1      | 1     | 1     |     |     |                  | 12     |
| Reno                  | 1      | 3     | 5     | 5     | 6     | 6     | 4      | 5     | 5     |     |     |                  | 40     |
| Sparks                | 0      | 0     | 0     | 0     | 0     | 0     | 0      | 0     | 0     |     |     |                  | 0      |
| Spring Mountain       | 0      | 0     | 1     | 0     | 0     | 0     | 1      | 0     | 0     |     |     |                  | 2      |
| Warm Springs          | 0      | 2     | 1     | 0     | 0     | 0     | 0      | 0     | 0     |     |     |                  | 3      |
| Winnemucca            | 0      | 0     | 0     | 0     | 0     | 0     | 0      | 0     | 0     |     |     |                  | 0      |
| Yerington             | 0      | 0     | 0     | 0     | 0     | 0     | 0      | 0     | 0     |     |     |                  | 0      |
| TOTALS                | 60     | 60    | 62    | 61    | 67    | 63    | 64     | 66    | 58    |     |     |                  | 561    |
| SW TANF CASH          | 8,086  | 8,008 | 7,961 | 8,136 | 7,888 | 7,767 | 7,974  | 7,774 | 7,863 |     |     |                  | 71,457 |
| % TO TANF CASH        | 0.7%   | 0.7%  | 0.8%  | 0.7%  | 0.8%  | 0.8%  | 0.8%   | 0.8%  | 0.7%  |     |     | , and the second | 0.8%   |
| NEON MANDATORY        | 5,089  | 4,966 | 5,056 | 5,242 | 4,904 | 4,765 | 5,130  | 4,856 | 4,997 |     |     |                  | 45,005 |
| % TO NEON MANDATORY   | 1.2%   | 1.2%  | 1.2%  | 1.2%  | 1.4%  | 1.3%  | 1.2%   | 1.4%  | 1.2%  |     |     |                  | 1.2%   |

## DISTRICT OFFICE CONCILIATION CASES CLOSED STATE FISCAL YEAR 2020

| District Office       | JUL 19 | AUG   | SEP   | ОСТ   | NOV   | DEC   | JAN 20 | FEB   | MAR   | APR | MAY | JUN | TOTAL  |
|-----------------------|--------|-------|-------|-------|-------|-------|--------|-------|-------|-----|-----|-----|--------|
| Belrose               | 11     | 12    | 15    | 15    | 17    | 12    | 14     | 14    | 15    |     |     |     | 125    |
| Carson City           | 2      | 1     | 0     | 1     | 0     | 1     | 0      | 0     | 0     |     |     |     | 5      |
| Nellis                | 0      | 1     | 0     | 0     | 0     | 0     | 0      | 1     | 0     |     |     |     | 2      |
| Craig Road            | 0      | 0     | 0     | 0     | 0     | 0     | 0      | 0     | 0     |     |     |     | 0      |
| Decatur               | 0      | 0     | 0     | 0     | 0     | 0     | 0      | 1     | 0     |     |     |     | 1      |
| Durango               | 2      | 1     | 0     | 0     | 0     | 1     | 0      | 1     | 0     |     |     |     | 5      |
| Elko                  | 0      | 0     | 0     | 0     | 0     | 0     | 0      | 0     | 0     |     |     |     | 0      |
| Ely                   | 0      | 0     | 0     | 0     | 0     | 0     | 0      | 0     | 0     |     |     |     | 0      |
| Fallon                | 1      | 0     | 0     | 0     | 0     | 0     | 0      | 0     | 0     |     |     |     | 1      |
| Flamingo              | 0      | 0     | 0     | 0     | 0     | 0     | 0      | 0     | 0     |     |     |     | 0      |
| Hawthorne             | 0      | 0     | 0     | 0     | 0     | 0     | 0      | 0     | 0     |     |     |     | 0      |
| Henderson             | 4      | 3     | 3     | 3     | 1     | 3     | 2      | 4     | 4     |     |     |     | 27     |
| Community Assist Ctr. | 0      | 0     | 0     | 0     | 0     | 0     | 0      | 0     | 0     |     |     |     | 0      |
| Cambridge             | 0      | 0     | 0     | 0     | 0     | 0     | 0      | 0     | 0     |     |     |     | 0      |
| Owens                 | 0      | 0     | 0     | 0     | 0     | 0     | 0      | 0     | 0     |     |     |     | 0      |
| Pahrump               | 1      | 1     | 1     | 1     | 2     | 2     | 1      | 1     | 1     |     |     |     | 11     |
| Reno                  | 0      | 0     | 2     | 1     | 3     | 4     | 2      | 3     | 3     |     |     |     | 18     |
| Sparks                | 0      | 0     | 0     | 0     | 0     | 0     | 0      | 0     | 0     |     |     |     | 0      |
| Spring Mountain       | 0      | 0     | 0     | 0     | 0     | 0     | 1      | 0     | 0     |     |     |     | 1      |
| Warm Springs          | 0      | 1     | 1     | 0     | 0     | 0     | 0      | 0     | 0     |     |     |     | 2      |
| Winnemucca            | 0      | 0     | 0     | 0     | 0     | 0     | 0      | 0     | 0     |     |     |     | 0      |
| Yerington             | 0      | 0     | 0     | 0     | 0     | 0     | 0      | 0     | 0     |     |     |     | 0      |
| TOTALS                | 21     | 20    | 22    | 21    | 23    | 23    | 20     | 25    | 23    |     |     |     | 198    |
| SW TANF CASH          | 8,086  | 8,008 | 7,961 | 8,136 | 7,888 | 7,767 | 7,974  | 7,774 | 7,863 |     |     |     | 71,457 |
| % TO TANF CASH        | 0.3%   | 0.2%  | 0.3%  | 0.3%  | 0.3%  | 0.3%  | 0.3%   | 0.3%  | 0.3%  |     |     |     | 0.3%   |
| NEON MANDATORY        | 5,089  | 4,966 | 5,056 | 5,242 | 4,904 | 4,765 | 5,130  | 4,856 | 4,997 |     |     |     | 45,005 |
| % TO NEON MANDATORY   | 0.4%   | 0.4%  | 0.4%  | 0.4%  | 0.5%  | 0.5%  | 0.4%   | 0.5%  | 0.5%  |     |     |     | 0.4%   |

NOTE: SW TANF CASH = ALL CASH AID CODES (TRUE CASELOAD ONLY).

NOTE: NEON MANDATORY = TN, TN1 & TN2(x2)

Sources: CRYSTAL REPORT-FAME\_CONCILIATION STATUS COUNTS (STATEWIDE).

DWSS CASELOAD PERSONS COUNT FOR SW TRUE TANF CASH CASES (TRANSFER TAB, CELL C71).

NEON MANDATORY = PROJ DWSS MINOR

Welfare Recipients (w/o retros):

Table 1. Percent County Caseload of Total Caseload

NOTE: THIS IS NOT OFFICIAL DWSS CASELOAD; FOR ESTIMATE ONLY

|             |           |         | TANF    | CHILD   | TOTAL   | ADULT/  |         |         |         |         |         | DIS-    |         |         |         |         |         |         |         | AID     | TOTAL   |         |
|-------------|-----------|---------|---------|---------|---------|---------|---------|---------|---------|---------|---------|---------|---------|---------|---------|---------|---------|---------|---------|---------|---------|---------|
| COUNTY      | POP       | POP %   | CASH    | ONLY    | CASH    | ACA MED | PWC     | NCU     | MCB     | AGED    | BLIND   | ABLED   | QMB     | SLMB    | QI      | COUNTY  | MAABD   | CWXIX   | CODE 61 | CW/61   | MED     | SNAP    |
| Carson City | 57,550    | 1.85%   | 86.20%  | 82.32%  | 1.08%   | 1.72%   | 1.64%   | 2.86%   | 3.23%   | 1.98%   | 2.52%   | 2.16%   | 2.42%   | 2.62%   | 2.93%   | 4.75%   | 2.32%   | 1.25%   | 4.00%   | 1.30%   | 1.78%   | 1.65%   |
| Churchill   | 26,506    | 0.85%   | 0.63%   | 0.76%   | 0.61%   | 0.80%   | 0.77%   | 0.81%   | 0.81%   | 0.98%   | 1.76%   | 1.03%   | 1.02%   | 0.95%   | 0.98%   | 0.99%   | 1.01%   | 0.81%   | 1.33%   | 0.82%   | 0.83%   | 0.76%   |
| Clark       | 2,288,837 | 73.72%  | 86.20%  | 82.32%  | 77.26%  | 79.19%  | 80.41%  | 73.66%  | 66.13%  | 78.80%  | 73.80%  | 76.97%  | 74.17%  | 72.23%  | 72.02%  | 67.99%  | 75.64%  | 79.52%  | 29.33%  | 78.50%  | 79.07%  | 80.93%  |
| Douglas     | 50,439    | 1.62%   | 0.24%   | 0.45%   | 9.23%   | 0.75%   | 0.63%   | 0.86%   | 0.00%   | 0.58%   | 1.01%   | 0.64%   | 0.82%   | 1.17%   | 1.11%   | 1.49%   | 0.77%   | 0.58%   | 3.00%   | 0.63%   | 0.70%   | 0.52%   |
| Elko        | 56,532    | 1.82%   | 0.98%   | 0.58%   | 0.77%   | 1.26%   | 1.39%   | 1.23%   | 0.00%   | 0.96%   | 1.76%   | 1.03%   | 1.22%   | 1.18%   | 1.18%   | 2.62%   | 1.11%   | 0.98%   | 8.00%   | 1.13%   | 1.28%   | 1.10%   |
| Esmeralda   | 1,012     | 0.03%   | 0.00%   | 0.06%   | 0.02%   | 0.02%   | 0.02%   | 0.01%   | 0.00%   | 0.01%   | 0.00%   | 0.01%   | 0.02%   | 0.02%   | 0.03%   | 0.00%   | 0.02%   | 0.00%   | 0.00%   | 0.00%   | 0.02%   | 0.02%   |
| Eureka      | 2,061     | 0.07%   | 0.02%   | 0.00%   | 0.01%   | 0.03%   | 0.02%   | 0.02%   | 0.00%   | 0.03%   | 0.00%   | 0.03%   | 0.03%   | 0.07%   | 0.02%   | 0.00%   | 0.04%   | 0.03%   | 0.00%   | 0.03%   | 0.03%   | 0.02%   |
| Humboldt    | 17,376    | 0.56%   | 0.29%   | 0.49%   | 0.33%   | 0.42%   | 0.50%   | 0.50%   | 1.61%   | 0.45%   | 0.00%   | 0.45%   | 0.54%   | 0.47%   | 0.48%   | 0.85%   | 0.48%   | 0.46%   | 1.00%   | 0.47%   | 0.47%   | 0.42%   |
| Lander      | 6,496     | 0.21%   | 0.09%   | 0.00%   | 0.05%   | 0.12%   | 0.12%   | 0.14%   | 0.00%   | 0.13%   | 0.00%   | 0.15%   | 0.16%   | 0.12%   | 0.12%   | 0.35%   | 0.15%   | 0.09%   | 0.00%   | 0.09%   | 0.13%   | 0.11%   |
| Lincoln     | 5,212     | 0.17%   | 0.14%   | 0.06%   | 0.10%   | 0.13%   | 0.13%   | 0.22%   | 0.00%   | 0.12%   | 0.00%   | 0.11%   | 0.17%   | 0.21%   | 0.06%   | 0.57%   | 0.14%   | 0.02%   | 0.67%   | 0.03%   | 0.13%   | 0.11%   |
| Lyon        | 56,052    | 1.81%   | 0.63%   | 1.42%   | 0.82%   | 1.49%   | 1.43%   | 1.72%   | 4.84%   | 1.21%   | 1.76%   | 1.72%   | 2.01%   | 2.07%   | 2.66%   | 1.63%   | 1.80%   | 1.67%   | 33.67%  | 2.32%   | 1.54%   | 1.41%   |
| Mineral     | 4,734     | 0.15%   | 0.25%   | 0.34%   | 0.26%   | 0.18%   | 0.16%   | 0.11%   | 0.81%   | 0.23%   | 1.01%   | 0.26%   | 0.34%   | 0.28%   | 0.31%   | 0.92%   | 0.29%   | 0.08%   | 0.00%   | 0.08%   | 0.19%   | 0.17%   |
| Nye         | 47,398    | 1.53%   | 1.08%   | 2.28%   | 1.36%   | 2.23%   | 1.61%   | 1.14%   | 4.84%   | 1.56%   | 2.02%   | 2.29%   | 2.65%   | 3.42%   | 3.97%   | 1.98%   | 2.48%   | 1.30%   | 2.00%   | 1.31%   | 2.00%   | 2.15%   |
| Pershing    | 6,986     | 0.23%   | 0.07%   | 0.12%   | 0.08%   | 0.13%   | 0.13%   | 0.15%   | 0.00%   | 0.11%   | 0.00%   | 0.15%   | 0.19%   | 0.23%   | 0.17%   | 0.64%   | 0.17%   | 0.14%   | 0.00%   | 0.13%   | 0.14%   | 0.12%   |
| Storey      | 4,240     | 0.14%   | 0.00%   | 0.10%   | 0.03%   | 0.04%   | 0.03%   | 0.01%   | 0.00%   | 0.02%   | 0.00%   | 0.03%   | 0.04%   | 0.09%   | 0.08%   | 0.07%   | 0.04%   | 0.03%   | 0.33%   | 0.03%   | 0.04%   | 0.03%   |
| Washoe      | 462,704   | 14.90%  | 8.14%   | 9.54%   | 7.86%   | 11.23%  | 10.76%  | 16.42%  | 17.74%  | 12.66%  | 14.11%  | 12.64%  | 13.96%  | 14.61%  | 13.68%  | 14.45%  | 13.27%  | 12.86%  | 16.67%  | 12.93%  | 11.42%  | 10.24%  |
| White Pine  | 10,803    | 0.35%   | 0.10%   | 0.19%   | 0.12%   | 0.25%   | 0.23%   | 0.13%   | 0.00%   | 0.17%   | 0.25%   | 0.29%   | 0.26%   | 0.27%   | 0.20%   | 0.71%   | 0.26%   | 0.19%   | 0.00%   | 0.18%   | 0.24%   | 0.25%   |
| State       | 3,104,938 | 100.00% | 185.07% | 181.03% | 100.00% | 100.00% | 100.00% | 100.00% | 100.00% | 100.00% | 100.00% | 100.00% | 100.00% | 100.00% | 100.00% | 100.00% | 100.00% | 100.00% | 100.00% | 100.00% | 100.00% | 100.00% |

NOTE: June 2018 was SNAP highest statewide recipient count (455,607) on AME44A

NOTE: "NCU" (NV Checkup) is not Title XIX Medicaid and is not included in "TOT MED".

NOTE: "TANF CASH" Includes all Cash Aid Codes with the exception of Child Only Aid Codes.

NOTE: "ADULT/ACA MED" is all Medicaid Aid Codes that are not PWC, MAABD or CW. Formerly labled as "TANF MED".

NOTE: All Cash Aid Codes Have Been Delinked From Medicaid. Cash Aid Codes Have A Dual Aid Code For Tanf Med. Total Tanf Cash Is Not Included In Total Medicaid.

NOTE: PWC = Pregnant Women & Children; Previously Known As CHAP

Sources: DWSS Monthly Report AME44A (County), a snapshot in time as of run date 4/1/20. It is an estimate only and must be qualified as such if used either verbally or in written form.

Population:

Welfare Recipients (w/o retros):

Table 2. Percent County Caseload of County Population

NOTE: THIS IS NOT OFFICIAL DWSS CASELOAD; FOR ESTIMATE ONLY

|             |           |         |        | CHILD | TOTAL | ADULT/  |       |       |       |       |       | DIS-  |       |       |       |        |       |       | AID     | TOTAL | TOT    |        |
|-------------|-----------|---------|--------|-------|-------|---------|-------|-------|-------|-------|-------|-------|-------|-------|-------|--------|-------|-------|---------|-------|--------|--------|
| COUNTY      | POP       | POP %   | CASH   | ONLY  | CASH  | ACA MED | PWC   | NCU   | MCB   | AGED  | BLIND | ABLED | QMB   | SLMB  | QI    | COUNTY | MAABD | CWXIX | CODE 61 | CW/61 | MED    | SNAP   |
| Carson City | 57,550    | 1.85%   | 18.80% | 9.58% | 0.40% | 7.80%   | 7.31% | 1.34% | 0.01% | 0.59% | 0.02% | 1.63% | 1.09% | 0.51% | 0.33% | 0.12%  | 4.28% | 0.31% | 0.02%   | 0.34% | 19.73% | 12.20% |
| Churchill   | 26,506    | 0.85%   | 0.30%  | 0.19% | 0.49% | 7.90%   | 7.49% | 0.83% | 0.00% | 0.63% | 0.03% | 1.69% | 1.00% | 0.40% | 0.24% | 0.05%  | 4.04% | 0.45% | 0.02%   | 0.46% | 19.90% | 12.25% |
| Clark       | 2,288,837 | 73.72%  | 0.47%  | 0.24% | 0.71% | 9.02%   | 9.01% | 0.87% | 0.00% | 0.59% | 0.01% | 1.46% | 0.84% | 0.36% | 0.20% | 0.04%  | 3.50% | 0.50% | 0.00%   | 0.51% | 22.05% | 15.04% |
| Douglas     | 50,439    | 1.62%   | 0.06%  | 0.06% | 3.87% | 3.87%   | 3.21% | 0.46% | 0.00% | 0.20% | 0.01% | 0.55% | 0.42% | 0.26% | 0.14% | 0.04%  | 1.62% | 0.17% | 0.02%   | 0.18% | 8.89%  | 4.43%  |
| Elko        | 56,532    | 1.82%   | 0.22%  | 0.07% | 0.29% | 5.80%   | 6.31% | 0.59% | 0.00% | 0.29% | 0.01% | 0.79% | 0.56% | 0.24% | 0.13% | 0.07%  | 2.09% | 0.25% | 0.04%   | 0.30% | 14.50% | 8.24%  |
| Esmeralda   | 1,012     | 0.03%   | 0.00%  | 0.40% | 0.40% | 5.83%   | 4.55% | 0.30% | 0.00% | 0.20% | 0.00% | 0.59% | 0.49% | 0.20% | 0.20% | 0.00%  | 1.68% | 0.00% | 0.00%   | 0.00% | 12.06% | 7.91%  |
| Eureka      | 2,061     | 0.07%   | 0.10%  | 0.00% | 0.10% | 3.35%   | 3.01% | 0.29% | 0.00% | 0.24% | 0.00% | 0.73% | 0.44% | 0.39% | 0.05% | 0.00%  | 1.84% | 0.19% | 0.00%   | 0.19% | 8.39%  | 4.37%  |
| Humboldt    | 17,376    | 0.56%   | 0.21%  | 0.19% | 0.40% | 6.36%   | 7.45% | 0.78% | 0.01% | 0.44% | 0.00% | 1.12% | 0.80% | 0.31% | 0.18% | 0.07%  | 2.92% | 0.39% | 0.02%   | 0.40% | 17.15% | 10.20% |
| Lander      | 6,496     | 0.21%   | 0.17%  | 0.00% | 0.17% | 4.94%   | 4.77% | 0.60% | 0.00% | 0.34% | 0.00% | 1.03% | 0.63% | 0.20% | 0.12% | 0.08%  | 2.40% | 0.20% | 0.00%   | 0.20% | 12.32% | 6.88%  |
| Lincoln     | 5,212     | 0.17%   | 0.35%  | 0.08% | 0.42% | 6.52%   | 6.37% | 1.13% | 0.00% | 0.40% | 0.00% | 0.96% | 0.86% | 0.46% | 0.08% | 0.15%  | 2.92% | 0.06% | 0.04%   | 0.10% | 15.90% | 8.92%  |
| Lyon        | 56,052    | 1.81%   | 0.14%  | 0.17% | 0.31% | 6.92%   | 6.56% | 0.83% | 0.01% | 0.37% | 0.01% | 1.33% | 0.93% | 0.42% | 0.31% | 0.04%  | 3.41% | 0.43% | 0.18%   | 0.61% | 17.51% | 10.67% |
| Mineral     | 4,734     | 0.15%   | 0.68%  | 0.49% | 1.16% | 9.65%   | 8.68% | 0.65% | 0.02% | 0.84% | 0.08% | 2.41% | 1.88% | 0.68% | 0.42% | 0.27%  | 6.59% | 0.25% | 0.00%   | 0.25% | 25.20% | 15.27% |
| Nye         | 47,398    | 1.53%   | 0.28%  | 0.32% | 0.61% | 12.25%  | 8.73% | 0.65% | 0.01% | 0.56% | 0.02% | 2.10% | 1.45% | 0.81% | 0.54% | 0.06%  | 5.54% | 0.40% | 0.01%   | 0.41% | 26.95% | 19.28% |
| Pershing    | 6,986     | 0.23%   | 0.13%  | 0.11% | 0.24% | 5.01%   | 4.91% | 0.59% | 0.00% | 0.27% | 0.00% | 0.93% | 0.72% | 0.37% | 0.16% | 0.13%  | 2.58% | 0.29% | 0.00%   | 0.29% | 12.78% | 7.59%  |
| Storey      | 4,240     | 0.14%   | 0.00%  | 0.17% | 0.17% | 2.31%   | 1.79% | 0.07% | 0.00% | 0.09% | 0.00% | 0.35% | 0.24% | 0.24% | 0.12% | 0.02%  | 1.06% | 0.09% | 0.02%   | 0.12% | 5.28%  | 2.71%  |
| Washoe      | 462,704   | 14.90%  | 0.22%  | 0.14% | 0.36% | 6.32%   | 5.96% | 0.96% | 0.00% | 0.47% | 0.01% | 1.19% | 0.78% | 0.36% | 0.19% | 0.04%  | 3.04% | 0.40% | 0.01%   | 0.41% | 15.75% | 9.41%  |
| White Pine  | 10,803    | 0.35%   | 0.12%  | 0.12% | 0.24% | 6.14%   | 5.42% | 0.32% | 0.00% | 0.27% | 0.01% | 1.18% | 0.63% | 0.29% | 0.12% | 0.09%  | 2.59% | 0.25% | 0.00%   | 0.25% | 14.40% | 9.93%  |
| State       | 3,104,938 | 100.00% | 0.40%  | 0.22% | 0.68% | 8.39%   | 8.26% | 0.87% | 0.00% | 0.55% | 0.01% | 1.40% | 0.84% | 0.36% | 0.21% | 0.05%  | 3.41% | 0.47% | 0.01%   | 0.48% | 20.55% | 13.70% |

NOTE: June 2018 was SNAP highest statewide recipient count (455,607) on AME44A

"NCU" (NV Checkup) is not Title XIX Medicaid and is not included in "TOT MED".

NOTE: "TANF CASH" Includes all Cash Aid Codes with the exception of Child Only Aid Codes.

NOTE: "ADULT/ACA MED" is all Medicaid Aid Codes that are not PWC, MAABD or CW. Formerly labled as "TANF MED".

NOTE: All Cash Aid Codes Have Been Delinked From Medicaid. Cash Aid Codes Have A Dual Aid Code For Tanf Med. Total Tanf Cash Is Not Included In Total Medicaid.

NOTE: PWC = Pregnant Women & Children; Previously Known As CHAP

Sources: DWSS Monthly Report AME44A (County), a snapshot in time as of run date 4/1/20. It is an estimate only and must be qualified as such if used either verbally or in written form.

Population:

NOTE:

Table 3. Percent County Caseload of Total Statewide Population

NOTE: THIS IS NOT OFFICIAL DWSS CASELOAD; FOR ESTIMATE ONLY

|             |           |         |         | CHILD   | TOTAL   | ADULT/  |         |         |         |         |         | DIS-    |         |         |         |         |         |         | AID     | TOTAL   | TOT      |          |
|-------------|-----------|---------|---------|---------|---------|---------|---------|---------|---------|---------|---------|---------|---------|---------|---------|---------|---------|---------|---------|---------|----------|----------|
| COUNTY      | POP       | POP %   | CASH    | ONLY    | CASH    | ACA MED | PWC     | NCU     | MCB     | AGED    | BLIND   | ABLED   | QMB     | SLMB    | QI      | COUNTY  | MAABD   | CWXIX   | CODE 61 | CW/61   | MED      | SNAP     |
| Carson City | 57,550    | 1.85%   | 0.3485% | 0.1777% | 0.0073% | 0.1445% | 0.1355% | 0.0249% | 0.0001% | 0.0109% | 0.0003% | 0.0302% | 0.0202% | 0.0095% | 0.0061% | 0.0022% | 0.0794% | 0.0058% | 0.0004% | 0.0062% | 0.3657%  | 0.2261%  |
| Churchill   | 26,506    | 0.85%   | 0.0025% | 0.0016% | 0.0042% | 0.0675% | 0.0640% | 0.0071% | 0.0000% | 0.0053% | 0.0002% | 0.0145% | 0.0085% | 0.0034% | 0.0020% | 0.0005% | 0.0345% | 0.0038% | 0.0001% | 0.0039% | 0.1699%  | 0.1046%  |
| Clark       | 2,288,837 | 73.72%  | 0.3485% | 0.1777% | 0.5261% | 6.6461% | 6.6447% | 0.6428% | 0.0026% | 0.4321% | 0.0094% | 1.0783% | 0.6201% | 0.2629% | 0.1490% | 0.0309% | 2.5828% | 0.3721% | 0.0028% | 0.3749% | 16.2511% | 11.0868% |
| Douglas     | 50,439    | 1.62%   | 0.0010% | 0.0010% | 0.0629% | 0.0629% | 0.0522% | 0.0075% | 0.0000% | 0.0032% | 0.0001% | 0.0090% | 0.0068% | 0.0043% | 0.0023% | 0.0007% | 0.0263% | 0.0027% | 0.0003% | 0.0030% | 0.1444%  | 0.0719%  |
| Elko        | 56,532    | 1.82%   | 0.0040% | 0.0013% | 0.0052% | 0.1057% | 0.1148% | 0.0108% | 0.0000% | 0.0052% | 0.0002% | 0.0145% | 0.0102% | 0.0043% | 0.0024% | 0.0012% | 0.0380% | 0.0046% | 0.0008% | 0.0054% | 0.2639%  | 0.1501%  |
| Esmeralda   | 1,012     | 0.03%   | 0.0000% | 0.0001% | 0.0001% | 0.0019% | 0.0015% | 0.0001% | 0.0000% | 0.0001% | 0.0000% | 0.0002% | 0.0002% | 0.0001% | 0.0001% | 0.0000% | 0.0005% | 0.0000% | 0.0000% | 0.0000% | 0.0039%  | 0.0026%  |
| Eureka      | 2,061     | 0.07%   | 0.0001% | 0.0000% | 0.0001% | 0.0022% | 0.0020% | 0.0002% | 0.0000% | 0.0002% | 0.0000% | 0.0005% | 0.0003% | 0.0003% | 0.0000% | 0.0000% | 0.0012% | 0.0001% | 0.0000% | 0.0001% | 0.0056%  | 0.0029%  |
| Humboldt    | 17,376    | 0.56%   | 0.0012% | 0.0011% | 0.0023% | 0.0356% | 0.0417% | 0.0043% | 0.0001% | 0.0025% | 0.0000% | 0.0063% | 0.0045% | 0.0017% | 0.0010% | 0.0004% | 0.0163% | 0.0022% | 0.0001% | 0.0023% | 0.0960%  | 0.0571%  |
| Lander      | 6,496     | 0.21%   | 0.0004% | 0.0000% | 0.0004% | 0.0103% | 0.0100% | 0.0013% | 0.0000% | 0.0007% | 0.0000% | 0.0022% | 0.0013% | 0.0004% | 0.0003% | 0.0002% | 0.0050% | 0.0004% | 0.0000% | 0.0004% | 0.0258%  | 0.0144%  |
| Lincoln     | 5,212     | 0.17%   | 0.0006% | 0.0001% | 0.0007% | 0.0110% | 0.0107% | 0.0019% | 0.0000% | 0.0007% | 0.0000% | 0.0016% | 0.0014% | 0.0008% | 0.0001% | 0.0003% | 0.0049% | 0.0001% | 0.0001% | 0.0002% | 0.0267%  | 0.0150%  |
| Lyon        | 56,052    | 1.81%   | 0.0025% | 0.0031% | 0.0056% | 0.1249% | 0.1184% | 0.0150% | 0.0002% | 0.0066% | 0.0002% | 0.0241% | 0.0168% | 0.0075% | 0.0055% | 0.0007% | 0.0615% | 0.0078% | 0.0033% | 0.0111% | 0.3161%  | 0.1926%  |
| Mineral     | 4,734     | 0.15%   | 0.0010% | 0.0007% | 0.0018% | 0.0147% | 0.0132% | 0.0010% | 0.0000% | 0.0013% | 0.0001% | 0.0037% | 0.0029% | 0.0010% | 0.0006% | 0.0004% | 0.0100% | 0.0004% | 0.0000% | 0.0004% | 0.0384%  | 0.0233%  |
| Nye         | 47,398    | 1.53%   | 0.0043% | 0.0049% | 0.0093% | 0.1871% | 0.1332% | 0.0100% | 0.0002% | 0.0085% | 0.0003% | 0.0321% | 0.0221% | 0.0124% | 0.0082% | 0.0009% | 0.0846% | 0.0061% | 0.0002% | 0.0063% | 0.4113%  | 0.2943%  |
| Pershing    | 6,986     | 0.23%   | 0.0003% | 0.0003% | 0.0005% | 0.0113% | 0.0110% | 0.0013% | 0.0000% | 0.0006% | 0.0000% | 0.0021% | 0.0016% | 0.0008% | 0.0004% | 0.0003% | 0.0058% | 0.0006% | 0.0000% | 0.0006% | 0.0288%  | 0.0171%  |
| Storey      | 4,240     | 0.14%   | 0.0000% | 0.0002% | 0.0002% | 0.0032% | 0.0024% | 0.0001% | 0.0000% | 0.0001% | 0.0000% | 0.0005% | 0.0003% | 0.0003% | 0.0002% | 0.0000% | 0.0014% | 0.0001% | 0.0000% | 0.0002% | 0.0072%  | 0.0037%  |
| Washoe      | 462,704   | 14.90%  | 0.0329% | 0.0206% | 0.0535% | 0.9423% | 0.8888% | 0.1433% | 0.0007% | 0.0694% | 0.0018% | 0.1771% | 0.1167% | 0.0532% | 0.0283% | 0.0066% | 0.4531% | 0.0602% | 0.0016% | 0.0618% | 2.3467%  | 1.4025%  |
| White Pine  | 10,803    | 0.35%   | 0.0004% | 0.0004% | 0.0008% | 0.0214% | 0.0189% | 0.0011% | 0.0000% | 0.0009% | 0.0000% | 0.0041% | 0.0022% | 0.0010% | 0.0004% | 0.0003% | 0.0090% | 0.0009% | 0.0000% | 0.0009% | 0.0501%  | 0.0346%  |
| State       | 3,104,938 | 100.00% | 0.4043% | 0.2158% | 0.6810% | 8.3924% | 8.2632% | 0.8726% | 0.0040% | 0.5483% | 0.0128% | 1.4009% | 0.8362% | 0.3639% | 0.2069% | 0.0455% | 3.4145% | 0.4679% | 0.0097% | 0.4776% | 20.5517% | 13.6994% |

NOTE: June 2018 was SNAP highest statewide recipient count (455,607) on AME44A

NOTE: "NCU" (NV Checkup) is not Title XIX Medicaid and is not included in "TOT MED".

NOTE: "TANF CASH" Includes all Cash Aid Codes with the exception of Child Only Aid Codes.

NOTE: "ADULT/ACA MED" is all Medicaid Aid Codes that are not PWC, MAABD or CW. Formerly labled as "TANF MED".

NOTE: All Cash Aid Codes Have Been Delinked From Medicaid. Cash Aid Codes Have A Dual Aid Code For Tanf Med. Total Tanf Cash Is Not Included In Total Medicaid.

NOTE: PWC = Pregnant Women & Children; Previously Known As CHAP

Sources: DWSS Monthly Report AME44A (County), a snapshot in time as of run date 4/1/20. It is an estimate only and must be qualified as such if used either verbally or in written form.

Population:

#### STATE FISCAL YEAR 2020 (TO DATE) ESTIMATED TANF CASH RECIPIENTS AND EXPENDITURES BY COUNTY

|             |         |         |         |         |         |         |         |         |         |        |        |        |             |             |              | ESTIMATED | ESTIMATED |
|-------------|---------|---------|---------|---------|---------|---------|---------|---------|---------|--------|--------|--------|-------------|-------------|--------------|-----------|-----------|
|             |         |         |         |         |         |         |         |         |         |        |        |        |             | SFYTD20 AVG | SFYTD20 AVG  | ADULTS    | CHILDREN  |
| COUNTY      | JUL 19  | AUG 19  | SEP 19  | OCT 19  | NOV 19  | DEC 19  | JAN 20  | FEB 20  | MAR 20  | APR 20 | MAY 20 | JUN 20 | SFYTD20 AVG | RECIPIENTS  | EXPENDITURES | @ 25.6%   | @ 74.4%   |
| Carson City | 1.15%   | 1.11%   | 1.15%   | 1.11%   | 1.16%   | 1.15%   | 1.16%   | 1.13%   | 1.08%   |        |        |        | 1.13%       | 232         | \$30,649     | 59        | 173       |
| Churchill   | 0.64%   | 0.65%   | 0.63%   | 0.60%   | 0.64%   | 0.63%   | 0.66%   | 0.65%   | 0.61%   |        |        |        | 0.64%       | 130         | \$17,186     | 33        | 97        |
| Clark       | 84.67%  | 85.09%  | 84.99%  | 85.05%  | 84.91%  | 84.71%  | 84.66%  | 84.72%  | 77.26%  |        |        |        | 84.01%      | 17,233      | \$2,273,327  | 4,412     | 12,821    |
| Douglas     | 0.26%   | 0.28%   | 0.28%   | 0.26%   | 0.28%   | 0.30%   | 0.29%   | 0.30%   | 9.23%   |        |        |        | 1.28%       | 262         | \$34,512     | 67        | 195       |
| Elko        | 0.66%   | 0.69%   | 0.68%   | 0.71%   | 0.75%   | 0.87%   | 0.95%   | 0.90%   | 0.77%   |        |        |        | 0.77%       | 159         | \$20,944     | 41        | 118       |
| Esmeralda   | 0.02%   | 0.00%   | 0.00%   | 0.00%   | 0.00%   | 0.00%   | 0.00%   | 0.00%   | 0.02%   |        |        |        | 0.00%       | 1           | \$103        | 0         | 1         |
| Eureka      | 0.00%   | 0.00%   | 0.01%   | 0.00%   | 0.00%   | 0.00%   | 0.01%   | 0.01%   | 0.01%   |        |        |        | 0.00%       | 1           | \$106        | 0         | 1         |
| Humboldt    | 0.35%   | 0.28%   | 0.29%   | 0.27%   | 0.26%   | 0.33%   | 0.29%   | 0.34%   | 0.33%   |        |        |        | 0.30%       | 62          | \$8,211      | 16        | 46        |
| Lander      | 0.05%   | 0.05%   | 0.04%   | 0.07%   | 0.04%   | 0.05%   | 0.06%   | 0.06%   | 0.05%   |        |        |        | 0.05%       | 10          | \$1,373      | 3         | 7         |
| Lincoln     | 0.11%   | 0.08%   | 0.07%   | 0.08%   | 0.10%   | 0.11%   | 0.12%   | 0.11%   | 0.10%   |        |        |        | 0.10%       | 20          | \$2,629      | 5         | 15        |
| Lyon        | 0.95%   | 0.99%   | 1.01%   | 0.96%   | 0.95%   | 0.97%   | 0.89%   | 0.86%   | 0.82%   |        |        |        | 0.93%       | 191         | \$25,260     | 49        | 142       |
| Mineral     | 0.26%   | 0.26%   | 0.29%   | 0.27%   | 0.33%   | 0.30%   | 0.33%   | 0.30%   | 0.26%   |        |        |        | 0.29%       | 60          | \$7,863      | 15        | 45        |
| Nye         | 1.84%   | 1.72%   | 1.67%   | 1.60%   | 1.50%   | 1.57%   | 1.63%   | 1.63%   | 1.36%   |        |        |        | 1.61%       | 331         | \$43,641     | 85        | 246       |
| Pershing    | 0.08%   | 0.07%   | 0.10%   | 0.10%   | 0.10%   | 0.06%   | 0.08%   | 0.08%   | 0.08%   |        |        |        | 0.08%       | 17          | \$2,261      | 4         | 13        |
| Storey      | 0.04%   | 0.04%   | 0.04%   | 0.04%   | 0.04%   | 0.04%   | 0.04%   | 0.04%   | 0.03%   |        |        |        | 0.04%       | 7           | \$963        | 2         | 5         |
| Washoe      | 8.81%   | 8.57%   | 8.62%   | 8.77%   | 8.84%   | 8.77%   | 8.70%   | 8.72%   | 7.86%   |        |        |        | 8.63%       | 1,770       | \$233,476    | 453       | 1,317     |
| White Pine  | 0.12%   | 0.13%   | 0.14%   | 0.14%   | 0.10%   | 0.15%   | 0.14%   | 0.17%   | 0.12%   |        |        |        | 0.13%       | 28          | \$3,638      | 7         | 21        |
| State       | 100.00% | 100.00% | 100.00% | 100.00% | 100.00% | 100.00% | 100.00% | 100.00% | 100.00% | -      |        |        | 100.00%     | 20,514      | \$2,706,142  | 5,252     | 15,262    |

| JUL REC | 20,937      |   | AUG REC | 20,535      |    | SEP REC | 20,703      |    | OCT REC | 21,479      |   | SFYTD20 AVO |
|---------|-------------|---|---------|-------------|----|---------|-------------|----|---------|-------------|---|-------------|
| NOV REC | 20,351      |   | DEC REC | 19,826      |    | JAN REC | 20,603      |    | FEB REC | 19,955      | = | 20,514      |
| MAR REC | 20,239      |   | APR REC |             |    | MAY REC |             |    | JUN REC |             |   |             |
|         |             | - |         |             | =' |         |             | =' |         |             |   |             |
| JUL \$  | \$2,732,603 |   | AUG \$  | \$2,728,867 |    | SEP \$  | \$2,753,076 |    | OCT \$  | \$2,778,711 |   | SFYTD20 AVO |
| NOV \$  | \$2,713,210 |   | DEC \$  | \$2,664,182 |    | JAN \$  | 2,678,198   |    | FEB \$  | \$2,663,937 | = | \$2,706,142 |
| MAR \$  | \$2,642,497 |   | APR \$  |             |    | MAY \$  |             |    | JUN \$  |             |   |             |

All figures are estimates only and must be qualified as such if used either verbally or in written form. May not sum due to rounding.

Source: AME44A GLOBALS for county percentages (DAAG TAB); AME44A DEMOGRAPHICS for estimated percentage of adults and children; DWSS Caseload Histories for TANF Recipients & Expenditures.

#### STATE FISCAL YEAR 2020 (TO DATE) ESTIMATED SNAP RECIPIENTS AND EXPENDITURES BY COUNTY

|             |         |         |         |         |         |         |         |         |        |        |        |        |             |             |              | ESTIMATED | ESTIMATED |
|-------------|---------|---------|---------|---------|---------|---------|---------|---------|--------|--------|--------|--------|-------------|-------------|--------------|-----------|-----------|
|             |         |         |         |         |         |         |         |         |        |        |        |        |             | SFYTD20 AVG | SFYTD20 AVG  | ADULTS    | CHILDREN  |
| COUNTY      | JUL 19  | AUG 19  | SEP 19  | OCT 19  | NOV 19  | DEC 19  | JAN 20  | FEB 20  | MAR 20 | APR 20 | MAY 20 | JUN 20 | SFYTD20 AVG | RECIPIENTS  | EXPENDITURES | @ 57.1%   | @ 42.9%   |
| Carson City | 1.66%   | 1.65%   | 1.66%   | 1.63%   | 1.63%   | 1.64%   | 1.65%   | 1.66%   |        |        |        |        | 1.65%       | 6,884       | \$800,989    | 3,931     | 2,953     |
| Churchill   | 0.81%   | 0.81%   | 0.80%   | 0.79%   | 0.80%   | 0.79%   | 0.79%   | 0.79%   |        |        |        |        | 0.80%       | 3,329       | \$387,372    | 1,901     | 1,428     |
| Clark       | 80.56%  | 80.68%  | 80.74%  | 80.80%  | 80.79%  | 80.70%  | 80.69%  | 80.64%  |        |        |        |        | 80.70%      | 337,030     | \$39,212,948 | 192,444   | 144,586   |
| Douglas     | 0.55%   | 0.54%   | 0.53%   | 0.53%   | 0.52%   | 0.52%   | 0.51%   | 0.52%   |        |        |        |        | 0.53%       | 2,202       | \$256,176    | 1,257     | 945       |
| Elko        | 1.14%   | 1.13%   | 1.11%   | 1.12%   | 1.12%   | 1.13%   | 1.11%   | 1.12%   |        |        |        |        | 1.12%       | 4,693       | \$546,070    | 2,680     | 2,013     |
| Esmeralda   | 0.02%   | 0.02%   | 0.02%   | 0.02%   | 0.02%   | 0.02%   | 0.02%   | 0.02%   |        |        |        |        | 0.02%       | 69          | \$8,084      | 39        | 30        |
| Eureka      | 0.02%   | 0.02%   | 0.02%   | 0.02%   | 0.02%   | 0.02%   | 0.02%   | 0.02%   |        |        |        |        | 0.02%       | 96          | \$11,197     | 55        | 41        |
| Humboldt    | 0.41%   | 0.40%   | 0.41%   | 0.41%   | 0.41%   | 0.42%   | 0.41%   | 0.42%   |        |        |        |        | 0.41%       | 1,715       | \$199,522    | 979       | 736       |
| Lander      | 0.11%   | 0.11%   | 0.11%   | 0.11%   | 0.12%   | 0.11%   | 0.11%   | 0.11%   |        |        |        |        | 0.11%       | 465         | \$54,075     | 266       | 199       |
| Lincoln     | 0.11%   | 0.10%   | 0.11%   | 0.11%   | 0.11%   | 0.11%   | 0.11%   | 0.11%   |        |        |        |        | 0.11%       | 454         | \$52,806     | 259       | 195       |
| Lyon        | 1.48%   | 1.48%   | 1.46%   | 1.45%   | 1.42%   | 1.43%   | 1.44%   | 1.44%   |        |        |        |        | 1.45%       | 6,063       | \$705,345    | 3,462     | 2,601     |
| Mineral     | 0.18%   | 0.17%   | 0.17%   | 0.17%   | 0.17%   | 0.17%   | 0.18%   | 0.18%   |        |        |        |        | 0.17%       | 729         | \$84,794     | 416       | 313       |
| Nye         | 2.14%   | 2.15%   | 2.18%   | 2.17%   | 2.20%   | 2.21%   | 2.20%   | 2.22%   |        |        |        |        | 2.18%       | 9,120       | \$1,061,080  | 5,208     | 3,912     |
| Pershing    | 0.12%   | 0.12%   | 0.13%   | 0.13%   | 0.13%   | 0.13%   | 0.13%   | 0.13%   |        |        |        |        | 0.13%       | 529         | \$61,496     | 302       | 227       |
| Storey      | 0.03%   | 0.03%   | 0.03%   | 0.03%   | 0.03%   | 0.03%   | 0.03%   | 0.03%   |        |        |        |        | 0.03%       | 122         | \$14,216     | 70        | 52        |
| Washoe      | 10.42%  | 10.33%  | 10.27%  | 10.29%  | 10.27%  | 10.31%  | 10.34%  | 10.34%  |        |        |        |        | 10.32%      | 43,103      | \$5,014,998  | 24,612    | 18,491    |
| White Pine  | 0.24%   | 0.25%   | 0.24%   | 0.24%   | 0.24%   | 0.25%   | 0.25%   | 0.25%   |        |        |        |        | 0.25%       | 1,026       | \$119,399    | 586       | 440       |
| State       | 100.00% | 100.00% | 100.00% | 100.00% | 100.00% | 100.00% | 100.00% | 100.00% |        |        |        |        | 100.00%     | 417,629     | \$48,590,567 | 238,466   | 179,163   |
|             |         |         |         |         |         |         |         |         |        |        |        | _      |             |             |              |           |           |

| JUL REC | 420,743      |   | AUG REC | 421,481      | SEP REC | 421,015      |    | OCT REC | 419,832      |   | SFYTD20 AVO  |
|---------|--------------|---|---------|--------------|---------|--------------|----|---------|--------------|---|--------------|
| NOV REC | 416,996      |   | DEC REC | 414,564      | JAN REC | 414,058      |    | FEB REC | 412,342      | = | 417,629      |
| MAR REC |              |   | APR REC |              | MAY REC |              |    | JUN REC |              |   |              |
|         |              | • |         |              |         |              | =' |         |              |   |              |
| JUL\$   | \$48,871,375 |   | AUG \$  | \$48,943,550 | SEP \$  | \$48,900,180 |    | OCT \$  | \$49,109,153 |   | SFYTD20 AVO  |
| NOV \$  | \$48,785,045 |   | DEC \$  | \$48,340,017 | JAN \$  | \$47,743,336 |    | FEB \$  | \$48,031,881 | = | \$48,590,567 |
| MAR \$  |              |   | APR \$  |              | MAY \$  |              |    | JUN \$  |              |   | <u> </u>     |

All figures are estimates only and must be qualified as such if used either verbally or in written form. May not sum due to rounding.

Source: AME44A GLOBALS for county percentages (DAAG TAB): AME44A Demographics for estimated percentage of adults and children; DWSS Caseload Histories for SNAP Recipients & Expenditures.

#### STATE FISCAL YEAR 2020 (TO DATE) ESTIMATED TOTAL MEDICAID RECIPIENTS (W/O RETROS) BY COUNTY

|             |         |         |         |         |         |         |         |         |         |        |        |        |             |             | ESTIMATED | ESTIMATED |
|-------------|---------|---------|---------|---------|---------|---------|---------|---------|---------|--------|--------|--------|-------------|-------------|-----------|-----------|
|             |         |         |         |         |         |         |         |         |         |        |        |        |             | SFYTD20 AVG | ADULTS    | CHILDREN  |
| COUNTY      | JUL 19  | AUG 19  | SEP 19  | OCT 19  | NOV 19  | DEC 19  | JAN 20  | FEB 20  | MAR 20  | APR 20 | MAY 20 | JUN 20 | SFYTD20 AVG | RECIPIENTS  | @ 56.9%   | @ 43.1%   |
| Carson City | 1.81%   | 1.80%   | 1.80%   | 1.78%   | 1.79%   | 1.79%   | 1.79%   | 1.78%   | 1.78%   |        |        |        | 1.79%       | 11,589      | 6,594     | 4,995     |
| Churchill   | 0.83%   | 0.83%   | 0.83%   | 0.82%   | 0.82%   | 0.82%   | 0.82%   | 0.83%   | 0.83%   |        |        |        | 0.82%       | 5,329       | 3,032     | 2,297     |
| Clark       | 78.92%  | 78.95%  | 78.95%  | 78.96%  | 78.97%  | 78.96%  | 78.96%  | 79.00%  | 79.07%  |        |        |        | 78.97%      | 510,773     | 290,630   | 220,143   |
| Douglas     | 0.74%   | 0.73%   | 0.73%   | 0.72%   | 0.72%   | 0.71%   | 0.70%   | 0.70%   | 0.70%   |        |        |        | 0.72%       | 4,633       | 2,636     | 1,997     |
| Elko        | 1.29%   | 1.29%   | 1.30%   | 1.30%   | 1.30%   | 1.31%   | 1.31%   | 1.30%   | 1.28%   |        |        |        | 1.30%       | 8,391       | 4,774     | 3,617     |
| Esmeralda   | 0.02%   | 0.02%   | 0.02%   | 0.02%   | 0.02%   | 0.02%   | 0.02%   | 0.02%   | 0.02%   |        |        |        | 0.02%       | 116         | 66        | 50        |
| Eureka      | 0.03%   | 0.03%   | 0.03%   | 0.03%   | 0.03%   | 0.03%   | 0.03%   | 0.03%   | 0.03%   |        |        |        | 0.03%       | 179         | 102       | 77        |
| Humboldt    | 0.46%   | 0.46%   | 0.46%   | 0.45%   | 0.46%   | 0.46%   | 0.46%   | 0.46%   | 0.47%   |        |        |        | 0.46%       | 2,974       | 1,692     | 1,282     |
| Lander      | 0.12%   | 0.12%   | 0.13%   | 0.12%   | 0.13%   | 0.13%   | 0.13%   | 0.13%   | 0.13%   |        |        |        | 0.13%       | 815         | 464       | 351       |
| Lincoln     | 0.13%   | 0.13%   | 0.12%   | 0.13%   | 0.13%   | 0.13%   | 0.13%   | 0.13%   | 0.13%   |        |        |        | 0.13%       | 825         | 469       | 356       |
| Lyon        | 1.53%   | 1.54%   | 1.53%   | 1.54%   | 1.52%   | 1.53%   | 1.54%   | 1.53%   | 1.54%   |        |        |        | 1.53%       | 9,914       | 5,641     | 4,273     |
| Mineral     | 0.19%   | 0.19%   | 0.19%   | 0.19%   | 0.19%   | 0.19%   | 0.19%   | 0.19%   | 0.19%   |        |        |        | 0.19%       | 1,224       | 696       | 528       |
| Nye         | 1.96%   | 1.97%   | 1.99%   | 1.99%   | 2.00%   | 2.00%   | 2.00%   | 2.00%   | 2.00%   |        |        |        | 1.99%       | 12,876      | 7,326     | 5,550     |
| Pershing    | 0.13%   | 0.13%   | 0.14%   | 0.14%   | 0.14%   | 0.14%   | 0.14%   | 0.14%   | 0.14%   |        |        |        | 0.14%       | 901         | 513       | 388       |
| Storey      | 0.04%   | 0.04%   | 0.04%   | 0.04%   | 0.04%   | 0.04%   | 0.04%   | 0.04%   | 0.04%   |        |        |        | 0.04%       | 236         | 134       | 102       |
| Washoe      | 11.56%  | 11.53%  | 11.52%  | 11.53%  | 11.51%  | 11.51%  | 11.51%  | 11.48%  | 11.42%  |        |        |        | 11.51%      | 74,433      | 42,352    | 32,081    |
| White Pine  | 0.24%   | 0.25%   | 0.24%   | 0.24%   | 0.25%   | 0.24%   | 0.24%   | 0.24%   | 0.24%   |        |        |        | 0.24%       | 1,567       | 892       | 675       |
| State       | 100 00% | 100 00% | 100 00% | 100 00% | 100 00% | 100 00% | 100 00% | 100 00% | 100 00% |        |        |        | 1 79%       | 646 775     | 368 015   | 278 760   |

| JUL REC | 649,791 |
|---------|---------|
| NOV REC | 644,326 |
| MAR REC | 645,819 |

| AUG REC | 649,574 |
|---------|---------|
| DEC REC | 644,540 |
| APR REC |         |

| SEP REC | 649,328 |
|---------|---------|
| JAN REC | 645,096 |
| MAY REC |         |

| OCT REC | 648,820 |
|---------|---------|
| FEB REC | 643,681 |
| JUN REC |         |

SFYTD20 AVG 646,775

All figures are estimates only and must be qualified as such if used either verbally or in written form. May not sum due to rounding.

Source: AME44A GLOBALS for county percentages (DAAG TAB, TOT MED); AME44A DEMOGRAPHICS for estimated percentage of adults and children; DWSS Caseload Histories for Medicaid Recipients.

#### Nevada State Welfare Division: Welfare Statistics STATE FISCAL YEAR AVERAGES SFY95 - SFY20 (MARCH 2020)

|                 | Total<br>Grant<br>Cases | Total Grant<br>Recipients | Total Grant<br>Average<br>Household<br>Size | Total Grant<br>Average<br>Amount | Single<br>Parent<br>Recips<br>AF/TN | Two<br>Parent<br>Incap<br>Recips<br>AI/TN1 | Two<br>Parent<br>Recips<br>UP/TN2 | TANF<br>Temp<br>Recips<br>TP * | TANF<br>Loan<br>Recips<br>TL* | Self<br>Sufficiency<br>Recips<br>SG * | Hur.<br>Katrina<br>Recips<br>HK | Child Only<br>Relative Care<br>Recips CON | Child Only<br>Kinship<br>Recips<br>COK | Child Only<br>Citizen<br>Child<br>Recips<br>COA | Child Only<br>SSI Recips<br>COS | Child Only<br>Family Pres<br>Recips<br>COF | All Recips<br>Child Only<br>Aid Codes<br>TOTAL | Percent of<br>Child Only<br>Recips to<br>Total Cash<br>Recips | ADULT/ ACA<br>Med without<br>Retro**<br>Recipients | PWC<br>without<br>Retro<br>Recips |
|-----------------|-------------------------|---------------------------|---|----------------------------------|-------------------------------------|--|-----------------------------------|--------------------------------|-------------------------------|---------------------------------------|---------------------------------|---|--|---|---------------------------------|--|--|---|--|-----------------------------------|
| SFY95 AVG       | 15,424                  | 40,574                    | 2.63  | \$104.52                         |                                     |  |                                   |                                |                               |                                       |                                 |   |  |   |                                 |  |  |   | 4,223  | 18,071                            |
| SFY96 AVG       | 15,352                  | 39,221                    | 2.56  | \$106.17                         |                                     |  |                                   |                                |                               |                                       |                                 |   |  |   |                                 |  |  |   | 5,842  | 20,946                            |
| SFY97 AVG       | 12,487                  | 30,876                    | 2.47  | \$106.80                         |                                     |  |                                   |                                |                               |                                       |                                 |   |  |   |                                 |  |  |   | 5,622  | 23,716                            |
| SFY98 AVG       | 10,863                  | 27,848                    | 2.57  | \$102.84                         |                                     |  |                                   |                                |                               |                                       |                                 |   |  |   |                                 |  |  |   | 8,919  | 24,938                            |
| SFY99 AVG       | 8,590                   | 21,900                    | 2.55  | \$105.13                         |                                     |  |                                   |                                |                               |                                       |                                 |   |  |   |                                 |  |  |   | 12,805   | 27,213                            |
| SFY00 AVG       | 6,866                   | 16,661                    | 2.43  | \$113.21                         |                                     |  |                                   |                                |                               |                                       |                                 |   |  |   |                                 |  |  |   | 18,810   | 25,304                            |
| SFY01 AVG       | 7,443                   | 18,123                    | 2.43  | \$122.82                         |                                     |  |                                   |                                |                               |                                       |                                 |   |  |   |                                 |  |  |   | 32,140   | 25,501                            |
| SFY02 AVG       | 11,248                  | 28,809                    | 2.55  | \$122.10                         | 19,654                              | 390  | 3,211                             |                                |                               |                                       |                                 | 3,869                                     | 55                                     | 1,018   | 526                             | 112  | 5,553  | 19.68%  | 45,290   | 23,672                            |
| SFY03 AVG       | 12,181                  | 31,034                    | 2.55  | \$124.90                         | 19,501                              | 329  | 3,489                             |                                |                               |                                       |                                 | 4,279                                     | 285                                    | 1,657   | 1,381                           | 112  | 7,715  | 25.07%  | 56,192   | 25,275                            |
| SFY04 AVG       | 9,860                   | 24,956                    | 2.53  | \$125.80                         | 15,010                              | 215  | 2,340                             |                                |                               |                                       |                                 | 3,551                                     | 281                                    | 1,808   | 1,639                           | 112  | 7,391  | 29.70%  | 67,929   | 26,650                            |
| SFY05 AVG       | 8,778                   | 21,748                    | 2.48  | \$131.56                         | 12,442                              | 221  | 1,912                             |                                |                               |                                       |                                 | 3,208                                     | 306                                    | 1,896   | 1,651                           | 112  | 7,173  | 33.02%  | 70,687   | 26,752                            |
| SFY06 AVG       | 8,063                   | 19,881                    | 2.47  | \$134.26                         | 10,818                              | 194  | 1,642                             |                                |                               |                                       | 566                             | 3,077                                     | 387                                    | 2,006   | 1,567                           |  | 7,037  | 35.45%  | 67,675   | 28,035                            |
| SFY07 AVG       | 7,326                   | 17,706                    | 2.42  | \$139.33                         | 9,408                               | 154  | 1,438                             |                                |                               |                                       |                                 | 2,864                                     | 459                                    | 1,882   | 1,508                           |  | 6,713  | 37.99%  | 63,008   | 28,674                            |
| SFY08 AVG(#)(*) | 8,335                   | 21,022                    | 2.52  | \$135.70                         | 11,082                              | 154  | 2,115                             | 520                            | 858                           | 12                                    |                                 | 2,562                                     | 500                                    | 2,088   | 1,479                           |  | 6,628  | 31.56%  | 80,813   | 31,568                            |
| SFY09 AVG       | 8,887                   | 22,556                    | 2.54  | \$132.73                         | 11,196                              | 145  | 2,675                             | 412                            | 1,022                         | 5                                     |                                 | 2,397                                     | 510                                    | 2,986   | 1,509                           |  | 7,401  | 32.79%  | 90,177   | 43,255                            |
| SFY10 AVG       | 11,303                  | 29,084                    | 2.57  | \$128.21                         | 14,548                              | 210  | 4,127                             |                                | 1,163                         | 2                                     |                                 | 2,330                                     | 541                                    | 4,621   | 1,544                           |  | 9,035  | 31.07%  | 117,486  | 62,272                            |
| SFY11 AVG       | 11,982                  | 30,853                    | 2.57  | \$127.43                         | 15,062                              | 286  | 4,566                             |                                | 1,050                         | 3                                     |                                 | 2,380                                     | 514                                    | 5,426   | 1,569                           |  | 9,889  | 32.08%  | 134,186  | 76,961                            |
| SFY12 AVG       | 11,498                  | 29,331                    | 2.55  | \$126.92                         | 14,263                              | 349  | 4,275                             |                                | 251                           |                                       |                                 | 2,391                                     | 465                                    | 5,719   | 1,618                           |  | 10,193   | 34.77%  | 139,930  | 85,264                            |
| SFY13 AVG       | 11,250                  | 28,837                    | 2.56  | \$125.81                         | 14,268                              | 313  | 4,345                             |                                | 6                             | 2                                     |                                 | 2,454                                     | 408                                    | 5,421   | 1,623                           |  | 9,906  | 34.36%  | 144,885  | 87,309                            |
| SFY14 AVG       | 12,347                  | 32,239                    | 2.61  | \$124.49                         | 16,806                              | 342  | 5,466                             |                                |                               | 4                                     |                                 | 2,602                                     | 379                                    | 4,941   | 1,703                           |  | 9,625  | 29.93%  | 165,780  | 136,832                           |
| SFY15 AVG       | 12,233                  | 31,928                    | 2.61  | \$126.47                         | 16,302                              | 297  | 5,421                             |                                |                               | 4                                     |                                 | 2,924                                     | 368                                    | 4,816   | 1,801                           |  | 9,908  | 31.35%  | 257,632  | 235,309                           |
| SFY16 AVG       | 10,465                  | 26,717                    | 2.55  | \$130.90                         | 13,144                              | 205  | 3,736                             |                                |                               | 2                                     |                                 | 3,124                                     | 346                                    | 4,257   | 1,903                           |  | 9,630  | 36.10%  | 259,276  | 246,596                           |
| SFY17 AVG       | 9,669                   | 24,537                    | 2.54  | \$133.25                         | 12,114                              | 193  | 3,283                             |                                |                               | 4                                     |                                 | 3,075                                     | 334                                    | 3,594   | 1,941                           |  | 8,944  | 36.46%  | 275,330  | 253,668                           |
| SFY18 AVG       | 10,033                  | 25,744                    | 2.57  | \$126.75                         | 13,666                              | 231  | 3,461                             |                                |                               | 6                                     |                                 | 2,998                                     | 321                                    | 3,125   | 1,937                           |  | 8,381  | 32.58%  | 284,117  | 257,493                           |
| Jul 18          | 9,376                   | 23,902                    | 2.55  | \$127.61                         | 12,500                              | 212  | 3,204                             |                                |                               | 14                                    |                                 | 2,963                                     | 313                                    | 2,804   | 1,892                           |  | 7,972  | 33.35%  | 286,028  | 259,339                           |
| Aug             | 9,578                   | 24,401                    | 2.55  | \$125.76                         | 13,086                              | 212  | 3,110                             |                                |                               | 5                                     |                                 | 3,055                                     | 317                                    | 2,764   | 1,852                           |  | 7,988  | 32.74%  | 285,911  | 260,291                           |
| Sep             | 9,252                   | 23,493                    | 2.54  | \$128.53                         | 12,344                              | 154  | 2,945                             |                                |                               | 2                                     |                                 | 3,150                                     | 311                                    | 2,746   | 1,841                           |  | 8,048  | 34.26%  | 285,624  | 259,161                           |
| Oct             | 9,463                   | 23,877                    | 2.52  | \$127.60                         | 12,736                              | 171  | 2,889                             |                                |                               | 5                                     |                                 | 3,193                                     | 326                                    | 2,707   | 1,850                           |  | 8,076  | 33.82%  | 285,613  | 258,364                           |
| Nov             | 8,898                   | 22,498                    | 2.53  | \$130.82                         | 11,793                              | 162  | 2,705                             |                                |                               | 7                                     |                                 | 3,068                                     | 314                                    | 2,647   | 1,802                           |  | 7,831  | 34.81%  | 283,452  | 255,475                           |
| Dec             | 8,980                   | 22,684                    | 2.53  | \$129.55                         | 12,017                              | 132  | 2,702                             |                                |                               | 7                                     |                                 | 3,065                                     | 313                                    | 2,642   | 1,806                           |  | 7,826  | 34.50%  | 281,584  | 253,478                           |
| Jan 19          | 8,885                   | 22,422                    | 2.52  | \$129.03                         | 11,797                              | 149  | 2,751                             |                                |                               | 2                                     |                                 | 3,078                                     | 322                                    | 2,556   | 1,767                           |  | 7,723  | 34.44%  | 281,204  | 252,578                           |
| Feb             | 8,605                   | 21,535                    | 2.50  | \$132.01                         | 11,177                              | 144  | 2,651                             |                                |                               | 5                                     |                                 | 2,972                                     | 300                                    | 2,529   | 1,757                           |  | 7,558  | 35.10%  | 280,503  | 251,264                           |
| Mar             | 8,375                   | 20,778                    | 2.48  | \$133.05                         | 10,595                              | 145  | 2,531                             |                                |                               | 4                                     |                                 | 2,953                                     | 323                                    | 2,515   | 1,712                           |  | 7,503  | 36.11%  | 280,150  | 250,762                           |
| Apr             | 8,396                   | 20,966                    | 2.50  | \$131.20                         | 10,709                              | 118  | 2,602                             |                                |                               | 2                                     |                                 | 2,949                                     | 356                                    | 2,493   | 1,737                           |  | 7,535  | 35.94%  | 280,924  | 251,325                           |
| May             | 8,560                   | 21,529                    | 2.52  | \$130.10                         | 11,364                              | 106  | 2,591                             |                                |                               | 5                                     |                                 | 2,925                                     | 350                                    | 2,464   | 1,724                           |  | 7,463  | 34.66%  | 280,017  | 251,019                           |
| Jun             | 8,154                   | 20,278                    | 2.49  | \$135.22                         | 10,340                              | 108  | 2,435                             |                                |                               | 2                                     |                                 | 2,945                                     | 327                                    | 2,445   | 1,676                           |  | 7,393  | 36.46%  | 279,327  | 250,587                           |
| SFY19 AVG       | 8,877                   | 22,364                    | 2.52  | \$130.04                         | 11,705                              | 151  | 2,760                             |                                |                               | 5                                     |                                 | 3,026                                     | 323                                    | 2,609   | 1,785                           |  | 7,743  | 34.68%  | 282,528  | 254,470                           |
| Jul 19          | 8,378                   | 20,937                    | 2.50  | \$130.52                         | 10,940                              | 133  | 2,536                             |                                |                               | 19                                    |                                 | 2,944                                     | 330                                    | 2,381   | 1,654                           |  | 7,309  | 34.91%  | 280,158  | 251,426                           |
| Aug             | 8,202                   | 20,535                    | 2.50  | \$132.89                         | 10,671                              | 113  | 2,510                             |                                |                               | 0                                     |                                 | 2,965                                     | 335                                    | 2,323   | 1,618                           |  | 7,241  | 35.26%  | 279,803  | 251,660                           |
| Sep             | 8,238                   | 20,703                    | 2.51  | \$132.98                         | 10,683                              | 133  | 2,677                             |                                |                               | 6                                     |                                 | 2,978                                     | 319                                    | 2,265   | 1,642                           |  | 7,204  | 34.80%  | 279,543  | 251,276                           |
| Oct             | 8,510                   | 21,479                    | 2.52  | \$129.37                         | 11,125                              | 125  | 2,811                             |                                |                               | 5                                     |                                 | 3,135                                     | 324                                    | 2,283   | 1,671                           |  | 7,413  | 34.51%  | 279,641  | 250,388                           |
| Nov             | 8,107                   | 20,351                    | 2.51  | \$133.32                         | 10,501                              | 81   | 2,581                             |                                |                               | 20                                    |                                 | 2,999                                     | 329                                    | 2,227   | 1,613                           |  | 7,168  | 35.22%  | 277,507  | 247,653                           |
| Dec             | 7,889                   | 19,826                    | 2.51  | \$134.38                         | 9,976                               | 73   | 2,670                             |                                |                               | 4                                     |                                 | 2,920                                     | 318                                    | 2,247   | 1,618                           |  | 7,103  | 35.83%  | 278,020  | 247,184                           |
| Jan 20          | 8,224                   | 20,603                    | 2.51  | \$129.99                         | 10,515                              | 73   | 2,781                             |                                |                               | 10                                    |                                 | 3,023                                     | 331                                    | 2,260   | 1,610                           |  | 7,224  | 35.06%  | 278,579  | 246,894                           |
| Feb             | 7,978                   | 19,955                    | 2.50  | \$133.50                         | 10,253                              | 122  | 2,550                             |                                |                               | 3                                     |                                 | 2,940                                     | 326                                    | 2,174   | 1,587                           |  | 7,027  | 35.21%  | 277,890  | 245,754                           |
| Mar             | 8,084                   | 20,239                    | 2.50  | \$130.56                         | 10,430                              | 117  | 2,672                             |                                |                               | 3                                     |                                 | 2,955                                     | 347                                    | 2,155   | 1,560                           |  | 7,017  | 34.67%  | 280,480  | 245,434                           |
| Apr             |                         |                           |   |                                  |                                     |  |                                   |                                |                               |                                       |                                 |   |  |   |                                 |  |  |   |  |                                   |
| May             |                         |                           |   |                                  |                                     |  |                                   |                                |                               |                                       |                                 |   |  |   |                                 |  |  |   |  |                                   |
| Jun             |                         |                           |   |                                  |                                     |  |                                   |                                |                               |                                       |                                 |   |  |   |                                 |  |  |   |  | <u> </u>                          |
| SFY20 AVG       | 8,179                   | 20,514                    | 2.51  | \$131.94                         | 10,566                              | 108  | 2,643                             | #DIV/0!                        | #DIV/0!                       | 8                                     | #DIV/0!                         | 2,984                                     | 329                                    | 2,257   | 1,619                           | #DIV/0!                                    | 7,190  | 35.05%  | 279,069  | 248,630                           |

<sup>\*\*</sup>NOTE: Beginning 2014, the TANF Medicaid Program was renamed "ADULT/ACA Medicaid". No change to calculation with exception of additional new ACA aid codes.

Disregards total comes from: CRYSTAL Report - FAME\_TANFDisregards

#### Nevada State Welfare Division: Welfare Statistics STATE FISCAL YEAR AVERAGES SFY95 - SFY04

|           | Cı             |             | Time On Ro<br>Open Cases |               | ıs    | Mandatory Po<br>Eligi                          | otential NEON<br>bles | Mandatory                    | NEON Cases                    | Num                       | ber Employed                 | //Average Hours a                          | nd Wages                                     | State Em | ployment Info | ormation   |                       | Child Su                       | pport Enforce             | ement Progra | am (CSEP)                                 |                             |
|-----------|----------------|-------------|--------------------------|---------------|-------|--|-----------------------|------------------------------|-------------------------------|---------------------------|------------------------------|--|--|----------|---------------|------------|-----------------------|--------------------------------|---------------------------|--------------|---|-----------------------------|
|           | AF/AI<br>Cases | UP<br>Cases | CO Cases                 | CHAP<br>Cases |       | #NEON Eligibles<br>/ Services Single<br>parent |                       | #NEON<br>Eligibles<br>Served | #NEON<br>Beginning<br>New Job | Average<br>Hourly<br>Wage | Average<br>Hours per<br>Week | Mandatory<br>Neon % Cases<br>with Earnings | Applicant Job<br>Search - # Jobs<br>Obtained |          | HGR Jobs      | Total Jobs | CSE Total<br>Caseload | CSE Retained<br>\$'s Collected | CSE IRS \$'s<br>Collected | \$'s         | CSE Payments<br>to former<br>TANF Clients | CSE Total \$'s<br>Collected |
| SFY95 AVG | 17.09          |             |                          |               |       | 3,887  | 209                   | 1,441                        | 122                           |                           |                              | 15.70%                                     |  | 5.7      | 198,225       | 763,267    | 53,141                | \$483,944                      | \$207,305                 | \$97,803     |   | \$5,548,442                 |
| SFY96 AVG | 17.58          |             |                          |               |       | 3,296  | 142                   | 1,772                        | 142                           | \$6.46                    | 33.8                         | 20.28%                                     | 24   | 5.5      | 206,067       | 812,942    | 39,601                | \$656,185                      | \$388,821                 | \$101,610    |   | \$6,176,845                 |
| SFY97 AVG | 18.83          |             |                          |               |       | 3,852  | 180                   | 1,893                        | 253                           | \$6.40                    | 32.2                         | 24.09%                                     | 20   | 4.7      | 213,875       | 872,108    | 82,524                | \$680,378                      | \$417,385                 | \$110,711    |   | \$6,947,424                 |
| SFY98 AVG | 18.93          |             |                          |               |       | 5,270  | 437                   | 3,101                        | 355                           | \$6.47                    | 28.7                         | 27.18%                                     | 58   | 4.3      | 219,608       | 910,908    | 82,230                | \$626,628                      | \$448,306                 | \$132,764    | \$585,179                                 | \$7,656,397                 |
| SFY99 AVG | 18.64          |             |                          |               |       | 3,690  | 311                   | 2,971                        | 376                           | \$6.71                    | 29.0                         | 30.26%                                     | 47   | 4.2      | 225,642       | 948,142    | 84,317                | \$591,980                      | \$540,085                 | \$116,884    | \$712,225                                 | \$8,425,116                 |
| SFY00 AVG | 18.18          |             |                          |               |       | 2,799  | 152                   | 2,186                        | 255                           | \$6.93                    | 30.0                         | 30.09%                                     | 13   | 4.2      | 241,158       | 1,000,092  | 87,391                | \$483,917                      | \$687,885                 | \$173,610    | \$787,826                                 | \$8,876,343                 |
| SFY01 AVG | *              |             |                          |               |       | 2,100  | 173                   | 2,096                        | 225                           | \$7.34                    | 32.0                         | 57.27%                                     | 7  | 4.5      | 234,067       | 1,049,325  | 112,340               | \$485,025                      | \$669,958                 | \$247,835    | \$953,169                                 | \$9,238,610                 |
| SFY02 AVG | *              |             |                          |               |       | 4,748  | 625                   | 1,259                        | 202                           | \$7.15                    | 30.6                         | 34.98%                                     | 6  | 5.9      | 208,633       | 1,045,850  | 98,200                | \$476,174                      | \$755,605                 | \$379,835    | \$1,256,530                               | \$9,590,633                 |
| SFY03 AVG | 11.54          | 7.07        | 10.66                    | 11.64         | 10.02 |  |                       |                              |                               |                           |                              |  |  | 5.6      | 166,941       | 876,862    | 129,367               | \$637,004                      | \$704,376                 | \$308,619    | \$1,382,161                               | \$8,706,505                 |
| SFY04 AVG | 12.53          | 6.75        | 16.50                    | 8.87          | 11.00 |  |                       |                              |                               |                           |                              |  |  | 4.8      | 205,775       | 1,117,008  | 121,059               | \$536,645                      | \$856,039                 | \$328,632    | \$1,759,325                               | \$11,238,103                |

SOURCES: "Cumulative Time On Rolls/Mos (Open Cases)" - FY95 - FY00 AFDC/TANF Cases (All), WL-00469. No Data for 07/00 - 01/03, 01/03 - present - AF/AI, UP, CHILD ONLY, CHAP & TANF MED, AMN50A 02/03 - ,

"#NEON Elg/Svcs BASIC" & "#NEON Elg/Svcs UP" - WL-78420 to 06/01. E&T Caseload Report 07/01 on.

"#NEON Eligibles Served" - E&T Caseload Report 07/00 on.

"#NEON Beginning New Job" thru "Average Hours Per Week" & "Applicant Job Search # Jobs Obtained" - WL-78106A(1)&(3).

"Mandatory NEON % Cases w/Earnings" - NOMADS Adhoc Report 05/00 on.

"State Unemploy Rate" thru "TOT Jobs" - NV Dept Empl, Train & Rehab, Research & Analysis

"All CSEP Data - Child Support Enforcement Program Specialist.

REMARKS: "Cumulative Time On Rolls/Mos (Open Cases)" - FY95 - FY90 AFDC/TANF Cases (All). No Data for 07/00 - 01/03. 01/03 - present - AF/Al, UP, CHILD ONLY, CHAP & TANF MED. AMN50A 02/03 - .

"#NEON Elg/Svcs BASIC" & "#NEON Elg/Svcs UP" - 12/00-06/01 data not available due to production problems.

"#NEON Eligibles Served" - 12/00-06/01 data not available due to production problems.

"#NEON Beginning New Job" thru "Average Hours Per Week" & "Applicant Job Search # Jobs Obtained" - 12/00-06/01 data not available due to production problems.

"Mandatory NEON % Cases w/Earnings" - Tot Grant Cases w/Earnings divided by Mandatory BASIC & UP. 12/00-0601 not available due to production problems.

"State Unemploy Rate" - Unemployment rates are seasonally adjusted; prior month is updated upon receipt of current monthly report.

"HGR Jobs" - HGR Jobs prior month is updated upon receipt of current monthly report. Methodology refined for HGR Data and changed by DETR January 2003. Numbers back dated to January 2001.

"TOT Jobs" - TOT Jobs prior month is updated upon receipt of current monthly report.

"CSE Total Caseload - Non-welfare cases, interstate cases and Nevada TANF Cases (NOV 01 data not available and cannot be recaptured).

"CSE AFDC/TANF \$'s Collected" - Nevada AFDC/TANF Cases (TANF starts JAN 97).

"CSE IRS \$'s Collected" - Non-welfare cases, interstate cases and Nevada TANF Cases.

"CSE UIB \$'s Collected" - Non-welfare cases, interstate cases and Nevada TANF Cases.

"CSE Payments to Former Clients" - TANF Cases (JUL 97 first month data available).

"CSE Total \$'s Collected" - Non-welfare cases, interstate cases and Nevada TANF Cases.

#### Nevada State Welfare Division: Welfare Statistics STATE FISCAL YEAR AVERAGES SFY05 - SFY20 (SEPTEMBER 2019)

|                        |                              |             |                     |                     |  |                              |                             |                |                               | Mandato          |                | Services  | Provided                                      | Number E         |               |                  | ge Hours       | State Em                  | ployment I         | nformation |                           | Chile                                    | d Support Enfo                   | orcement Prog                    | ram (CSEP)                                    |   |
|------------------------|------------------------------|-------------|---------------------|---------------------|--|------------------------------|-----------------------------|----------------|-------------------------------|------------------|----------------|---|---|------------------|---------------|------------------|----------------|---------------------------|--------------------|------------|---------------------------|--|----------------------------------|----------------------------------|---|---|
|                        |                              |             | Cumul               | ative Time          | On Rolls/Mor                             | nths (Open                   | Cases)                      |                |                               | Cas              | ses            |   |   | Per N            | onth          | Worked           | Per Week       |                           |                    |            |                           |  |                                  |                                  | ,   |   |
|                        | AF/AI<br>TN/TN1<br>TN2 Cases | UP<br>Cases | Temp<br>TP<br>Cases | Loan<br>TL<br>Cases | Self<br>Sufficiency<br>Grant<br>SG Cases | Child<br>Only<br>Cases<br>CO | NV<br>Check-<br>Up<br>Cases | PWC<br>Cases   | ADULT/<br>ACA Med<br>Cases ** | Single<br>Parent | Two<br>Parent  | Direct<br>Services<br>for Job<br>Prep<br>(Cat 15)** | Education,<br>Training &<br>Rehab<br>(Cat 49) | Single<br>Parent | Two<br>Parent | Single<br>Parent | Two<br>Parent  | Unemploy-<br>ment<br>Rate | HGR<br>Jobs        | Total Jobs | CSEP<br>Total<br>Caseload | CSEP<br>Retained<br>Dollars<br>Collected | CSEP IRS<br>Dollars<br>Collected | CSEP UIB<br>Dollars<br>Collected | CSEP<br>Payments to<br>former TANF<br>Clients | CSEP Dollars<br>Gross<br>Collection, No<br>IIB or IRS |
| SFY05 AVG              | 12.29                        | 6.05        |                     |                     |  | 22.39                        |                             | 8.98           | 11.98                         | 3,286            | 814            | 290   | 32  | 1,194            | 304           | 24.70            | 25.91          | 4.4                       | 209,733            | 1,188,342  | 119,132                   | \$597,053                                | \$943,164                        | \$227,923                        | \$2,093,645                                   | \$11,907,207  |
| SFY06 AVG              | 12.70                        | 5.61        |                     |                     |  | 25.87                        |                             | 9.10           | 13.56                         | 2,938            | 709            | 290   | 34  | 933              | 247           | 28.17            | 32.30          | 4.3                       | 216,608            | 1,257,225  | 117,162                   | \$604,023                                | \$863,328                        | \$221,327                        | \$2,694,259                                   | \$12,619,183  |
| SFY07 AVG              | 13.07                        | 5.74        |                     |                     |  | 29.73                        |                             | 13.00          | 15.19                         | 2,420            | 641            | 305   | 27  | 956              | 262           | 25.59            | 28.53          | 4.3                       | 215,317            | 1,290,325  | 113,386                   | \$628,401                                | \$1,193,215                      | \$284,805                        | \$2,760,427                                   | \$13,846,067  |
| SFY08 AVG              | 3.49                         | 6.13        | 2.42                | 3.33                | 1.00                                     | 33.35                        |                             | 13.13          | 15.08                         | 3,480            | 903            | 357   | 23  | 1,155            | 227           | 26.88            | 36.78          | 5.5                       | 209,617            | 1,286,350  | 116,223                   | \$689,617                                | \$1,663,747                      | \$401,115                        | \$2,953,225                                   | \$14,977,922  |
| SFY09 AVG              | 6.11                         |             | 3.32                | 8.68                | 1.00                                     | 32.75                        |                             | 14.68          | 17.00                         | 3,684            | 1,177          | 387   | 25  | 1,073            | 195           | 25.69            | 38.46          | 9.4                       | 194,767            | 1,231,192  | 119,880                   | \$779,957                                | \$1,984,036                      | \$1,132,607                      | \$3,227,327                                   | \$15,804,695  |
| SFY10 AVG<br>SFY11 AVG | 7.63<br>8.62                 |             |                     | 11.93<br>14.24      | 1.00                                     | 29.01<br>30.83               |                             | 16.69<br>18.79 | 18.44<br>19.92                | 4,856<br>5,155   | 1,837<br>2,093 | 404<br>401  | 31<br>29                                      | 1,276<br>1,359   | 276<br>328    | 25.84<br>25.67   | 39.20<br>38.89 | 13.1<br>13.8              | 186,558<br>187,508 | 1,200,617  | 118,537<br>110.606        | \$707,431<br>\$759.541                   | \$1,462,664<br>\$1,688,710       | \$2,004,534<br>\$1,697,984       | \$3,136,499<br>\$3,290,764                    | \$15,948,363<br>\$16,547,793                          |
| SFY12 AVG              | 9.54                         |             |                     | 21.46               | 1.00                                     | 34.03                        |                             | 21.98          | 22.12                         | 4,927            | 1,951          | 330   | 29  | 1,309            | 278           | 25.89            | 38.61          | 12.6                      | 187,908            | 1,216,075  | 106,770                   | \$800,579                                | \$1,640,600                      | \$1,097,984                      | \$3,290,704                                   | \$10,547,793  |
| SFY13 AVG              | 10.15                        |             |                     | 18.53               |  | 37.65                        |                             | 25.09          | 23.99                         | 4,849            | 1,940          | 338   | 19  | 1,454            | 306           | 26.36            | 40.14          | 10.1                      | 185.892            | 1,210,073  | 105,433                   | \$755.591                                | \$1,507,246                      | \$7,230,671                      | \$3,444,933                                   | \$17,101,180  |
| SFY14 AVG              | 10.12                        |             |                     | 70.00               |  | 40.43                        | 3.51                        | 23.37          | 21.00                         | 5,854            | 2,526          | 338   | 19  | 1,504            | 351           | 26.80            | 39.81          | 8.8                       | 190,425            | 1,224,567  | 102,386                   | \$738,925                                | \$1,529,375                      | \$409,732                        | \$3,550,551                                   | \$17,450,225  |
| SFY15 AVG              | 10.99                        |             |                     |                     |  | 40.50                        | 8.25                        | 22.67          | 13.20                         | 5,707            | 2,513          | 341   | 21  | 1,696            | 387           | 25.66            | 42.11          | 7.1                       | 193,692            | 1,232,558  | 97,314                    | \$742,613                                | \$1,420,778                      | \$234,557                        | \$3,358,367                                   | \$15,905,242  |
| SFY16 AVG              | 10.91                        |             |                     |                     |  | 41.24                        | 11.20                       | 26.88          | 14.95                         | 4,592            | 1,690          | 296   | 16  | 1,461            | 261           | 25.62            | 42.96          | 6.3                       | 190,513            | 1,270,667  | 95,684                    | \$749,051                                | \$1,376,898                      | \$204,558                        | \$3,333,164                                   | \$16,292,250  |
| SFY17 AVG              | 10.65                        |             |                     |                     |  | 43.03                        | 14.08                       | 31.54          | 18.81                         | 4,384            | 1,556          | 296   | 14  | 1,361            | 248           | 25.75            | 43.06          | 5.3                       | 187,692            | 1,313,350  | 94,359                    | \$754,681                                | \$1,231,795                      | \$173,193                        | \$3,494,985                                   | \$16,827,951  |
| SFY18 AVG              | 11.20                        |             |                     |                     |  | 44.35                        | 16.52                       | 35.73          | 22.42                         | 4,934            | 1,624          | 280   | 12  | 1,601            | 295           | 27.49            | 43.98          | 4.9                       | 184,508            | 1,392,603  | 91,710                    | \$757,892                                | \$1,185,209                      | \$161,347                        | \$3,617,978                                   | \$17,089,451  |
| Jul 18                 | 11.65                        |             |                     |                     |  | 46.01                        | 17.40                       | 37.87          | 24.16                         | 4,541            | 1,456          | 309   | 0   | 1,523            | 266           | 27.53            | 45.06          | 4.5%                      | 184,200            | 1,386,100  | 90,165                    | \$611,537                                | \$523,213                        | \$224,072                        | \$3,679,255                                   | \$18,040,939  |
| Aug                    | 11.65                        |             |                     |                     |  | 45.59                        | 17.53                       | 38.14          | 24.47                         | 4,735            | 1,438          | 494   | 0   | 1,492            | 268           | 28.13            | 45.04          | 4.5%                      | 183,100            | 1,392,400  | 89,883                    | \$567,536                                | \$272,514                        | \$245,880                        | \$3,679,255                                   | \$17,240,296  |
| Sep                    | 11.77                        |             |                     |                     |  | 45.22                        | 17.95                       | 38.46          | 24.83                         | 4,460            | 1,332          | 306   | 0   | 1,161            | 224           | 29.36            | 44.36          | 4.5%                      | 183,500            | 1,402,100  | 89,173                    | \$548,899                                | \$198,040                        | \$196,710                        | \$3,679,254                                   | \$16,568,636  |
| Oct                    | 11.84                        |             |                     |                     |  | 45.25                        | 18.10                       | 38.77          | 25.12                         | 4,554            | 1,480          | 317   | 0   | 1,249            | 226           | 28.06            | 44.86          | 4.4%                      | 182,400            | 1,409,100  | 89,214                    | \$564,327                                | \$258,242                        | \$235,586                        | \$3,664,522                                   | \$18,130,874  |
| Nov                    | 12.01                        |             |                     |                     |  | 45.91                        | 17.98                       | 39.16          | 25.40                         | 4,223            | 1,226          | 271   | 0   | 1,318            | 238           | 28.43            | 45.50          | 4.4%                      | 182,300            | 1,415,200  | 88,937                    | \$561,322                                | \$242,818                        | \$172,036                        | \$3,664,522                                   | \$17,281,545  |
| Dec<br>Jan 19          | 12.17                        |             |                     |                     |  | 46.35<br>46.71               | 18.37<br>17.93              | 39.55<br>39.88 | 25.64<br>25.90                | 4,299<br>4,243   | 1,222          | 231<br>221  | 9   | 1,399            | 253<br>243    | 28.04<br>28.35   | 44.81<br>45.03 | 4.4%<br>4.4%              | 179,600<br>180,900 | 1,418,400  | 88,873<br>88,680          | \$550,885<br>\$530.581                   | \$115,620<br>\$27,425            | \$214,636<br>\$235,253           | \$3,664,522<br>\$3,952,456                    | \$17,354,505<br>\$17,307,191                          |
| Jan 19<br>Feb          | 12.15                        |             |                     |                     |  | 47.23                        | 17.93                       | 40.25          | 26.19                         | 4,243            | 1,204          | 250   | 54  | 1,314<br>1,331   | 243           | 27.43            | 45.67          | 4.4%                      | 182,300            | 1,400,600  | 88,932                    | \$616,889                                | \$27,425<br>\$576,462            | \$235,253                        | \$3,952,456                                   | \$17,307,191<br>\$16,754,545                          |
| Mar                    | 12.04                        |             |                     |                     |  | 47.61                        | 18.09                       | 40.57          | 26.43                         | 3,872            | 1,174          | 249   | 11  | 1,415            | 233           | 26.07            | 45.54          | 4.2%                      | 183,300            | 1,413,000  | 88,725                    | \$1,889,559                              | \$5,819,673                      | \$237.826                        | \$3,952,456                                   | \$17,373,364  |
| Apr                    | 11.78                        |             |                     |                     |  | 47.56                        | 18.42                       | 40.86          | 26.63                         | 3,880            | 1,216          | 305   | 2   | 1,361            | 218           | 26.49            | 45.33          | 4.0%                      | 183,500            | 1,465,000  | 88,236                    | \$1.014.682                              | \$3,078,256                      | \$268.036                        | \$3,986,649                                   | \$18,152,584  |
| May                    | 11.79                        |             |                     |                     |  | 47.90                        | 18.99                       | 41.31          | 26.95                         | 4,068            | 1,208          | 278   | 32  | 1,460            | 216           | 26.37            | 43.73          | 4.0%                      | 184,300            | 1,437,700  | 87,764                    | \$1,193,193                              | \$2,441,012                      | \$196,378                        | \$3,986,649                                   | \$18,517,209  |
| Jun                    | 11.83                        |             |                     |                     |  | 48.10                        | 19.19                       | 41.70          | 27.24                         | 3,716            | 1,138          | 413   | 10  | 1,395            | 211           | 26.29            | 44.68          | 4.0%                      | 184,300            | 1,429,500  | 87,882                    | \$630,346                                | \$656,033                        | \$179,121                        | \$3,986,649                                   | \$16,636,890  |
| SFY19 AVG              | 11.89                        |             |                     |                     |  | 46.62                        | 18.15                       | 39.71          | 25.75                         | 4,221            | 1,280          | 304   | 10  | 1,368            | 235           | 27.55            | 44.97          | 4.3%                      | 182,808            | 1,414,083  | 88,872                    | \$773,313                                | \$1,184,109                      | \$224,607                        | \$3,820,720                                   | \$17,446,548  |
| Jul 19                 | 11.54                        |             |                     |                     |  | 47.08                        | 19.61                       | 41.90          | 27.43                         | 3,911            | 1,178          | 396   | 0   | 1,408            | 219           | 25.31            | 43.26          | 4.1%                      | 184,400            | 1,426,400  | 87,951                    | \$649,370                                | \$496,979                        | \$236,511                        | \$3,847,019                                   | \$18,900,394  |
| Aug                    | 11.38                        |             |                     |                     |  | 47.07                        | 19.65                       | 42.09          | 27.69                         | 3,804            | 1,162          | 557   | 30  | 1,407            | 233           | 26.59            | 44.59          | 4.1%                      | 183,600            | 1,433,100  | 87,558                    | \$589,169                                | \$300,167                        | \$179,052                        | \$3,847,018                                   | \$17,362,327  |
| Sep                    | 11.31                        |             |                     |                     |  | 46.95                        | 19.73                       | 42.35          | 27.93                         | 3,822            | 1,234          | 429   | 11  | 1,350            | 240           | 26.86            | 44.80          | 4.1%                      | 182,800            | 1,445,300  | 87,334                    | \$537,611                                | \$308,866                        | \$219,036                        | \$3,847,018                                   | \$18,051,623  |
| Oct                    | 11.23                        |             |                     |                     |  | 47.03                        | 19.63                       | 42.67          | 28.22                         | 3,960            | 1,282          | 368   | 14  | 1,390            | 238           | 27.95            | 44.05          | 4.1%                      | 182,000            | 1,444,400  | 87,360                    | \$569,846                                | \$194,552                        | \$170,517                        | \$3,738,678                                   | \$17,260,604  |
| Nov                    | 11.57                        |             |                     |                     |  | 48.15                        | 19.86                       | 43.06          | 28.56                         | 3,722            | 1,182          | 310   | 8   | 1,307            | 235           | 27.51            | 45.21          | 4.0%                      | 180,000            | 1,454,700  | 87,126                    | \$516,067                                | \$258,402                        | \$162,906                        | \$3,738,678                                   | \$16,756,701  |
| Dec                    | 11.73                        |             |                     |                     |  | 48.28                        | 19.95                       | 43.37          | 28.71                         | 3,543            | 1,222          | 266   | 11  | 1,313            | 241           | 27.27            | 45.19          | 3.8%                      | 179,200            | 1,446,400  | 86,895                    | \$537,902                                | \$105,949                        | \$256,137                        | \$3,738,678                                   | \$19,228,870  |
| Jan 20                 | 11.76                        |             |                     |                     |  | 48.12                        | 20.17                       | 43.57          | 28.90                         | 3,734            | 1,396          | 265   | 11  | 1,302            | 231           | 26.83            | 45.46          | 3.6%                      | 177,000            | 1,410,000  | 87,004                    | \$542,160                                | \$31,464                         | \$221,781                        | \$4,013,904                                   | \$17,630,011  |
| Feb                    | 11.76                        |             |                     |                     |  | 48.70                        | 20.08                       | 43.89          | 29.19                         | 3,682            | 1,174          | 303   | 7   | 1,229            | 227           | 27.39            | 45.93          | 3.6%                      | 177,700            | 1,417,800  | 86,975                    | \$630,960                                | \$671,034                        | \$206,869                        | \$4,013,903                                   | \$16,571,938  |
| Mar                    | 11.45                        |             |                     |                     |  | 49.31                        | 20.11                       | 44.03          | 29.19                         | 3,765            | 1,232          | 299   | 4   | 1,131            | 154           | 23.93            | 45.01          | 6.3%                      | 176,300            | 1,412,900  | 86,762                    | \$1,893,861                              | \$5,594,232                      | \$290,410                        | \$4,013,903                                   | \$18,749,791  |
| Apr<br>May             |                              |             |                     |                     |  |                              |                             |                |                               |                  |                |   |   |                  |               |                  |                |                           |                    |            |                           |  |                                  |                                  |   |   |
| .lun                   |                              |             |                     |                     |  |                              |                             |                |                               |                  |                |   |   |                  |               |                  |                |                           |                    |            |                           |  |                                  |                                  |   |   |
| SFY20 AVG              | 11.52                        |             |                     |                     |  | 47.85                        | 19.86                       | 42.99          | 28.42                         | 3,771            | 1,229          | 355   | 11  | 1,315            | 224           | 26.63            | 44.83          | 4.2%                      | 180.333            | 1.432.333  | 87.218                    | \$718.550                                | \$884.627                        | \$215,913                        | \$3,866,533                                   | \$17,834,696  |

\*\*NOTE: EXCLUDES BUS TOKENS/PASSES

SOURCES: Cumulative Time On Rolls/Mos (Open Cases) - AF/AI, UP, CHILD ONLY, CHAP & TANF MED.

\*October 2007 New aid codes begin (TN, TN1, TN2, TP, TL & SG). These aid codes will start at 1 month for Time On Rolls. AF/Al & UP end with September data. NV Check Up Transferred to DWSS effective SFY14 (incomplete year due to conversion process).

Temporary Program TP - Discontinued 30 September 2008 as originally implemented. Valid aid code but will only be used as a result of unforeseen circumstances (natural disasters, etc).

Mandatory Potential NEON Eligs - ESS NEON REPORT (NEON Data)

Services Provided - Crystal OASIS report - OASIS NEON Participants and Expenditures Report

Number Employed Per Month - Crystal OASIS report - OASIS \_Average Hours of Employment (Runs 15th of the month)

Average Hours Worked - Crystal OASIS report - OASIS \_Average Hours of Employment (Runs the 15th of the month)
State Unemploy Rate thru TOT Jobs - NV Dept Empl, Train & Rehab, Research & Analysis

CSE Data - Child Support Enforcement Program Specialist - OCSE34 report, Row 7D, column C

REMARKS: Cumulative Time On Rolls/Mos (Open Cases) 01/03 - present - AF/Ai, UP, CHILD ONLY, CHAP & TANF MED. Add TN, TN1, TN2, TP, TL & SG 10/07. Source changed Feb 09 for better report accuracy. This explains fluctuations in averages.

Mandatory Potential NEON Eligs - FY05 first full year available.

Services Provided - FY05 first full year available.

Number Employed Per Month - FY05 first full year available (MAY05 data not available).

Average Hours Worked - FY05 first full year available (MAY05 data not available).

 $State\ Unemploy Rate\ -\ Unemployment\ rates\ are\ seasonally\ adjusted;\ prior\ month\ is\ updated\ upon\ receipt\ of\ current\ monthly\ report.$ 

HGR Jobs - HGR Jobs prior month is updated upon receipt of current monthly report. TOT Jobs - TOT Jobs prior month is updated upon receipt of current monthly report.

CSE Total Caseload - Non-welfare cases, interstate cases and Nevada TANF Cases.

CSE TANF \$'s Collected - Nevada TANF Cases (TANF starts JAN 97).

CSE IRS \$'s Collected - Non-welfare cases, interstate cases and Nevada TANF Cases.

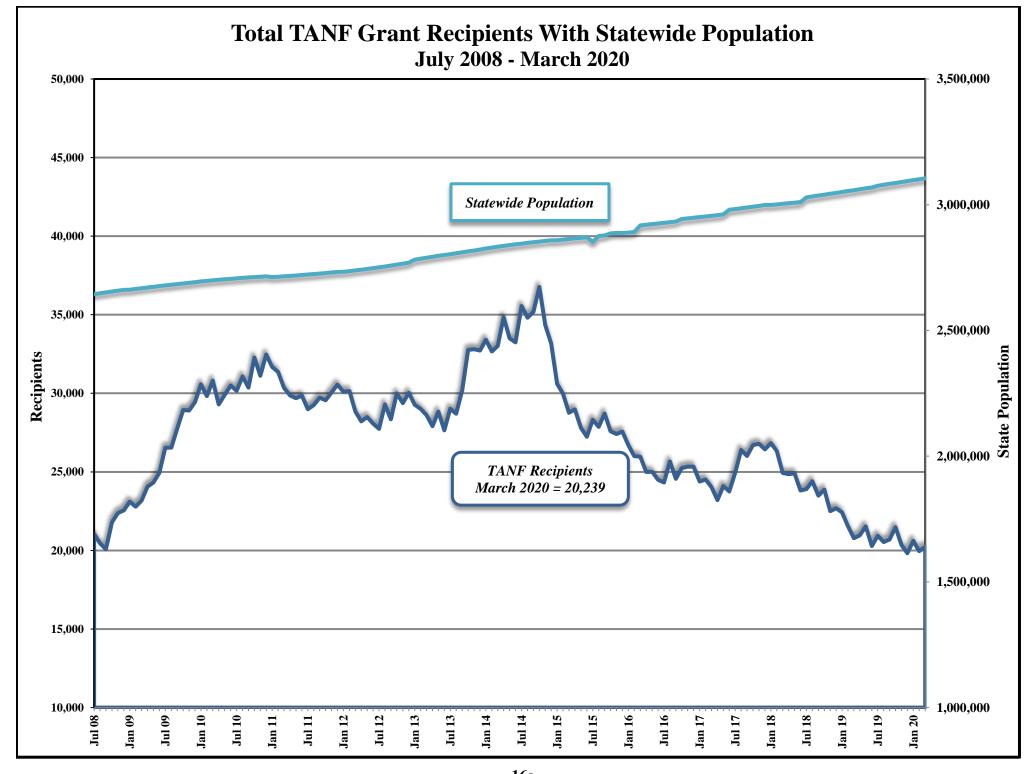
CSE UIB \$'s Collected - Non-welfare cases, interstate cases and Nevada TANF Cases.

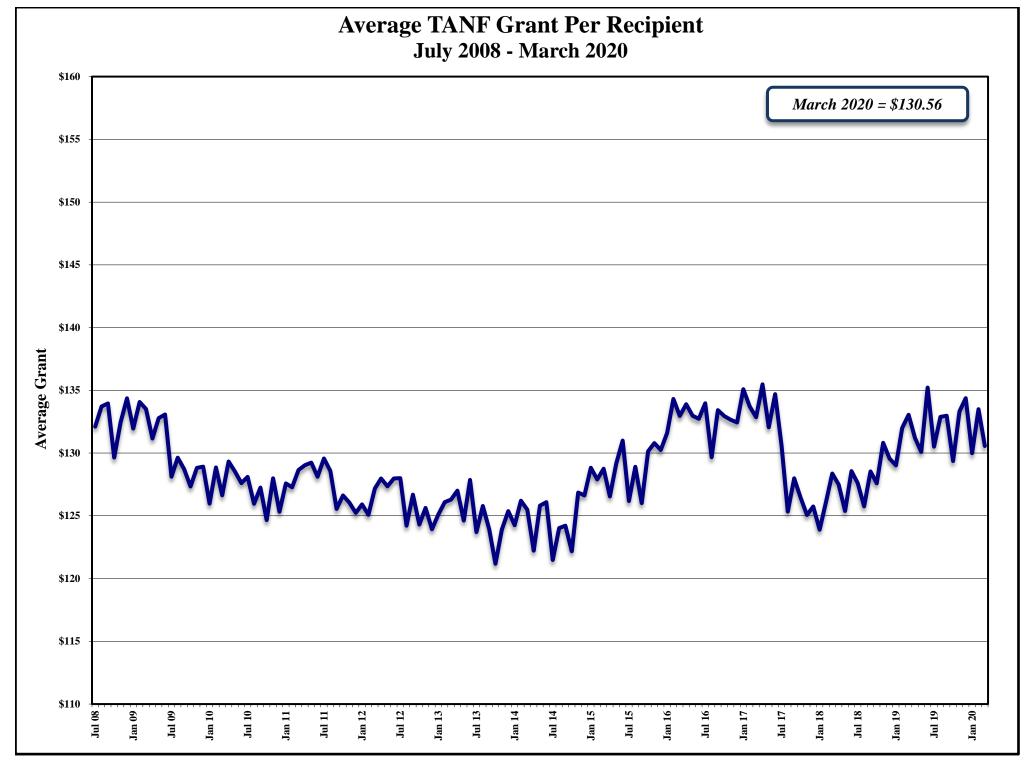
CSE Payments to Former Clients - TANF Cases (Quarterly Report Only).

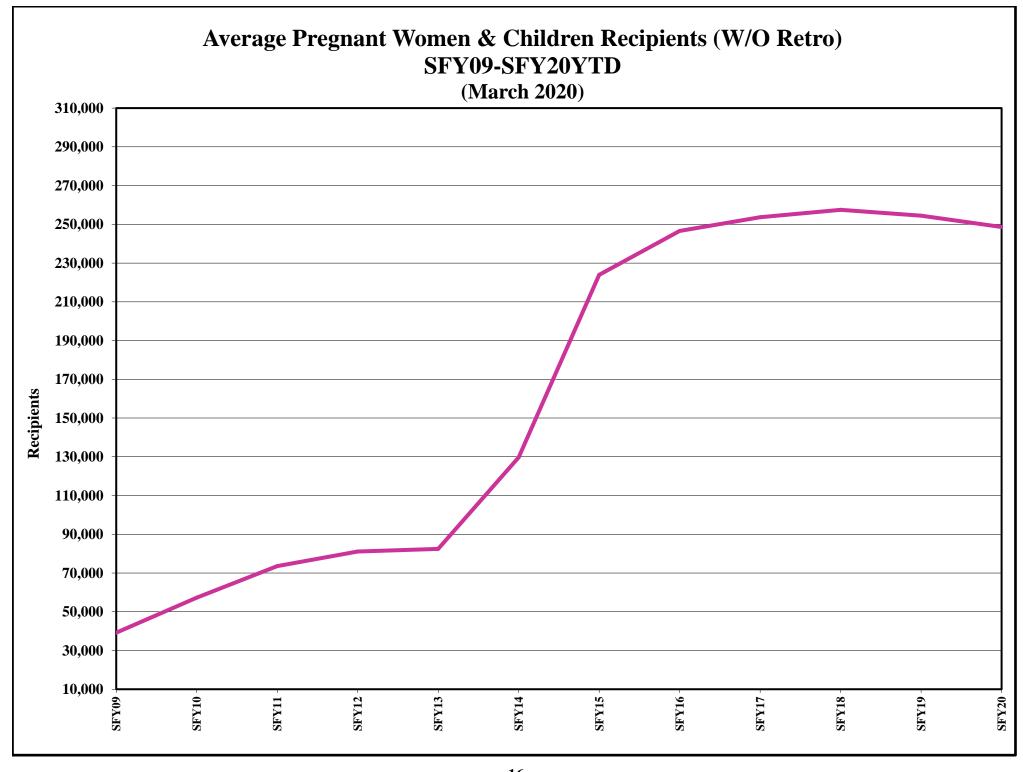
CSE Total \$'s Collected - Non-welfare cases, interstate cases and Nevada TANF Cases. Does not include UIB or IRS collections.

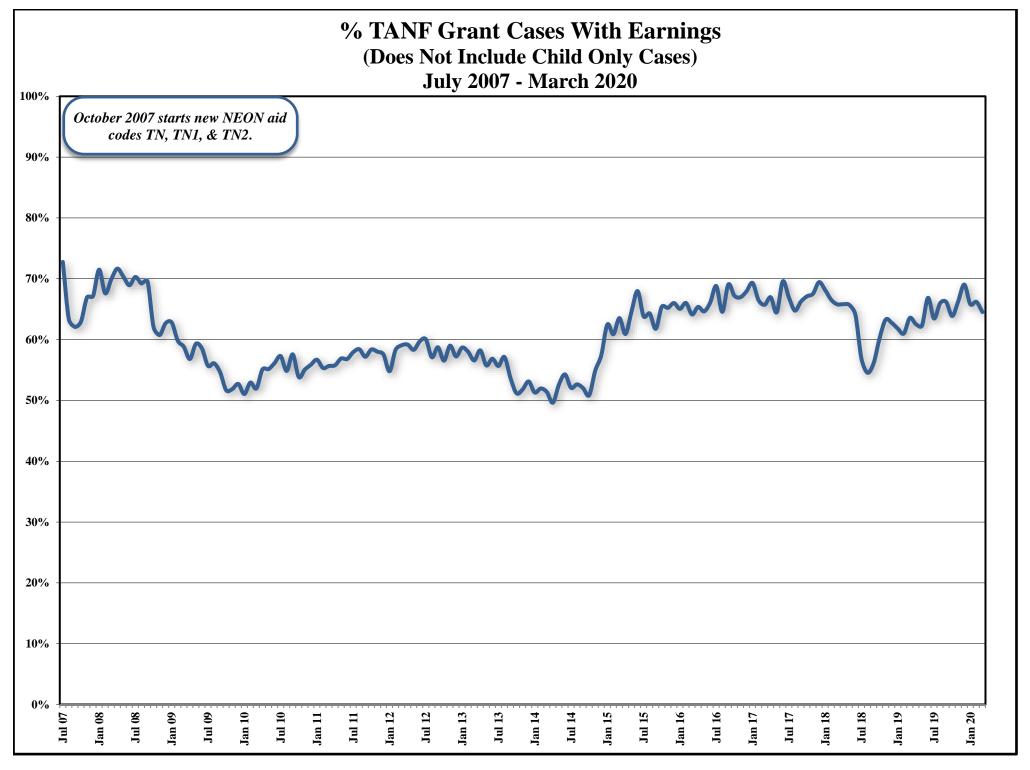
\*\*NOTE: The TANF Medicaid Program was renamed to "Other MAGI/ACA Medicaid" Starting in SFY 2014. No change to calculation with exception of addition of new ACA aid codes.

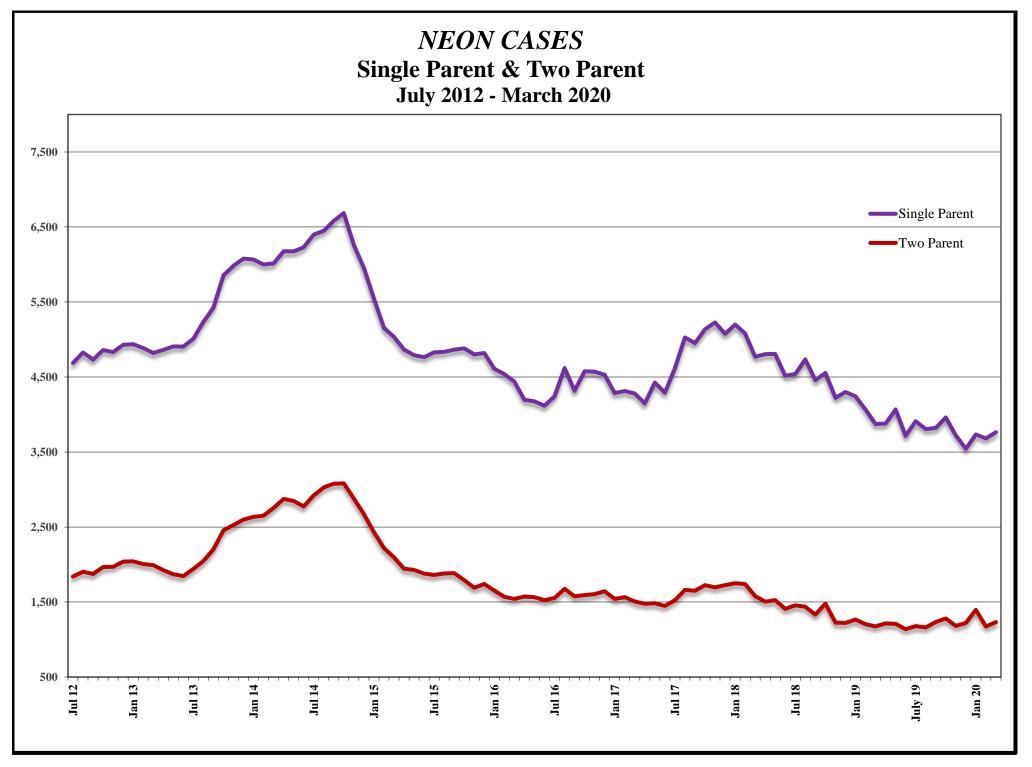
\*\*\*NOTE: October-December 2005: Child Support Enforcement IRS/UIB/Total Dollars/Payments to Former TANF Clients : These 4 columns were a quarterly figure that was divided by 3 for continuity purposes.

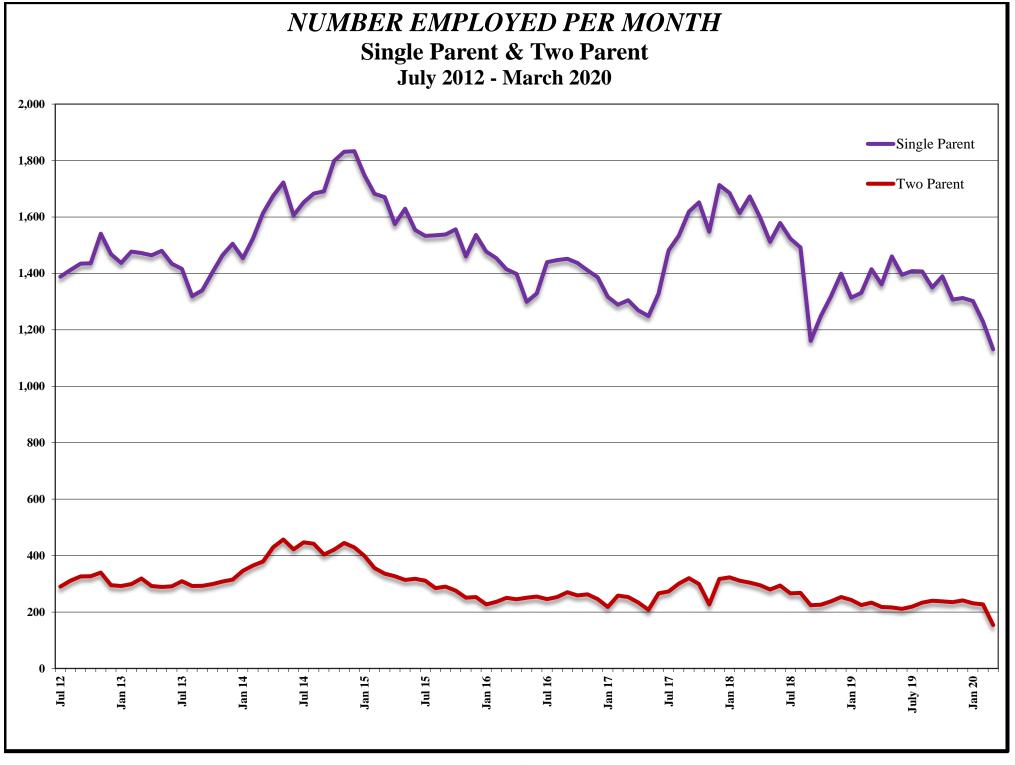


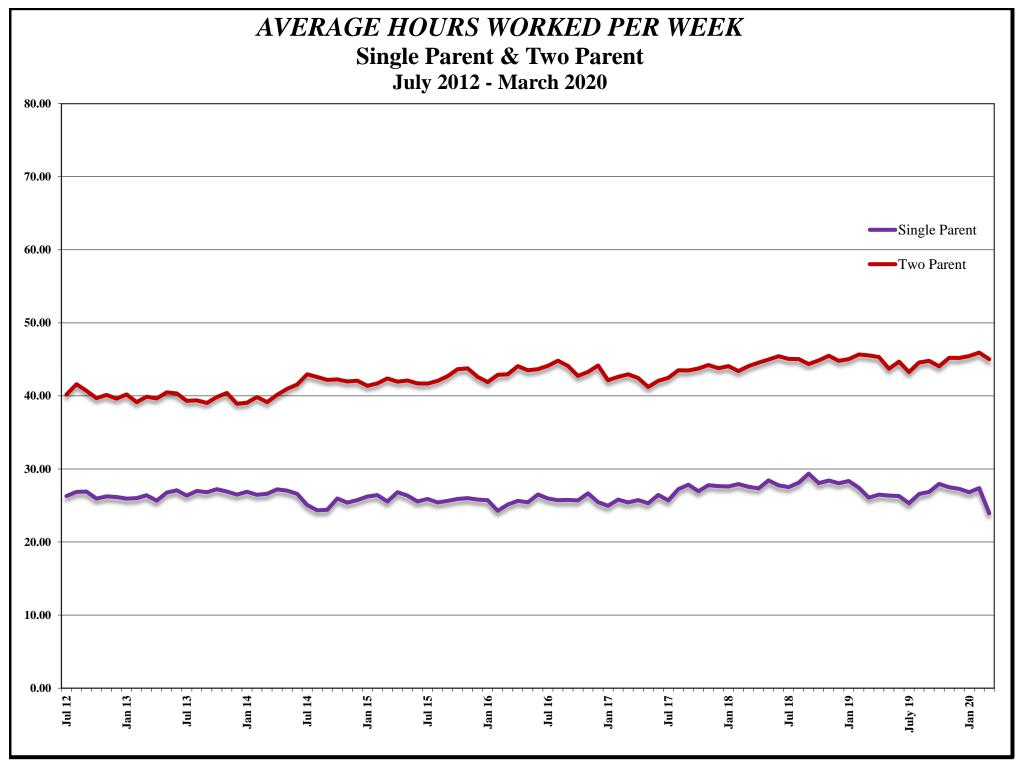


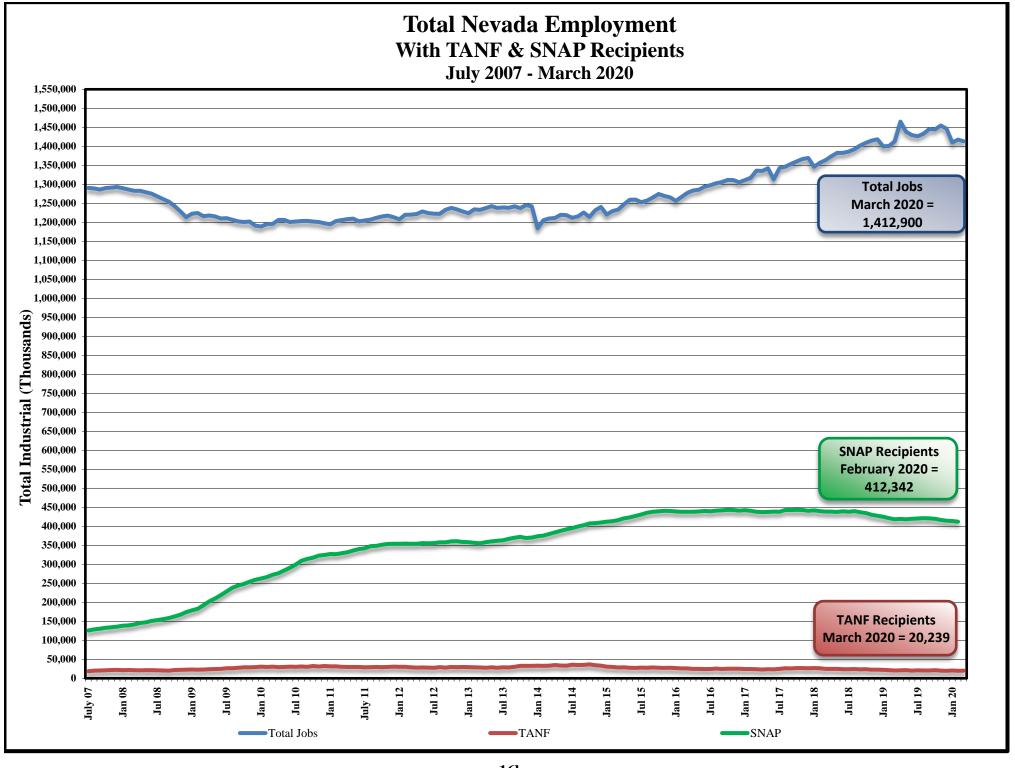


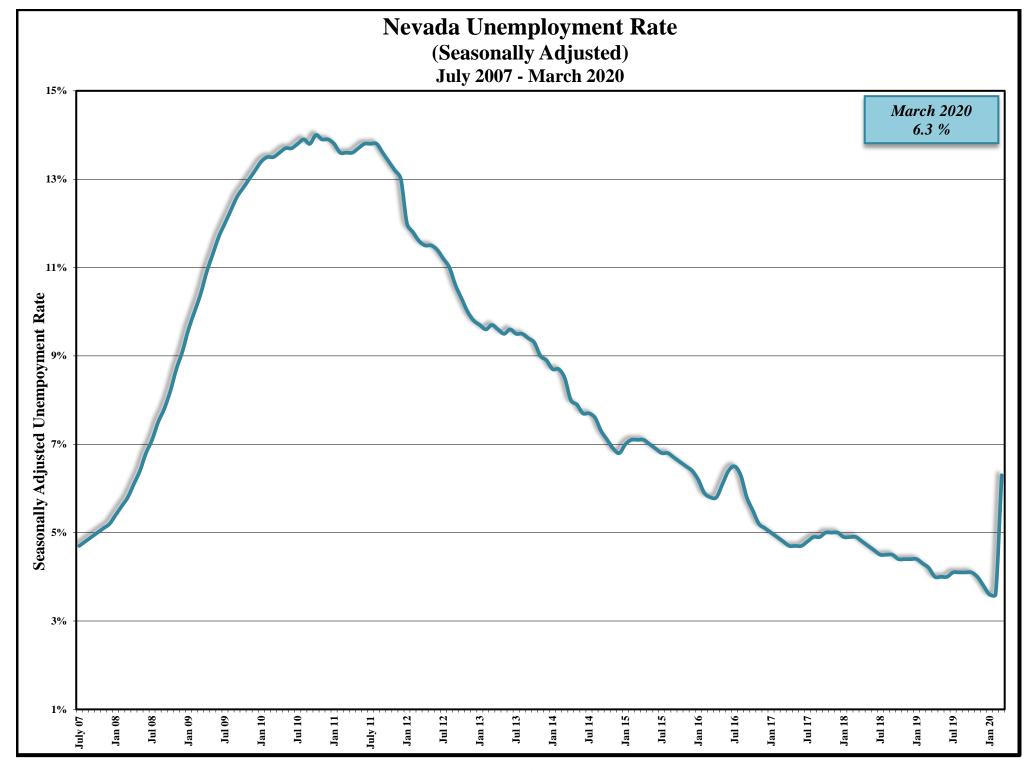


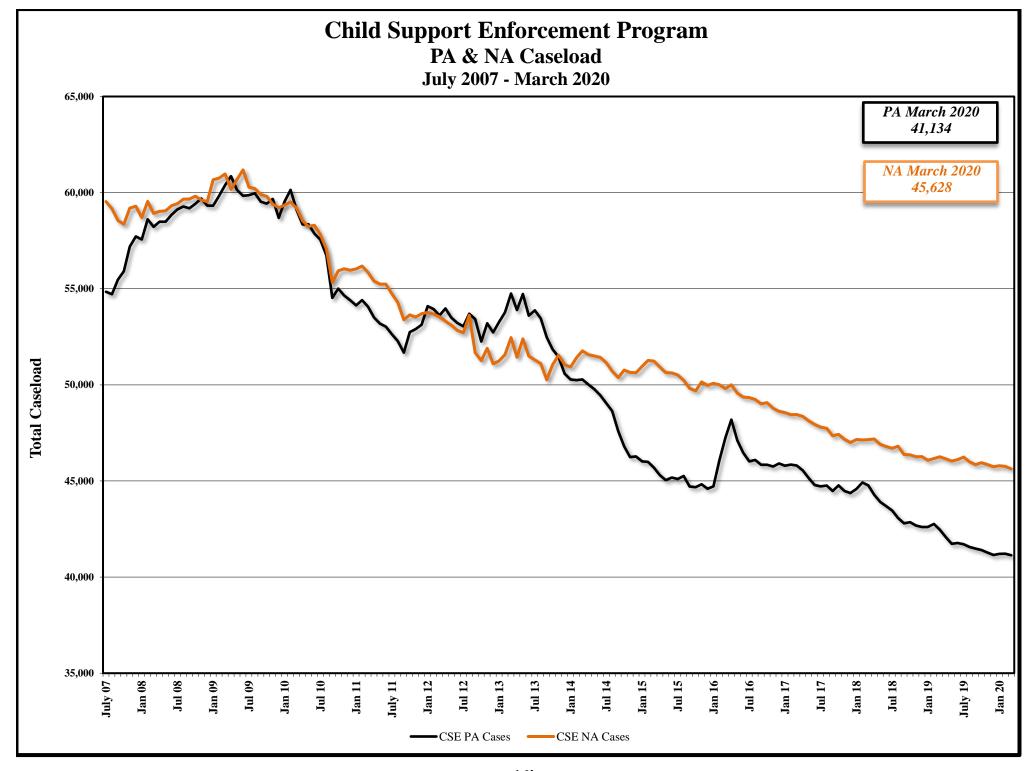


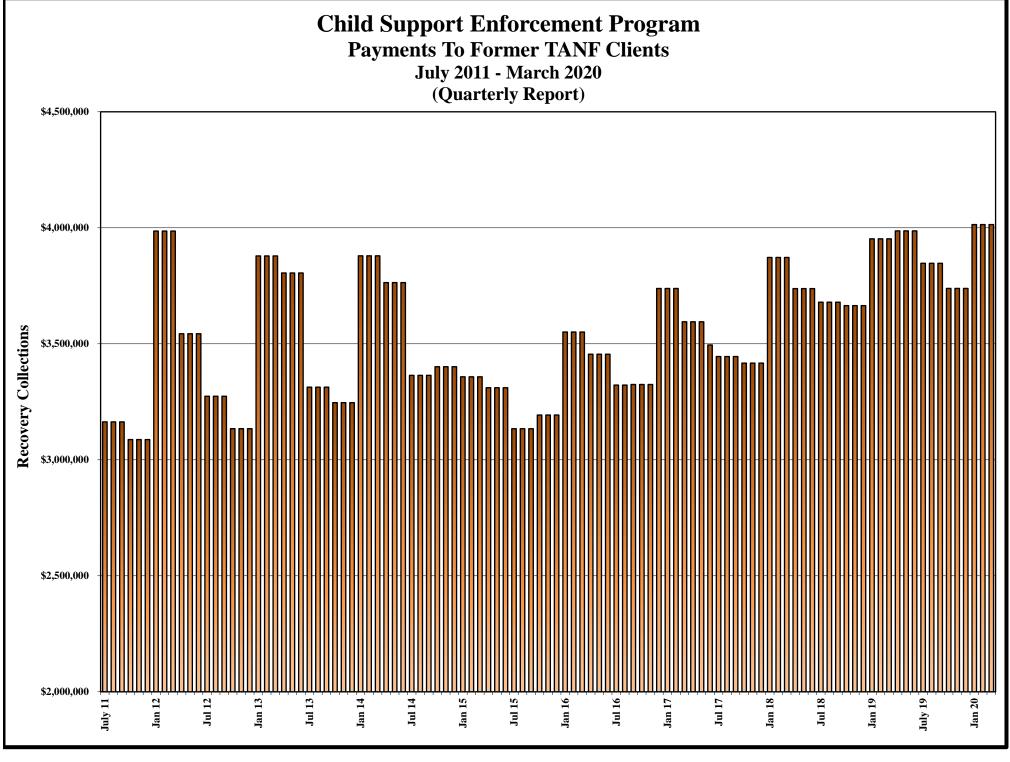












#### FY93 - FY99 MEDICAID ELIGIBLES: ANNUAL AVERAGE MONTHLY TOTALS

| MEDICAID                | FY93 A | VG     | FY94 A | VG     | FY95 A | VG     | FY96   | 5       | FY97   | ,      | FY98   | В      | FY99   | )      |
|-------------------------|--------|--------|--------|--------|--------|--------|--------|---------|--------|--------|--------|--------|--------|--------|
| ELIGIBLE RECIPIENT      | CURR   | RETRO  | CURR   | RETRO  | CURR   | RETRO  | CURR   | RETRO   | CURR   | RETRO  | CURR   | RETRO  | CURR   | RETRO  |
| CATEGORY                | ELIG    | ELIG   | ELIG   | ELIG   | ELIG   | ELIG   | ELIG   |
| TANF 1 Parent Grants    | 32,945 | 32,945 | 35,670 | 35,670 | 38,939 | 38,939 | 38,010 | 38,010  | 30,114 | 30,114 | 26,595 | 26,595 | 20,964 | 20,964 |
| TANF RELATED MED        | 3,257  | 3,257  | 3,747  | 3,747  | 4,362  | 4,362  | 5,440  | 5,440   | 5,206  | 5,206  | 5,559  | 5,559  | 8,733  | 8,733  |
| СНАР                    | 10,811 | 12,416 | 12,980 | 15,019 | 15,501 | 18,071 | 18,389 | 20,946  | 21,007 | 23,716 | 21,812 | 24,938 | 24,123 | 27,213 |
| TOTAL TANF 1 Prnt       | 47,013 |        | 52,397 |        | 58,802 |        | 61,839 |         | 56,327 |        | 53,966 |        | 53,820 |        |
| TANF 2 Parent Grnts.    | 1,410  | 1,410  | 1,673  | 1,673  | 1,634  | 1,634  | 1,210  | 1,210   | 762    | 762    | 1,254  | 1,254  | 936    | 936    |
| TANF-UP MED 42/7        | 203    | 203    | 271    | 271    | 301    | 301    | 205    | 205     | 119    | 119    | 20     | 20     | 0      | 0      |
| TANF Two Parent Rel Med | 594    | 594    | 1,291  | 1,291  | 2,129  | 2,129  | 2,753  | 2,753   | 3,007  | 3,007  | 3,340  | 3,340  | 4,072  | 4,072  |
| TOTAL TANF 2 Prnt.      | 2,207  |        | 3,235  |        | 4,064  |        | 4,168  |         | 3,888  |        | 4,613  |        | 5,007  |        |
|                         |        |        |        |        |        |        |        |         |        |        |        |        |        |        |
| TOT TANF GRANTS         | 34,355 | 34,355 | 37,343 | 37,343 | 40,573 | 40,573 | 39,220 | 39,220  | 30,876 | 30,876 | 27,848 | 27,848 | 21,900 | 21,900 |
| TOT TANF MED            | 4,054  | 4,054  | 5,309  | 5,309  | 6,792  | 6,792  | 8,398  | 8,398   | 8,332  | 8,332  | 8,919  | 8,919  | 12,805 | 12,805 |
| СНАР                    | 10,811 | 12,416 | 12,980 | 15,019 | 15,501 | 18,071 | 18,389 | 20,946  | 21,007 | 23,716 | 21,812 | 24,938 | 24,123 | 27,213 |
| TOTAL TANF              | 49,220 |        | 55,632 |        | 62,866 |        | 66,007 |         | 60,215 |        | 58,579 |        | 58,827 |        |
| AGED                    | 6,182  | 6,604  | 6,718  | 7,092  | 7,179  | 7,567  | 7,533  | 7,937   | 7,663  | 8,031  | 7,708  | 8,137  | 7,893  | 8,297  |
| BLIND                   | 355    | 373    | 365    | 381    | 376    | 389    | 374    | 386     | 375    | 388    | 377    | 393    | 389    | 403    |
| DISABLED                | 8,291  | 9,658  | 9,632  | 11,177 | 11,284 | 12,982 | 12,864 | 14,591  | 13,606 | 15,120 | 13,978 | 15,703 | 15,026 | 16,775 |
| QMB                     | 2,204  | 2,308  | 2,521  | 2,648  | 3,014  | 3,226  | 3,523  | 3,742   | 3,966  | 4,169  | 4,118  | 4,347  | 4,561  | 4,632  |
| SLMB                    |        |        | 177    | 177    | 419    | 419    | 949    | 949     | 1,278  | 1,278  | 1,545  | 1,545  | 1,988  | 1,988  |
| COUNTY MATCH            | 623    | 761    | 776    | 926    | 910    | 1,057  | 842    | 1,007   | 912    | 1,098  | 899    | 1,072  | 953    | 1,145  |
| TOTAL TANF & MAABD      | 66,875 | 70,529 | 75,821 | 80,072 | 86,048 | 91,076 | 92,092 | 97,176  | 88,015 | 93,008 | 87,204 | 92,902 | 89,637 | 95,157 |
| REFUGEE                 | 89     | 106    | 62     | 93     |        |        |        |         |        |        |        |        |        | -      |
| CHILD WELFARE           | 1,474  | 2,087  | 1,425  | 2,174  | 2,481  | 2,722  | 2,716  | 2,842   | 2,744  | 2,899  | 3,381  | 3,365  | 3,612  | 3,466  |
| TOTAL MEDICAID          | 68,438 | 72,722 | 77,308 | 82,339 | 88,529 | 93,798 | 94,808 | 100,018 | 90,759 | 95,907 | 90,585 | 96,267 | 93,249 | 98,623 |

NOTES: 1. Totals may not sum due to rounding. Retros are from system WL80737A one year after the FY ends. TANF Cash and TANF MED have no retro. AFDC/TANF has no retro. NSWD Refugee program ended 6/30/94.

#### FY00 - FY05 MEDICAID ELIGIBLES: ANNUAL AVERAGE MONTHLY TOTALS

| MEDICAID                                     | FYO              | 0                | FY0              | 1                |
|--|------------------|------------------|------------------|------------------|
| ELIGIBLE RECIPIENT<br>CATEGORY               | CURR<br>ELIG     | RETRO<br>ELIG    | CURR<br>ELIG     | RETRO<br>ELIG    |
| TANF 1 PARENT GRANTS<br>TANF 2 PARENT GRANTS | 15,830<br>831    | 15,830<br>831    | 16,867<br>1,256  | 16,867<br>1,256  |
| TOTAL TANF GRANTS                            | 16,661           | 16,661           | 18,123           | 18,123           |
| TANF RELATED MED<br>CHAP                     | 18,810<br>24,222 | 18,810<br>25,304 | 32,140<br>21,177 | 32,140<br>25,501 |
| TOTAL TANF RELATED MED                       | 43,033           | 44,114           | 53,317           | 57,641           |
| TOTAL TANF GRANTS<br>TOTAL TANF MED          | 16,661<br>43,033 | 16,661<br>44,114 | 18,123<br>53,317 | 18,123<br>57,641 |
| TOTAL TANF                                   | 59,694           | 60,776           | 71,440           | 75,764           |
| AGED   | 8,152            | 8,558            | 8,217            | 8,598            |
| BLIND  | 345              | 330              | 305              | 366              |
| DISABLED                                     | 15,983           | 17,707           | 17,465           | 19,352           |
| QMB  | 5,001            | 4,950            | 5,223            | 5,214            |
| SLMB   | 2,326            | 2,326            | 3,208            | 3,208            |
| HIWA   |                  |                  |                  |                  |
| COUNTY MATCH                                 | 997              | 1,198            | 1,087            | 1,309            |
| TOTAL MAABD                                  | 32,804           | 35,069           | 35,505           | 38,047           |
| TOTAL TANF & MAABD                           | 92,498           | 95,845           | 106,945          | 113,811          |
| CHILD WELFARE                                | 3,854            | 3,567            | 4,009            | 3,832            |
|  | 96,352           | 99,412           | 110,954          | 117,643          |

| FY0     | 1       | MEDICAID                         | FY0     | 2       | FY0     | 3       | FY0     | 4       | FY      | 05      |
|---------|---------|----------------------------------|---------|---------|---------|---------|---------|---------|---------|---------|
| CURR    | RETRO   | ELIGIBLE RECIPIENT               | CURR    | RETRO   | CURR    | RETRO   | CURR    | RETRO   | CURR    | RETRO   |
| ELIG    | ELIG    | CATEGORY                         | ELIG    |
| 16,867  | 16,867  | (AF) TANE 1 PARENT GRANTS        | 19,654  | 19,654  | 19,501  | 19,501  | 15,010  | 15,010  | 12,442  | 12,442  |
| 1,256   | 1,256   | (AI) TANF 2 PARENT INCAP GRANTS  | 390     | 390     | 329     | 329     | 215     | 215     | 221     | 221     |
| _,      | _,,     | (UP) TANF 2 PARENT GRANTS        | 3,211   | 3,211   | 3,489   | 3,489   | 2,340   | 2,340   | 1,912   | 1,912   |
|         |         | (CON) TANF NNCT GRANTS           | 3,869   | 3,869   | 4,279   | 4,279   | 3,551   | 3,551   | 3,208   | 3,208   |
|         |         | (COK) TANF KINSHIP GRANTS        | **55    | **55    | 285     | 285     | 281     | 281     | 306     | 306     |
|         |         | (COA) TANF NONQUAL/NONCIT GRANTS | 1,018   | 1,018   | 1,657   | 1,657   | 1,808   | 1,808   | 1,896   | 1,896   |
|         |         | (COS) TANF SSI HOUSEHOLD GRANTS  | 526     | 526     | 1,381   | 1,381   | 1,639   | 1,639   | 1,651   | 1,651   |
|         |         | (COF) TANF FPP GRANTS*           | 112     | 112     | 112     | 112     | 112     | 112     | 112     | 112     |
| 18,123  | 18,123  | TOTAL TANF GRANTS                | 28,809  | 28,809  | 31,034  | 31,034  | 24,956  | 24,956  | 21,748  | 21,748  |
|         |         |                                  |         |         |         |         |         |         |         |         |
| 32,140  | 32,140  | TANF RELATED MED                 | 45,290  | 45,290  | 58,692  | 58,692  | 67,929  | 67,929  | 70,687  | 70,687  |
| 21,177  | 25,501  | СНАР                             | 19,258  | 23,672  | 22,211  | 25,275  | 23,154  | 26,650  | 23,659  | 26,752  |
| 53,317  | 57,641  | TOTAL TANF RELATED MED           | 64,549  | 68,962  | 80,903  | 83,967  | 91,083  | 94,579  | 94,347  | 97,439  |
| 18,123  | 18,123  | TOTAL TANF GRANTS                | 28,809  | 28,809  | 31,034  | 31,034  | 24,956  | 24,956  | 21.748  | 21,748  |
| 53,317  | 57,641  | TOTAL TANF GRANTS                | 64,549  | 68,962  | 80,903  | 83,966  | 91,083  | 94,579  | 94,347  | 97,439  |
| 33,317  | 37,041  | TOTAL TANT WED                   | 04,549  | 08,302  | 80,303  | 83,300  | 91,083  | 34,373  | 34,347  | 37,433  |
| 71,440  | 75,764  | TOTAL TANF                       | 93,358  | 97,771  | 111,937 | 115,000 | 116,039 | 119,535 | 116,094 | 119,187 |
| 8,217   | 8,598   | AGED                             | 8,598   | 8,919   | 9,014   | 9,291   | 9,462   | 9,822   | 9,861   | 10,125  |
|         |         |                                  |         |         |         |         |         |         |         |         |
| 305     | 366     | BLIND                            | 305     | 374     | 325     | 331     | 339     | 351     | 344     | 353     |
| 17,465  | 19,352  | DISABLED                         | 19,138  | 21,048  | 20,602  | 22,399  | 21,926  | 24,354  | 23,071  | 24,748  |
| 5,223   | 5,214   | QMB                              | 5,577   | 5,566   | 6,532   | 6,437   | 7,558   | 7,710   | 7,403   | 7,410   |
| ,       | ŕ       |                                  | ,       | ,       | •       | ,       | •       |         | ,       | ·       |
| 3,208   | 3,208   | SLMB                             | 3,795   | 3,795   | 4,505   | 4,505   | 4,973   | 4,973   | 5,273   | 5,273   |
|         |         | HIWA                             |         |         |         |         |         |         | 7       | 10      |
| 1,087   | 1,309   | COUNTY MATCH                     | 1,161   | 1,340   | 1,201   | 1,373   | 1,180   | 1,396   | 1,229   | 1,409   |
| 1,007   | 1,303   |                                  | 1,101   | 1,540   | 1,201   | 1,373   | 1,100   | 2,050   | 1,223   | 1,405   |
| 35,505  | 38,047  | TOTAL MAABD                      | 38,573  | 41,042  | 42,179  | 44,336  | 45,439  | 48,606  | 47,188  | 49,328  |
| 106,945 | 113,811 | TOTAL TANF & MAABD               | 131,931 | 138,814 | 154,116 | 159,336 | 161,477 | 168,141 | 163,282 | 168,515 |
| -       |         |                                  |         |         | •       |         | -       |         | •       | -       |
| 4,009   | 3,832   | CHILD WELFARE                    | 4,295   | 4,302   | 4,985   | 4,945   | 5,088   | 5,052   | 6,271   | 5,887   |
|         | 117,643 | TOTAL MEDICAID                   | 136,114 | 143,003 | 158,989 | 164,168 | 166,453 | 173,081 | 169,441 | 174,289 |

NOTE: Totals may not sum due to rounding. Retros are from WL80737A one year after the FY ends. TANF Cash and TANF MED have no retro.

HIWA program starts FY05.

<sup>\*\*</sup> FY02 Kinship average is based on a 6-mo average, since the program started mid-fiscal year. A 12-month average is used for this spreadsheet for Total TANF. Therefore, Total TANF will not equal the sum of each program since Kinship is listed a FPP totals are deducted from "Total Medicaid" figures because they are included in the "Disabled" category.

#### FY06 - FY11 MEDICAID ELIGIBLES: ANNUAL AVERAGE MONTHLY TOTALS

| MEDICAID  | FY0          | 6            | FY07           |                | FY08    |         | FY09    |         | FY1     | 0                                       | FY11                                    | !          |
|---|--------------|--------------|----------------|----------------|---------|---------|---------|---------|---------|---|---|------------|
| ELIGIBLE RECIPIENT  | CURRENT      | RETRO        | CURRENT        | RETRO          | CURRENT | RETRO   | CURRENT | RETRO   | CURRENT | RETRO                                   | CURRENT                                 | RETRO      |
| CATEGORY  | ELIG         | ELIG         | ELIG           | ELIG           | ELIG    | ELIG    | ELIG    | ELIG    | ELIG    | ELIG                                    | ELIG                                    | ELIG       |
| ()  |              |              |                |                |         |         |         |         |         |   |   |            |
| (AF) TANE 1 PARENT GRANTS                                 | 10,818       | 10,818       |                | 9,408          |         |         |         |         |         |   |   |            |
| (AI) TANF 2 PARENT INCAP GRANTS (UP) TANF 2 PARENT GRANTS | 194<br>1,642 | 194<br>1,642 | 154<br>1,438   | 154<br>1,438   |         |         |         |         |         |   |   |            |
|   | 3,077        | 3,077        | 1,438<br>2,864 | 1,438<br>2,864 |         |         |         |         |         |   |   |            |
| (CON) TANF NNCT GRANTS (COK) TANF KINSHIP GRANTS          | 3,077        | 3,077        | 459            | 2,864<br>459   |         |         |         |         |         |   |   |            |
| (COA) TANF NONQUAL/NONCIT GRANTS                          | 2,006        | 2,006        | 1,882          | 1,882          |         |         |         |         |         |   |   |            |
| (COS) TANF SSI HOUSEHOLD GRANTS                           | 1,567        | 1,567        | 1,508          | 1,508          |         |         |         |         |         |   |   |            |
| (HK) TANF HURRICANE KATRINA GRANTS*                       | 566          | 566          | 1,500          | 1,500          |         |         |         |         |         |   |   |            |
| TOTAL TANF GRANTS   | 19,880       | 19,880       | 17,712         | 17,712         |         |         |         |         |         |   |   |            |
|   |              |              |                |                |         |         |         |         |         |   |   |            |
| TANF RELATED MED  | 67,675       | 67,675       |                | 63,008         | 80,813  | 80,813  | 90,177  | 90,177  | 108,951 | 117,486                                 |   | 134,186    |
| CHAP  | 24,701       | 28,035       | 25,470         | 28,674         | 28,591  | 31,568  | 39,202  | 43,255  | 57,279  | 62,272                                  | 73,560                                  | 77,786     |
| TOTAL TANF RELATED MED                                    | 92,376       | 95,710       | 88,478         | 91,682         | 109,404 | 112,381 | 129,380 | 133,432 | 166,230 | 179,758                                 | 200,325                                 | 211,972    |
|   |              |              |                | 52,002         |         |         |         |         |         |   |   |            |
| TOTAL TANF GRANTS   | 19,880       | 19,880       | 17,712         | 17,712         | 4,934   | 4,934   |         |         |         |   |   |            |
| TOTAL TANF MED  | 92,376       | 95,710       | 88,478         | 91,682         |         |         |         |         |         |   |   |            |
|   |              |              |                |                |         |         |         |         |         |   |   |            |
| TOTAL TANF  | 112,256      | 115,590      | 106,190        | 109,395        |         |         |         |         |         |   |   |            |
| AGED  | 10,240       | 10,445       | 10,583         | 10,813         | 10,996  | 11,120  | 11,165  | 11,347  | 9,801   | 10,030                                  | 10,163                                  | 10,357     |
| AGEB  | 10,240       | 10,443       | 10,505         | 10,013         | 10,550  | 11,120  | 11,103  | 11,547  | 3,001   | 10,030                                  | 10,103                                  | 10,337     |
| BLIND   | 354          | 361          | 370            | 376            | 366     | 371     | 381     | 385     | 327     | 333                                     | 336                                     | 340        |
|   |              |              |                |                |         |         |         |         |         |   |   |            |
| DISABLED  | 23,430       | 24,922       | 23,847         | 25,468         | 24,862  | 26,360  | 25,847  | 27,415  | 25,620  | 27,561                                  | 27,850                                  | 29,829     |
|   |              |              |                |                |         |         |         |         |         |   |   |            |
| HCBW (DWSS)   |              |              |                |                |         |         |         |         | 3,696   | 3,753                                   | 3,931                                   | 3,977      |
| HCBW (DHCFP)  |              |              |                |                |         |         |         |         | 3,687   | 3,687                                   | 3,860                                   | 3,977      |
| nesw (blicir)   |              |              |                |                |         |         |         |         | 3,087   | 3,087                                   | 3,800                                   | 3,311      |
| QMB   | 6,927        | 6,895        | 7,129          | 7,088          | 7,674   | 7,594   | 8,507   | 8,431   | 9,123   | 9,070                                   | 10,682                                  | 10,537     |
|   | -,-          | .,           | ,              | ,              | ,-      | ,       | -,      | -, -    | , -     | ,,,,,,,,,,,,,,,,,,,,,,,,,,,,,,,,,,,,,,, | ,,,,,                                   | -,         |
| SLMB  | 5,630        | 5,630        | 6,171          | 6,171          | 6,599   | 6,599   | 7,071   | 7,071   | 7,819   | 8,105                                   | 9,366                                   | 9,600      |
|   |              |              |                |                |         |         |         |         |         |   |   |            |
| HIWA  | 21           | 23           | 20             | 21             | 25      | 28      | 16      | 17      | 13      | 12                                      | 10                                      | 11         |
|   |              |              |                |                |         |         |         |         |         |   |   |            |
| COUNTY MATCH  | 1,271        | 1,483        | 1,285          | 1,468          | 1,261   | 1,419   | 1,278   | 1,425   | 1,214   | 1,397                                   | 1,212                                   | 1,373      |
| TOTAL MAABD   | 47,874       | 49,759       | 49,405         | 51,405         | 51,782  | 53,491  | 54,266  | 56,091  | 57,613  | 60,262                                  | 63,551                                  | 66,023     |
|   |              | -,           |                |                |         | ,       | - ,     | /       |         | ,                                       | ,,,,,,,,,,,,,,,,,,,,,,,,,,,,,,,,,,,,,,, |            |
| TOTAL TANF & MAABD  | 160,130      | 165,350      | 155,595        | 160,800        | 161,186 | 165,872 | 183,645 | 189,522 | 223,843 | 240,019                                 | 263,876                                 | 277,995    |
| SIN D WELFARE   | 7.00         |              | 7.00           |                | 7       | 7,00    | 7.0     | 7.50    | 0.000   | 7                                       | 0.000                                   | <b>-</b> , |
| CHILD WELFARE   | 7,301        | 6,950        | 7,180          | 6,996          | 7,790   | 7,492   | 7,914   | 7,534   | 8,080   | 7,556                                   | 8,395                                   | 7,453      |
| TOTAL MEDICAID  | 167,431      | 172,300      | 162,775        | 167,796        | 173,909 | 178,298 | 191,559 | 197,056 | 231,923 | 247,576                                 | 272,271                                 | 285,448    |
| TO THE MEDICALD   | 107,431      | 172,300      | 102,773        | 107,730        | 173,303 | 110,230 | 131,333 | 137,030 | 231,323 | 247,370                                 | 2/2,2/1                                 | 203,440    |
| TOTAL MEDICAID (DHCFP)**                                  |              |              |                |                |         |         |         |         | 231,914 | 247,510                                 | 272,200                                 | 285,448    |

#### Note:

Totals may not sum due to rounding. Retros are from WL80737A one year after the FY ends. TANF Cash and TANF MED have no retro.

Effective FY10 DWSS TOTAL MEDICAID HCBW IS FROM AFR56A MONTHLY AID CODE REPORT FOR THE CURRENT MONTH

<sup>\*</sup> Effective September 2005 Hurricane Katrina Aid Code HK began and ended December 31, 2005 (HK TANF) and February 2006 (HK Med-Only).

Effective October 2007 all TANF Cash Program recipients are not automatically eligible for Medicaid. TANF Cash recipients have a dual TANF Med aid code.

FY08YTD column includes July-September 2007 average TANF grants as they were Med eligible during those months.

<sup>\*\*</sup> Effective FY10 DHCFP TOTAL MEDICAID Includes HCBW provided by DHCFP and may have up to a 2 to 3 month lag time.

# SFY12 - SFY19 & SFY20YTD MEDICAID ELIGIBLES ANNUAL AVERAGE TOTALS WITH SFY20 - SFY21 PROJECTIONS

| MEDICAID                        | SFY     | 12      | SFY     | 13      | SF      | /14     | SFY     | 15      | SFY16   | SFY17   | SFY18   | SFY19   | SFY20YTD | SFY20P  | SFY21P  |
|---------------------------------|---------|---------|---------|---------|---------|---------|---------|---------|---------|---------|---------|---------|----------|---------|---------|
| ELIGIBLE RECIPIENT              | CURRENT | RETRO   | CURRENT | RETRO   | CURRENT | PROJ    | CURRENT | PROJ    | CURRENT | CURRENT | CURRENT | CURRENT | PROJ     | PROJ    | PROJ    |
| CATEGORY                        | ELIG    | ELIG    | ELIG    | ELIG    | ELIG    | RETRO   | ELIG    | RETRO   | ELIG    | ELIG    | ELIG    | ELIG    | ELIG     | ELIG    | ELIG    |
| **ADULT/ACA MEDICAID            | 132,157 | 139,930 | 135,823 | 144,885 | 157,513 | 165,780 | 234,927 | 257,632 | 259,276 | 275,330 | 284,116 | 282,528 | 279,069  | 289,783 | 295,732 |
| PREGNANT WOMEN & CHILDREN       | 81,097  | 85,264  | 82,448  | 87,309  | 129,699 | 136,833 | 223,931 | 235,309 | 1       | 253,668 | 257,493 | 254,470 | 248,630  | 256,870 | 260,066 |
|                                 |         |         |         |         |         |         |         |         |         |         |         |         |          |         |         |
| TOTAL ADULT MED/ACA & PWC       | 213,254 | 225,194 | 218,271 | 232,194 | 287,212 | 302,613 | 458,858 | 492,941 | 505,872 | 528,998 | 541,608 | 536,998 | 527,699  | 546,653 | 555,798 |
| AGED                            | 10,398  | 10,546  | 10,657  | 10,902  | 10,974  | 11,136  | 11,623  | 11,779  | 12,181  | 12,703  | 13,062  | 13,686  | 14,373   | 14,575  | 15,578  |
| BLIND                           | 344     | 352     | 336     | 343     | 338     | 347     | 350     | 350     | 368     | 372     | 364     | 350     | 349      | 351     | 363     |
| DISABLED                        | 29,970  | 31,583  | 31,826  | 33,558  | 34,291  | 36,229  | 37,272  | 38,311  | 39,318  | 41,191  | 41,833  | 41,779  | 41,421   | 41,648  | 42,655  |
| HCBW (DWSS)                     | 3,993   | 4,016   | 3,960   | 4,007   | 4,186   | 4,232   | 4,433   | 4,481   | 4,701   | 4,831   | 5,083   | 5,395   | 5,640    | 5,702   | 5,978   |
| HCBW (DHCFP)                    | 3,589   | 3,628   | 3,904   | 3,947   | 4,105   | 4,150   | 4,346   | 4,394   | 4,571   | 4,777   | 5,051   | 5,353   | 5,519    | 5,591   | 5,963   |
| QMB                             | 12,674  | 12,559  | 13,550  | 13,506  | 15,013  | 15,013  | 17,465  | 17,465  | 19,482  | 21,887  | 24,275  | 25,344  | 26,132   | 26,429  | 27,793  |
| SLMB                            | 10,756  | 11,066  | 11,471  | 11,862  | 12,127  | 12,127  | 13,218  | 13,445  | 14,467  | 15,602  | 16,334  | 17,213  | 17,814   | 17,952  | 18,983  |
| HIWA                            | 8       | 8       | 6       | 6       | 4       | 4       | 3       | 3       | 3       | 4       | 4       | 3       | 3        | 3       | 3       |
| COUNTY MATCH                    | 1,353   | 1,521   | 1,299   | 1,513   | 1,299   | 1,473   | 1,321   | 1,428   | 1,317   | 1,350   | 1,342   | 1,346   | 1,373    | 1,391   | 1,445   |
| TOTAL MAABD<br>(DWSS HCBW ONLY) | 69,496  | 71,651  | 73,105  | 75,698  | 78,232  | 80,562  | 85,685  | 87,262  | 91,837  | 97,939  | 102,297 | 105,116 | 107,105  | 108,050 | 112,797 |
| (5.05.1.05.1.01.1)              |         |         |         |         |         |         |         |         |         |         |         |         |          |         |         |
| TOTAL ADULT MED & MAABD (DWSS)  | 282,750 | 296,845 | 291,376 | 307,893 | 365,444 | 383,174 | 544,543 | 580,203 | 597,708 | 626,937 | 643,906 | 642,114 | 634,804  | 654,703 | 668,595 |
| CHILD WELFARE                   | 7,190   | 7,314   | 8,172   | 8,314   | 9,141   | 9,141   | 9,718   | 9,708   | 10,604  | 10,897  | 11,070  | 11,625  | 12,092   | 12,200  | 12,817  |
| TOTAL MEDICAID (DWSS)*          | 289,940 | 304,160 | 299,548 | 316,206 | 374,585 | 392,315 | 554,261 | 589,911 | 608,312 | 637,834 | 654,976 | 653,739 | 646,896  | 666,903 | 681,411 |
| TOTAL MEDICAID (DHCFP)**        | 289,537 | 303,772 | 299,492 | 316,146 | 374,504 | 392,233 | 554,174 | 589,824 | 608,182 | 637,780 | 654,943 | 653,697 | 646,775  | 666,792 | 681,396 |

#### NOTE:

- \* DWSS TOTAL MEDICAID HCBW IS FROM AFR56A MONTHLY AID CODE REPORT FOR THE CURRENT MONTH.
- \*\* DHCFP TOTAL MEDICAID INCLUDES HCBW PROVIDED BY DHCFP AND MAY HAVE UP TO A 2 TO 3 MONTH LAG TIME (EFFECTIVE SFY10).
- \*\* "ADULT MEDICAID/ACA" PREVIOUSLY KNOWN AS "TANF MEDICAID". NAME CHANGED STARTING IN SFY 2014.

Totals may not sum due to rounding.

#### **SFY20 MEDICAID ELIGIBLES**

| MEDICAID                       | JUL 19  | AUG 19  | SEP 19  | OCT 19  | NOV 19  | DEC 19  | JAN 20  | FEB 20  | MAR 20  | APR 20 | MAY 20 | JUN 20 | SFY20 AVG |
|--------------------------------|---------|---------|---------|---------|---------|---------|---------|---------|---------|--------|--------|--------|-----------|
| ELIGIBLE RECIPIENT             | CURR    | CURR   | CURR   | CURR   | CURR      |
| CATEGORY                       | ELIG    | ELIG   | ELIG   | ELIG   | ELIG      |
|                                |         |         |         |         |         |         |         |         |         |        |        |        |           |
| **ADULT/ACA MEDICAID           | 280,158 | 279,803 | 279,543 | 279,641 | 277,507 | 278,020 | 278,579 | 277,890 | 280,480 |        |        |        | 279,069   |
| PREGNANT WOMEN & CHILDREN      | 251,426 | 251,660 | 251,276 | 250,388 | 247,653 | 247,184 | 246,894 | 245,754 | 245,434 |        |        |        | 248,630   |
| TOTAL ADULT MED/ACA & PWC      | 531,584 | 531,463 | 530,819 | 530,029 | 525,160 | 525,204 | 525,473 | 523,644 | 525,914 |        |        |        | 527,699   |
| AGED                           | 14,030  | 14,075  | 14,169  | 14,366  | 14,441  | 14,517  | 14,552  | 14,582  | 14,626  |        |        |        | 14,373    |
| BLIND                          | 347     | 339     | 348     | 355     | 351     | 352     | 351     | 350     | 347     |        |        |        | 349       |
| DISABLED                       | 41,509  | 41,420  | 41,510  | 41,544  | 41,501  | 41,529  | 41,358  | 41,315  | 41,101  |        |        |        | 41,421    |
| HCBW (DWSS)                    | 5,563   | 5,577   | 5,613   | 5,612   | 5,598   | 5,624   | 5,646   | 5,662   | 5,864   |        |        |        | 5,640     |
| HCBW (DHCFP) (SEE NOTE BELOW)  | 5,463   | 5,510   | 5,508   | 5,491   | 5,517   | 5,513   | 5,533   | 5,575   | 5,557   |        |        |        | 5,519     |
| QMB                            | 25,942  | 25,857  | 25,979  | 25,943  | 26,154  | 26,105  | 26,207  | 26,475  | 26,526  |        |        |        | 26,132    |
| SLMB                           | 17,601  | 17,586  | 17,621  | 17,681  | 17,736  | 17,849  | 18,016  | 18,144  | 18,093  |        |        |        | 17,814    |
| HIWA                           | 4       | 4       | 4       | 4       | 4       | 3       | 3       | 3       | 2       |        |        |        | 3         |
| COUNTY MATCH                   | 1,346   | 1,350   | 1,363   | 1,380   | 1,363   | 1,373   | 1,392   | 1,380   | 1,411   |        |        |        | 1,373     |
| TOTAL MAABD (DWSS HCBW ONLY)   | 106,342 | 106,208 | 106,607 | 106,885 | 107,148 | 107,352 | 107,525 | 107,911 | 107,970 |        |        |        | 107,105   |
|                                |         |         |         |         |         |         |         |         |         |        |        |        |           |
| TOTAL ADULT/ACA & MAABD (DWSS) | 637,926 | 637,671 | 637,426 | 636,914 | 632,308 | 632,556 | 632,998 | 631,555 | 633,884 |        |        |        | 634,804   |
| CHILD WELFARE                  | 11,965  | 11,970  | 12,007  | 12,027  | 12,099  | 12,095  | 12,211  | 12,213  | 12,242  |        |        |        | 12,092    |
| TOTAL MEDICAID (DWSS)*         | 649,891 | 649,641 | 649,433 | 648,941 | 644,407 | 644,651 | 645,209 | 643,768 | 646,126 |        |        |        | 646,896   |
|                                |         |         |         |         |         |         |         |         |         |        |        |        |           |
| TOTAL MEDICAID (DHCFP)**       | 649,791 | 649,574 | 649,328 | 648,820 | 644,326 | 644,540 | 645,096 | 643,681 | 645,819 | 0      | 0      | 0      | 646,775   |

#### NOTE:

<sup>\*</sup> DWSS TOTAL MEDICAID HCBW IS FROM AFR56A MONTHLY AID CODE REPORT FOR THE CURRENT MONTH.

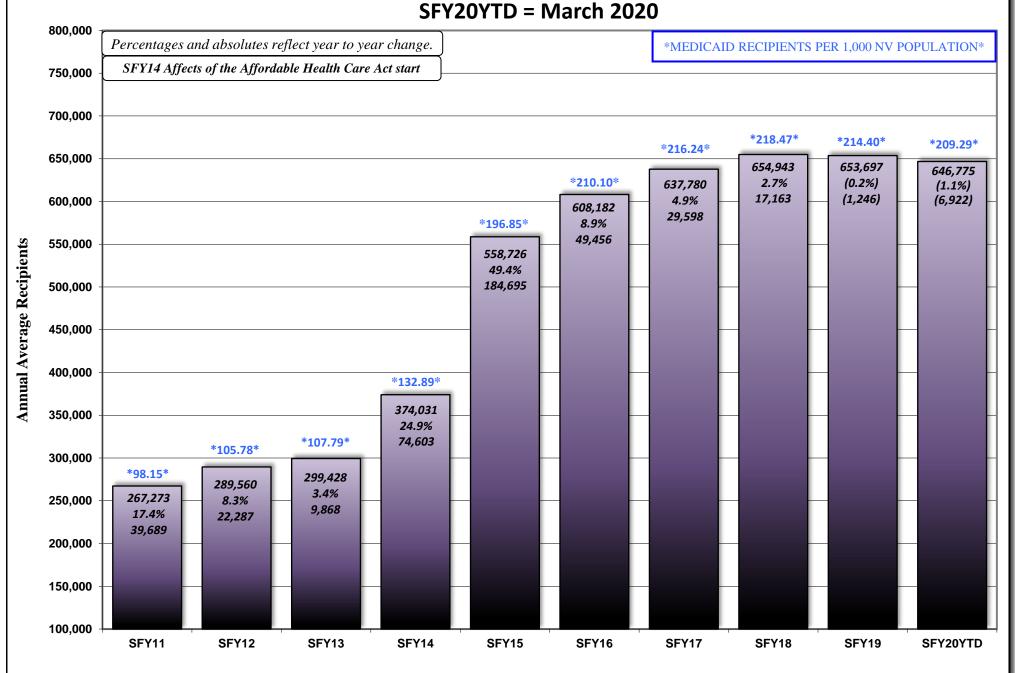
<sup>\*\*</sup> DHCFP TOTAL MEDICAID INCLUDES HCBW PROVIDED BY DHCFP AND MAY HAVE UP TO A 1 TO 2 MONTH LAG TIME.

FOR ACTUAL AND PROJECTED MEDICAID DATA SEE PAGE 23 SERIES IN DWSS PROJECTION PACKET

<sup>\*\* &</sup>quot;ADULT MEDICAID/ACA" PREVIOUSLY KNOWN AS "TANF MEDICAID".

<sup>\*\*\*</sup>Beginning July 2015 DWSS's Research and Statistics Unit will no longer include retros in reporting.

# NEVADA DIVISION OF WELFARE & SUPPORTIVE SERVICES Average Total Medicaid Recipients: SFY11 - SFY20YTD SFY20YTD = March 2020



#### **Caseload Demographics: Statewide for March 2020**

|                         |  | TANF          | TANF<br>CHILD | TOTAL<br>TANF | ADULT/ACA     |               |               |               |                |               | DIS-          |               |               |                | COUNTY         | TOTAL         | CW            | AID<br>CODE   | TOTAL         | TOTAL         |               |
|-------------------------|--|---------------|---------------|---------------|---------------|---------------|---------------|---------------|----------------|---------------|---------------|---------------|---------------|----------------|----------------|---------------|---------------|---------------|---------------|---------------|---------------|
|                         |  | CASH          | ONLY          | CASH          | MED           | PWC           | NCU           | MCB           | AGED           | BLIND         | ABLED         | QMB           | SLMB          | QI             | INST           | MAABD         | XIX           | 61            | & 61          | MED           | SNAP          |
| ADULT/CHILD             | DREN                                   |               |               |               |               |               |               |               |                |               |               |               |               |                |                |               |               |               |               |               |               |
|                         | ADULTS                                 | 38.2%         | 0.0%          | 24.9%         | 98.4%         | 7.4%          | 0.0%          | 100.0%        | 100.0%         | 90.9%         | 77.6%         | 100.0%        | 100.0%        | 100.0%         | 100.0%         | 90.8%         | 0.0%          | 0.0%          | 0.0%          | 58.2%         | 58.8%         |
| D 4 05 /5=1111          | CHILDREN                               | 61.8%         | 100.0%        | 75.1%         | 1.6%          | 92.6%         | 100.0%        | 0.0%          | 0.0%           | 9.1%          | 22.4%         | 0.0%          | 0.0%          | 0.0%           | 0.0%           | 9.2%          | 100.0%        | 100.0%        | 100.0%        | 41.8%         | 41.2%         |
| RACE/ETHNIC             | -                                      |               |               |               |               |               |               |               |                |               |               |               |               |                |                |               |               |               |               |               |               |
|                         | SIAN N-HISP (A)                        | 1.6%          | 0.8%<br>31.7% | 1.3%<br>37.3% | 4.4%<br>22.3% | 2.6%          | 3.5%          | 12.1%<br>8.9% | 16.6%          | 3.3%          | 2.7%<br>29.9% | 9.6%<br>14.2% | 5.5%          | 5.6%<br>13.4%  | 2.0%<br>9.2%   | 7.1%<br>20.4% | 1.6%<br>27.9% | 0.7%<br>17.7% | 1.6%<br>27.7% | 4.0%<br>21.4% | 3.2%<br>26.0% |
|                         | F-AM N-HISP ( B )<br>AT & W HISP ( C ) | 40.3%<br>0.4% | 0.2%          | 37.3%<br>0.3% | 0.3%          | 20.6%<br>0.3% | 9.8%<br>0.3%  | 0.8%          | 12.2%<br>0.2%  | 26.2%<br>0.0% | 0.2%          | 0.3%          | 15.2%<br>0.3% | 0.3%           | 9.2%<br>0.4%   | 20.4%<br>0.3% | 0.0%          | 0.7%          | 0.0%          | 0.3%          | 0.3%          |
| ,                       | AN & W HISP ( C )                      | 0.4%          | 0.2%          | 0.3%          | 0.3%          | 0.3%          | 0.3%          | 0.8%          | 0.2%           | 0.0%          | 0.2%          | 0.3%          | 0.3%          | 0.3%           | 0.4%           | 0.3%          | 0.0%          | 0.7%          | 0.0%          | 0.3%          | 0.3%          |
|                         | AM & W HISP ( E )                      | 1.3%          | 0.2%          | 1.0%          | 0.5%          | 0.5%          | 0.5%          | 0.0%          | 0.2%           | 0.5%          | 0.1%          | 0.2%          | 0.3%          | 0.3%           | 0.1%           | 0.2%          | 0.0%          | 1.0%          | 0.0%          | 0.5%          | 0.3%          |
| NAT AM/AL NAT &         | ` '                                    | 0.1%          | 0.2%          | 0.1%          | 0.1%          | 0.1%          | 0.1%          | 0.0%          | 0.0%           | 0.0%          | 0.1%          | 0.0%          | 0.1%          | 0.0%           | 0.1%           | 0.0%          | 0.0%          | 0.0%          | 0.0%          | 0.1%          | 0.1%          |
|                         | L NAT N-HISP ( I )                     | 0.8%          | 1.7%          | 1.1%          | 1.2%          | 0.9%          | 1.0%          | 1.6%          | 1.0%           | 1.3%          | 1.1%          | 1.0%          | 1.0%          | 1.0%           | 0.2%           | 1.0%          | 0.0%          | 14.7%         | 0.3%          | 1.0%          | 1.0%          |
| NAT AM/AL NAT           | ٠, ,                                   | 0.2%          | 0.3%          | 0.2%          | 0.2%          | 0.2%          | 0.2%          | 0.0%          | 0.1%           | 0.5%          | 0.3%          | 0.2%          | 0.2%          | 0.2%           | 0.1%           | 0.2%          | 0.0%          | 1.7%          | 0.0%          | 0.2%          | 0.2%          |
|                         | I & W N-HISP (L)                       | 0.3%          | 0.1%          | 0.2%          | 0.3%          | 0.4%          | 0.4%          | 0.0%          | 0.4%           | 0.0%          | 0.3%          | 0.4%          | 0.4%          | 0.3%           | 0.1%           | 0.4%          | 0.0%          | 0.3%          | 0.0%          | 0.3%          | 0.3%          |
| AF-AM 8                 | & W N-HISP ( M )                       | 1.4%          | 1.0%          | 1.2%          | 0.6%          | 1.1%          | 0.8%          | 0.0%          | 0.1%           | 1.0%          | 0.7%          | 0.3%          | 0.2%          | 0.3%           | 0.1%           | 0.4%          | 0.0%          | 2.3%          | 0.1%          | 0.7%          | 0.9%          |
| NAT AM/AL NAT & AF      | F-AM N-HISP ( N )                      | 0.1%          | 0.1%          | 0.1%          | 0.2%          | 0.2%          | 0.2%          | 0.8%          | 0.4%           | 0.5%          | 0.3%          | 0.4%          | 0.3%          | 0.2%           | 1.5%           | 0.3%          | 0.0%          | 0.0%          | 0.0%          | 0.2%          | 0.2%          |
|                         | ASIAN HISP (P)                         | 0.3%          | 0.1%          | 0.2%          | 0.2%          | 0.2%          | 0.3%          | 0.0%          | 0.4%           | 0.3%          | 0.2%          | 0.3%          | 0.3%          | 0.2%           | 0.1%           | 0.3%          | 0.0%          | 0.0%          | 0.0%          | 0.2%          | 0.2%          |
|                         | AF-AM HISP (Q)                         | 0.8%          | 0.3%          | 0.6%          | 0.3%          | 0.6%          | 0.5%          | 0.0%          | 0.2%           | 0.0%          | 0.3%          | 0.1%          | 0.1%          | 0.0%           | 0.1%           | 0.2%          | 0.0%          | 0.3%          | 0.0%          | 0.4%          | 0.5%          |
| ·                       | AL NAT HISP (R)                        | 0.1%          | 0.1%          | 0.1%          | 0.1%          | 0.1%          | 0.1%          | 0.0%          | 0.0%           | 0.0%          | 0.1%          | 0.1%          | 0.0%          | 0.0%           | 0.0%           | 0.0%          | 0.0%          | 0.0%          | 0.0%          | 0.1%          | 0.1%          |
|                         | WHITE HISP (T)                         | 17.7%         | 39.1%         | 25.1%         | 20.8%         | 38.5%         | 52.1%         | 22.6%         | 23.8%          | 17.4%         | 16.2%         | 22.6%         | 15.9%         | 14.2%          | 5.0%           | 18.7%         | 26.9%         | 22.0%         | 26.8%         | 27.7%         | 25.0%         |
|                         | HAW N-HISP (U)                         | 0.0%          | 0.0%          | 0.0%          | 0.0%          | 0.0%          | 0.0%          | 0.0%          | 0.0%           | 0.0%          | 0.0%          | 0.0%          | 0.0%          | 0.0%           | 0.0%           | 0.0%          | 0.0%          | 0.0%          | 0.0%          | 0.0%          | 0.0%          |
| ,                       | AT HAW HISP (V)                        | 0.3%          | 0.1%          | 0.2%          | 0.2%          | 0.2%          | 0.2%          | 0.0%          | 0.1%           | 0.3%          | 0.1%          | 0.1%          | 0.1%          | 0.2%           | 0.0%           | 0.1%          | 0.0%          | 0.0%          | 0.0%          | 0.2%<br>34.6% | 0.2%          |
| 2 OR MORE RACE          | HITE N-HISP (W)                        | 24.1%<br>3.2% | 18.7%<br>2.6% | 22.2%<br>3.0% | 40.6%<br>2.8% | 23.4%<br>4.3% | 20.5%<br>4.6% | 47.6%<br>2.4% | 39.7%<br>1.5%  | 44.3%<br>1.3% | 42.9%<br>1.5% | 44.8%<br>2.2% | 55.7%<br>1.5% | 59.2%<br>1.5%  | 78.6%<br>0.8%  | 45.7%<br>1.7% | 42.7%<br>0.1% | 30.0%<br>6.3% | 42.5%<br>0.2% | 34.6%         | 33.4%<br>2.8% |
| 2 OR MORE RACE CO       | , ,                                    | 4.7%          | 1.7%          | 3.7%          | 2.8%          | 3.6%          | 3.1%          | 2.4%          | 1.5%           | 2.5%          | 1.8%          | 1.7%          | 1.6%          | 1.7%           | 1.1%           | 1.7%          | 0.1%          | 1.7%          | 0.2%          | 2.9%          | 2.8%          |
| 2 OK WORE RACE CO       | UNK (?)                                | 2.0%          | 0.6%          | 1.5%          | 1.7%          | 1.7%          | 1.5%          | 0.8%          | 1.0%           | 0.8%          | 0.8%          | 1.7%          | 1.0%          | 1.7%           | 0.4%           | 1.0%          | 0.2%          | 0.7%          | 0.5%          | 1.6%          | 1.7%          |
|                         | TOTAL HISPANIC                         | 24.5%         | 43.3%         | 31.0%         | 25.6%         | 45.4%         | 59.0%         | 25.8%         | 26.7%          | 19.6%         | 19.1%         | 26.1%         | 18.7%         | 16.9%          | 6.7%           | 21.7%         | 27.0%         | 30.3%         | 27.1%         | 33.0%         | 30.2%         |
|                         | L NON-HISPANIC                         | 75.5%         | 56.7%         | 69.0%         | 74.4%         | 54.6%         | 41.0%         | 74.2%         | 73.3%          | 80.4%         | 80.9%         | 73.9%         | 81.3%         | 83.1%          | 93.3%          | 78.3%         | 73.0%         | 69.7%         | 72.9%         | 67.0%         | 69.8%         |
|                         | TOTAL ASIAN                            | 2.5%          | 1.2%          | 2.1%          | 5.2%          | 3.5%          | 4.6%          | 12.1%         | 17.7%          | 3.5%          | 3.3%          | 10.5%         | 6.5%          | 6.4%           | 2.2%           | 7.9%          | 1.6%          | 1.0%          | 1.6%          | 4.9%          | 4.1%          |
|                         | RICAN-AMERICAN                         | 43.8%         | 33.4%         | 40.2%         | 23.8%         | 23.1%         | 11.6%         | 8.9%          | 12.7%          | 27.7%         | 31.3%         | 14.8%         | 15.7%         | 13.9%          | 9.6%           | 21.2%         | 28.0%         | 21.3%         | 27.8%         | 23.2%         | 28.1%         |
| TOTAL NATIVE AMERICA    |  | 1.7%          | 2.6%          | 2.0%          | 2.1%          | 1.8%          | 1.9%          | 3.2%          | 1.8%           | 2.3%          | 2.1%          | 2.0%          | 1.9%          | 1.8%           | 2.3%           | 2.0%          | 0.1%          | 17.0%         | 0.4%          | 1.9%          | 1.9%          |
|                         | TOTAL WHITE                            | 41.7%         | 57.7%         | 47.3%         | 61.4%         | 61.9%         | 72.6%         | 70.2%         | 63.5%          | 61.7%         | 59.2%         | 67.4%         | 71.6%         | 73.4%          | 83.6%          | 64.4%         | 69.6%         | 52.0%         | 69.3%         | 62.3%         | 58.4%         |
| TOTAL PACIFIC ISLANDER, |  | 0.3%          | 0.1%          | 0.2%          | 0.2%          | 0.2%          | 0.2%          | 0.0%          | 0.1%           | 0.3%          | 0.1%          | 0.1%          | 0.1%          | 0.2%           | 0.0%           | 0.1%          | 0.0%          | 0.0%          | 0.0%          | 0.2%          | 0.2%          |
| TOTAL 2 OR MORE RACE    |  | 7.9%          | 4.3%<br>0.6%  | 6.7%          | 5.6%<br>1.7%  | 7.9%          | 7.7%          | 4.8%          | 3.2%           | 3.8%<br>0.8%  | 3.3%<br>0.8%  | 3.9%<br>1.3%  | 3.1%<br>1.2%  | 3.2%<br>1.2%   | 2.0%<br>0.4%   | 3.4%          | 0.3%<br>0.5%  | 8.0%<br>0.7%  | 0.4%<br>0.5%  | 6.0%          | 5.6%<br>1.7%  |
| GENDER                  | UNKNOWN                                | 2.0%          | 0.6%          | 1.5%          | 1.7%          | 1.7%          | 1.5%          | 0.8%          | 1.0%           | 0.8%          | 0.8%          | 1.3%          | 1.2%          | 1.2%           | 0.4%           | 1.0%          | 0.5%          | 0.7%          | 0.5%          | 1.6%          | 1.7%          |
| GENDER                  | FEMALE                                 | 61.4%         | 49.4%         | 57.2%         | 58.1%         | 51.4%         | 49.1%         | 100.0%        | 66.1%          | 51.1%         | 47.7%         | 60.2%         | 57.3%         | 57.2%          | 55.4%          | 55.4%         | 48.6%         | 52.7%         | 48.6%         | 54.7%         | 54.7%         |
|                         | MALE                                   | 38.6%         | 50.6%         | 42.8%         | 41.9%         | 48.6%         | 50.9%         | 0.0%          | 33.9%          | 48.9%         | 52.3%         | 39.8%         | 42.7%         | 42.8%          | 44.6%          | 44.6%         | 51.4%         | 47.3%         | 51.4%         | 45.3%         | 45.3%         |
|                         | UNKNOWN                                | 0.0%          | 0.0%          | 0.0%          | 0.0%          | 0.0%          | 0.0%          | 0.0%          | 0.0%           | 0.0%          | 0.0%          | 0.0%          | 0.0%          | 0.0%           | 0.0%           | 0.0%          | 0.0%          | 0.0%          | 0.0%          | 0.0%          | 0.0%          |
| AGES                    |  |               |               |               |               |               |               |               |                |               |               |               |               |                |                |               |               |               |               |               |               |
|                         | 0 - 5                                  | 33.2%         | 23.7%         | 29.9%         | 0.7%          | 36.4%         | 17.2%         | 0.0%          | 0.0%           | 1.5%          | 4.5%          | 0.0%          | 0.0%          | 0.0%           | 0.0%           | 1.8%          | 25.4%         | 4.0%          | 25.0%         | 15.8%         | 14.9%         |
|                         | 6 - 12                                 | 20.9%         | 42.4%         | 28.4%         | 0.6%          | 35.0%         | 47.7%         | 0.0%          | 0.0%           | 3.5%          | 10.3%         | 0.0%          | 0.0%          | 0.0%           | 0.0%           | 4.2%          | 39.5%         | 9.0%          | 38.9%         | 15.9%         | 16.8%         |
|                         | 13 - 18                                | 8.3%          | 33.8%         | 17.2%         | 0.4%          | 24.6%         | 35.2%         | 0.0%          | 0.0%           | 5.0%          | 9.1%          | 0.0%          | 0.0%          | 0.0%           | 0.0%           | 3.7%          | 32.0%         | 87.0%         | 33.1%         | 11.5%         | 10.8%         |
|                         | 19 - 20                                | 1.3%          | 0.0%          | 0.8%          | 5.0%          | 0.6%          | 0.0%          | 0.0%          | 0.0%           | 2.0%          | 2.5%          | 0.0%          | 0.0%          | 0.0%           | 0.0%           | 1.0%          | 1.8%          | 0.0%          | 1.8%          | 2.5%          | 1.9%          |
|                         | 21 - 29                                | 15.3%         | 0.0%          | 10.0%         | 24.9%         | 2.2%          | 0.0%          | 0.0%          | 0.0%           | 13.4%         | 11.5%         | 1.1%          | 0.6%          | 0.5%           | 0.1%           | 5.1%          | 1.1%          | 0.0%          | 1.1%          | 11.9%         | 11.5%         |
|                         | 30 - 39                                | 14.8%         | 0.0%          | 9.7%          | 27.3%         | 1.1%          | 0.0%          | 4.8%          | 0.0%           | 18.9%         | 12.1%         | 4.4%          | 3.5%          | 2.1%           | 0.7%           | 6.6%          | 0.0%          | 0.0%          | 0.0%          | 12.7%         | 13.4%         |
|                         | 40 - 49                                | 4.7%          | 0.0%          | 3.1%          | 18.4%         | 0.1%          | 0.0%          | 16.1%         | 0.0%           | 15.1%         | 11.4%         | 6.8%          | 7.0%          | 5.8%           | 1.9%           | 7.5%          | 0.0%          | 0.0%          | 0.0%          | 8.8%          | 9.0%          |
|                         | 50 - 59                                | 1.3%          | 0.0%          | 0.9%          | 16.0%         | 0.0%          | 0.0%          | 41.9%         | 0.0%           | 17.6%         | 22.2%         | 13.1%         | 16.1%         | 15.4%          | 7.9%           | 15.1%         | 0.0%          | 0.0%          | 0.0%          | 9.1%          | 9.2%          |
|                         | 60 - 64                                | 0.1%          | 0.0%          | 0.1%          | 6.6%          | 0.0%          | 0.0%          | 37.1%         | 0.0%           | 10.3%         | 12.8%         | 8.8%          | 11.4%         | 11.5%          | 7.3%           | 9.5%          | 0.0%          | 0.0%          | 0.0%<br>0.0%  | 4.3%<br>2.7%  | 4.3%          |
| 1                       | 65 - 69                                | 0.0%          | 0.0%          | 0.0%          | 0.0%          | 0.0%          | 0.0%          | 0.0%          | 26.1%          | 7.1%          | 1.6%          | 28.4%         | 24.4%         | 23.7%          | 11.7%          | 16.0%         | 0.0%<br>0.0%  | 0.0%          |               | 2.7%<br>3.2%  | 3.2%<br>3.5%  |
|                         |  |               |               |               |               |               |               |               |                |               |               |               |               |                |                |               |               |               |               |               |               |
|                         | 70 - 79<br>80 - 89                     | 0.0%<br>0.0%  | 43.3%<br>23.9% | 2.8%<br>2.5%  | 1.6%<br>0.4%  | 27.8%<br>8.5% | 26.6%<br>9.0% | 28.3%<br>11.1% | 27.5%<br>28.8% | 19.3%<br>8.1% | 0.0%          | 0.0%<br>0.0%  | 0.0%<br>0.0%  | 1.4%          | 1.3%          |

Source: DWSS Monthly Report AME44A (County), a snapshot in time as of run date 01/04/20. It is an estimate only and must be qualified as such if used either verbally or in written form.

k:\budget\R&S\demographics\202003 Demog-sum22

NOTE: (1) Ethnicity is determined by self-declaration or FSS observation if not declared.

NOTE: (2) Cash Grant Cases/Recipients are not Medicaid eligible. Cash Aid Codes now have a dual aid code for Adult/ACA Med. Total TANF Cash is not included in Total Medicaid.

NOTE: (3) "NCU" (NV Check Up) is not Title XIX Medicaid and is not included in "Total Med".

NOTE: (4) The TANF Med Program renamed to "Adult/ACA Med" starting in SFY2014. No change to calculation with exception of addition of new ACA aid codes.

NOTE: Pregnant Women & Children (PWC) was previously known as CHAP; name change effective January 2015.

May not sum due to rounding. TANF Cash Child Only Programs won't show adult Head of Household as they are not an eligible recipient - only shows actual child recipients.

#### Caseload Demographics: Statewide for March 2020

|                                       |                | TANF           | TOTAL           |                   |                    |                  |          |                 |           |                 |                 |                |                |             |                  |                 | AID       | TOTAL           |                    |                    |
|---------------------------------------|----------------|----------------|-----------------|-------------------|--------------------|------------------|----------|-----------------|-----------|-----------------|-----------------|----------------|----------------|-------------|------------------|-----------------|-----------|-----------------|--------------------|--------------------|
|                                       | TANF           | CHILD          | TANF            | ADULT/ACA         |                    |                  |          |                 |           | DIS-            |                 |                |                | COUNTY      | TOTAL            | CW              | CODE      | CWXIX           | TOTAL              |                    |
|                                       | CASH           | ONLY           | CASH            | MED               | PWC                | NCU              | MCB      | AGED            | BLIND     | ABLED           | QMB             | SLMB           | QI             | INST        | MAABD            | XIX             | 61        | & 61            | MED                | SNAP               |
| ADULT/CHILDREN TOT RECIPS             | 12,552         | 6,701          | 19,253          | 260,578           | 256,566            | 27,095           | 124      | 17,025          | 397       | 43,498          | 25,962          | 11,300         | 6,425          | 1,412       | 106,019          | 14,529          | 300       | 14,829          | 638,116            | 425,357            |
| ADULTS                                | 4,801          |                | 4,801           | 256,279           | 18,920             |                  | 124      | 17,025          | 361       | 33,768          | 25,962          | 11,300         | 6,425          | 1,412       | 96,253           |                 |           | 0               | 371,576            | 249,905            |
| CHILDREN                              | 7,751          | 6,701          | 14,452          | 4,299             | 237,646            | 27,095           |          |                 | 36        | 9,730           |                 |                |                |             | 9,766            | 14,529          | 300       | 14,829          | 266,540            | 175,452            |
| RACE/ETHNICITY                        | 12,552         | 6,701          | 19,253          | 260,578           | 256,566            | 27,095           | 124      | 17,025          | 397       | 43,498          | 25,962          | 11,300         | 6,425          | 1,412       | 106,019          | 14,529          | 300       | 14,829          | 638,116            | 425,357            |
| ASIAN N-HISP ( A )                    | 203            | 54             | 257             | 11,349            | 6,644              | 961              | 15       | 2,832           | 13        | 1,176           | 2,483           | 623            | 358            | 28          | 7,513            | 231             | 2         | 233             | 25,754             | 13,747             |
| AF-AM N-HISP ( B )                    | 5,062          | 2,124          | 7,186           | 58,234            | 52,731             | 2,644            | 11       | 2,069           | 104       | 13,022          | 3,682           | 1,720          | 859            | 130         | 21,586           | 4,051           | 53        | 4,104           | 136,666            | 110,586            |
| NAT AM/AL NAT & W HISP ( C )          | 54             | 11             | 65              | 840               | 699                | 80               | 1        | 37              | 0         | 105             | 78              | 29             | 21             | 5           | 275              | 0               | 2         | 2               | 1,817              | 1,281              |
| ASIAN & W HISP ( D )                  | 41             | 13             | 54              | 745               | 763                | 82               | 0        | 42              | 0         | 55              | 51              | 29             | 17             | 1           | 195              | 0               | 0         | 0               | 1,703              | 1,100              |
| AF-AM & W HISP ( E )                  | 168            | 31             | 199             | 1,386             | 2,188              | 150              | 0        | 47              | 2         | 171             | 64              | 15             | 12             | 1           | 312              | 1               | 3         | 4               | 3,890              | 3,151              |
| NAT AM/AL NAT & AF-AM HISP ( F )      | 15             | 11             | 26              | 165               | 203                | 23               | 0        | 7               | 0         | 23              | 9               | 9              | 2              | 1           | 51               | 0               |           | 0               | 419                | 286                |
| NAT AM/AL NAT N-HISP ( I )            | 98             | 111            | 209             | 3,185             | 2,311              | 283              | 2        | 162             | 5         | 488             | 265             | 116            | 65             | 3           | 1,104            | 4               | 44        | 48              | 6,650              | 4,147              |
| NAT AM/AL NAT & W N-HISP ( J )        | 20             | 22             | 42              | 578               | 495                | 57               | 0        | 21              | 2         | 122             | 49              | 20             | 13             | 2           | 229              | 2               | 5         | 7               | 1,309              | 882                |
| ASIAN & W N-HISP ( L )                | 39             | 6              | 45              | 867               | 918                | 116              | 0        | 74              | 0         | 129             | 114             | 45             | 19             | 1           | 382              | 1               | 1         | 2               | 2,169              | 1,411              |
| AF-AM & W N-HISP ( M )                | 174            | 66             | 240             | 1,479             | 2,777              | 217              | 0        | 22              | 4         | 290             | 72              | 28             | 19             | 2           | 437              | 6               |           | 13              | 4,706              | 3,812              |
| NAT AM/AL NAT & AF-AM N-HISP ( N )    | 16             | 7              | 23              | 583               | 538                | 47               | 1        | 67              | 2         | 133             | 92              | 35             | 15             | 21          | 365              | 3               | 0         | 3               | 1,490              | 1,029              |
| ASIAN HISP ( P )                      | 33             | 6              | 39              | 629               | 592                | 76               | 0        | 68              | 1         | 70              | 83              | 34             | 15             | 1           | 272              | 2               |           | 2               | 1,495              | 974                |
| AF-AM HISP ( Q )                      | 96             | 19             | 115             | 862               | 1,444              | 128              | 0        | 28              | 0         | 119             | 31              | 6              | 3              | 2           | 189              | 3               | 1         | 4               | 2,499              | 2,008              |
| NAT AM/AL NAT HISP ( R )              | 9              | 10             | 19              | 249               | 265                | 28               | 0        | 4               | 0         | 25              | 15              | 4              | 0              | 0           | 48               | 0               |           |                 | 562                | 374                |
| WHITE HISP ( T )                      | 2,219          | 2,618          | 4,837           | 54,179            | 98,768             | 14,124           | 28       | 4,046           | 69        | 7,057           | 5,856           | 1,801          | 913            | 71          | 19,813           | 3,909           | 66        |                 | 176,763            | 106,390            |
| PAC IS/NAT HAW N-HISP ( U )           | 0              | 0              | 0               | 0                 | 0                  | 0                | 0        | 0               | 0         | 0               | 0               | 0              | 0              | 0           | 0                | 0               | 0         |                 | 0                  | 0                  |
| PAC IS/NAT HAW HISP ( V )             | 39             | 9              | 48              | 451               | 630                | 56               | 0        | 18              | 1         | 45              | 29              | 13             | 10             | 0           | 116              | 0               |           |                 | 1,197              | 887                |
| WHITE N-HISP ( W )                    | 3,019          | 1,251          | 4,270           | 105,864           | 60,041             | 5,546            | 59       | 6,762           | 176       | 18,680          | 11,640          | 6,291          | 3,804          | 1,110       | 48,463           | 6,210           | 90        |                 | 220,727            | 142,094            |
| 2 OR MORE RACE COMB HISP ( Y )        | 399            | 176            | 575             | 7,200             | 10,968             | 1,236            | 3        | 254             | 5         | 657             | 559             | 170            | 96             | 12          | 1,753            | 15              | 19        |                 | 19,958             | 11,926             |
| 2 OR MORE RACE COMB N-HISP ( Z )      | 595            | 115            | 710             | 7,380             | 9,212              | 845              | 3        | 291             | 10        | 767             | 452             | 181            | 109            | 16          | 1,826            | 22              |           |                 | 18,448             | 11,983             |
| UNK (?)                               | 253            | 41             | 294             | 4,353             | 4,379              | 396              | 1        | 174             | 3         | 364             | 338             | 131            | 75             | 5           | 1,090            | 69              |           | 71              | 9,894              | 7,289              |
| TOTAL HISPANIC<br>TOTAL NON-HISPANIC  | 3,073<br>9,479 | 2,904<br>3,797 | 5,977<br>13,276 | 66,706<br>193,872 | 116,520<br>140.046 | 15,983<br>11.112 | 32<br>92 | 4,551<br>12,474 | 78<br>319 | 8,327<br>35,171 | 6,775<br>19.187 | 2,110<br>9.190 | 1,089<br>5.336 | 94<br>1.318 | 23,024<br>82,995 | 3,930<br>10,599 | 91<br>209 | 4,021<br>10.808 | 210,303<br>427,813 | 128,377<br>296.980 |
|                                       |                | -, -           | ,               |                   | -,                 | ,                | 15       |                 |           |                 | -,-             | 731            | -,             | ,           | - ,              |                 |           | ,               |                    | ,                  |
| TOTAL ASIAN<br>TOTAL AFRICAN-AMERICAN | 316<br>5,500   | 79<br>2.240    | 395<br>7,740    | 13,590<br>61,961  | 8,917<br>59.140    | 1,235<br>3,139   | 15       | 3,016<br>2,166  | 14<br>110 | 1,430<br>13,602 | 2,731<br>3.849  | 1,769          | 409<br>893     | 31<br>135   | 8,362<br>22,524  | 234<br>4,061    | 3<br>64   | 237<br>4,125    | 31,121<br>147,761  | 17,232<br>119,557  |
| TOTAL NATIVE AMERICAN/ALASKAN NAT     | 212            | 172            | 384             | 5,600             | 4,511              | 518              | 4        | 2,100           | 9         | 896             | 508             | 213            | 116            | 32          | 2,072            | 4,001           | 51        | 4,123           | 12,247             | 7,999              |
| TOTAL NATIVE AWERICAN/ALASKAN NATI    | 5,238          | 3,869          | 9,107           | 160.043           | 158.809            | 19,670           | 87       | 10,808          | 245       | 25,737          | 17.496          | 8,092          | 4,717          | 1,181       | 68,276           | 10,119          |           |                 | 397.490            | 248,484            |
| TOTAL PACIFIC ISLANDER/NAT HAWAIIAN   | 3,238          | 3,009          | 48              | 451               | 630                | 56               | 0        | 10,808          | 1         | 45              | 29              | 13             | 10             | 0           | 116              | 10,119          |           |                 | 1,197              | 887                |
| TOTAL 2 OR MORE RACE COMBINATIONS     | 994            | 291            | 1,285           | 14,580            | 20.180             | 2,081            | 6        | 545             | 15        | 1,424           | 1.011           | 351            | 205            | 28          | 3,579            | 37              |           | 61              | 38,406             | 23,909             |
| UNKNOWN                               | 253            | 41             | 294             | 4,353             | 4,379              | 396              | 1        | 174             | 3         | 364             | 338             | 131            | 75             | 5           | 1,090            | 69              | 24        | 71              | 9.894              | 7,289              |
| GENDER                                | 12,552         | 6,701          | 19,253          | 260,578           | 256,566            | 27,095           | 124      | 17,025          | 397       | 43,498          | 25,962          | 11,300         | 6,425          | 1,412       | 106,019          | 14,529          | 300       | 14,829          | 638,116            | 425.357            |
| FEMALE                                | 7,711          | 3,307          | 11,018          | 151,289           | 131,843            | 13,298           | 124      | 11,253          | 203       | 20,734          | 15,638          | 6,479          | 3,677          | 782         | 58,766           | 7,054           | 158       | 7,212           | 349,234            | 232,873            |
| MALE                                  | 4,841          | 3,394          | 8,235           | 109,289           | 124,721            | 13,797           |          | 5,772           | 194       | 22,764          | 10.324          | 4.821          | 2,748          | 630         | 47,253           | 7,475           |           | 7,617           | 288,880            | 192,484            |
| UNKNOWN                               | 0              | 0              | 0               | 0                 | 2                  | 0                |          | 0               | 0         | 0               | 0               | 0              | 0              | 0           | 0                | 0               | 0         | 0               | 2                  | 0                  |
| AGES                                  | 12,552         | 6,701          | 19,253          | 260,578           | 256,566            | 27,095           | 124      | 17,025          | 397       | 43,498          | 25,962          | 11,300         | 6,425          | 1,412       | 106,019          | 14,529          | 300       | 14,829          | 638,116            | 425,357            |
| 0-5                                   | 4,169          | 1,589          | 5,758           | 1,899             | 93,386             | 4,651            |          |                 | 6         | 1,954           |                 |                |                |             | 1,960            | 3,697           | 12        | 3,709           | 100,954            | 63,353             |
| 6-12                                  | 2,624          | 2,844          | 5,468           | 1,579             | 89,790             | 12,913           |          |                 | 14        | 4,469           |                 |                |                |             | 4,483            | 5,743           | 27        | 5,770           | 101,622            | 71,542             |
| 13-18                                 | 1,047          | 2,268          | 3,315           | 989               | 63,219             | 9,531            | 0        |                 | 20        | 3,953           |                 |                |                |             | 3,973            | 4,654           | 261       | 4,915           | 73,096             | 46,064             |
| 19&20                                 | 159            |                | 159             | 13,088            | 1,487              |                  | 0        |                 | 8         | 1,072           | 5               | 2              | 0              | 0           | 1,087            | 265             |           | 265             | 15,927             | 8,146              |
| 21-29                                 | 1,925          |                | 1,925           | 64,894            | 5,633              |                  | 0        |                 | 53        | 4,997           | 288             | 64             | 32             | 2           | 5,436            | 164             |           | 164             | 76,127             | 48,854             |
| 30-39                                 | 1,859          |                | 1,859           | 71,267            | 2,822              |                  | 6        |                 | 75        | 5,246           | 1,133           | 390            | 134            | 10          | 6,988            | 6               |           | 6               | 81,089             | 56,919             |
| 40-49                                 | 593            |                | 593             | 47,988            | 229                |                  | 20       |                 | 60        | 4,957           | 1,763           | 794            | 370            | 27          | 7,971            | 0               |           | 0               | 56,208             | 38,268             |
| 50-59                                 | 164            |                | 164             | 41,794            |                    |                  | 52       |                 | 70        | 9,665           | 3,390           | 1,817          | 990            | 111         | 16,043           | 0               |           | 0               | 57,889             | 38,980             |
| 60-64                                 | 12             |                | 12              | 17,080            |                    |                  | 46       |                 | 41        | 5,574           | 2,275           | 1,293          | 742            | 103         | 10,028           | 0               |           | 0               | 27,154             | 18,482             |
| 65-69                                 |                |                | 0               | ,                 |                    |                  | 0        | 4,436           | 28        | 704             | 7,369           | 2,759          | 1,520          | 165         | 16,981           | 0               |           | 0               | 16,981             | 13,399             |
| 70-79                                 |                |                | Ō               |                   |                    |                  |          | 7,375           | 11        | 694             | 7,205           | 3,002          | 1,819          | 389         | 20,495           | 0               |           | Ö               | 20,495             | 15,030             |
| 80-89                                 |                |                | 0               |                   |                    |                  |          | 4,075           | 10        | 182             | 2,213           | 1,017          | 714            | 407         | 8,618            | 0               |           | 0               | 8,618              | 5,420              |
| 90+                                   |                |                | 0               |                   |                    |                  |          | 1,139           | 1         | 31              | 321             | 162            | 104            | 198         | 1,956            | 0               |           | 0               | 1,956              | 900                |
|                                       | 12.552         | 6,701          | 19,253          | 260,578           | 256,566            | 27,095           | 124      | 17,025          | 397       | 43,498          | 25,962          | 11,300         | 6,425          | 1,412       | 106,019          | 14,529          | 300       | 14,829          | 638,116            | 425,357            |

Source: DWSS Monthly Report AME44A (County), a snapshot in time as of run date 01/04/20. It is an estimate only and must be qualified as such if used either verbally or in written form.

k:\budget\R&S\demographics\202003 Demog-sum22

NOTE: (1) Ethnicity is determined by self-declaration or FSS observation if not declared.

NOTE: (2) Cash Grant Cases/Recipients are not Medicaid eligible. Cash Aid Codes now have a dual aid code for Adult/ACA Med. Total TANF Cash is not included in Total Medicaid.

NOTE: (3) "NCU" (NV Check Up) is not Title XIX Medicaid and is not included in "Total Med".

NOTE: (4) The TANF Med Program renamed to "Adult/ACA Med" starting in SFY2014. No change to calculation with exception of addition of new ACA aid codes.

NOTE: Pregnant Women & Children (PWC) was previously known as CHAP; name change effective January 2015.

May not sum due to rounding. TANF Cash Child Only Programs won't show adult Head of Household as they are not an eligible recipient - only shows actual child recipients.

#### SFY20 CUMULATIVE TIME ON ROLLS FOR TANF CASH, PWC (CHAP), ADULT/ACA MED (PREVIOUSLY TANF MED) & MAABD

|            |        | CHILD ONLY |       |        | NEON<br>TN, TN1, TN2 |       |        | TL   |       | TP*    |      |       |  |
|------------|--------|------------|-------|--------|----------------------|-------|--------|------|-------|--------|------|-------|--|
| MONTH      | FEMALE | MALE       | TOTAL | FEMALE | MALE                 | TOTAL | FEMALE | MALE | TOTAL | FEMALE | MALE | TOTAL |  |
| JUL 19     | 46.45  | 47.70      | 47.08 | 12.01  | 11.06                | 11.54 |        |      |       |        |      |       |  |
| AUG        | 46.15  | 47.99      | 47.07 | 11.94  | 10.81                | 11.38 |        |      |       |        |      |       |  |
| SEP        | 46.11  | 47.79      | 46.95 | 11.88  | 10.74                | 11.31 |        |      |       |        |      |       |  |
| ост        | 46.50  | 47.55      | 47.03 | 11.83  | 10.63                | 11.23 |        |      |       |        |      |       |  |
| NOV        | 47.56  | 48.73      | 48.15 | 12.21  | 10.92                | 11.57 |        |      |       |        |      |       |  |
| DEC        | 47.82  | 48.73      | 48.28 | 12.34  | 11.11                | 11.73 |        |      |       |        |      |       |  |
| JAN 20     | 47.60  | 48.63      | 48.12 | 12.33  | 11.18                | 11.76 |        |      |       |        |      |       |  |
| FEB        | 48.15  | 49.25      | 48.70 | 12.30  | 11.22                | 11.76 |        |      |       |        |      |       |  |
| MAR        | 48.59  | 50.02      | 49.31 | 11.98  | 10.92                | 11.45 |        |      |       |        |      |       |  |
| APR        |        |            |       |        |                      |       |        |      |       |        |      |       |  |
| MAY        |        |            |       |        |                      |       |        |      |       |        |      |       |  |
| JUN        |        |            |       |        |                      |       |        |      |       |        |      |       |  |
| SFYTD20AVG | 47.21  | 48.49      | 47.85 | 12.09  | 10.95                | 11.52 |        |      |       |        |      |       |  |

|            | N      | NV CHECK UI | P     |        | PWC (CHAP) |       | AE     | OULT/ACA MI | ED    | TOTAL TANF CASH<br>ADULT/ACA MED/PWC(CHAP)** |       |       |  |
|------------|--------|-------------|-------|--------|------------|-------|--------|-------------|-------|--|-------|-------|--|
| MONTH      | FEMALE | MALE        | TOTAL | FEMALE | MALE       | TOTAL | FEMALE | MALE        | TOTAL | FEMALE                                       | MALE  | TOTAL |  |
| JUL 19     | 19.63  | 19.58       | 19.61 | 40.32  | 43.47      | 41.90 | 28.37  | 26.49       | 27.43 | 31.79  | 32.18 | 31.98 |  |
| AUG        | 19.56  | 19.73       | 19.65 | 40.49  | 43.69      | 42.09 | 28.64  | 26.74       | 27.69 | 31.81  | 32.31 | 32.06 |  |
| SEP        | 19.67  | 19.79       | 19.73 | 40.73  | 43.97      | 42.35 | 28.87  | 26.98       | 27.93 | 31.90  | 32.37 | 32.13 |  |
| OCT        | 19.55  | 19.70       | 19.63 | 41.03  | 44.30      | 42.67 | 29.18  | 27.26       | 28.22 | 32.14  | 32.44 | 32.29 |  |
| NOV        | 19.82  | 19.89       | 19.86 | 41.41  | 44.70      | 43.06 | 29.50  | 27.62       | 28.56 | 32.67  | 32.99 | 32.83 |  |
| DEC        | 19.88  | 20.01       | 19.95 | 41.75  | 44.98      | 43.37 | 29.67  | 27.75       | 28.71 | 32.90  | 33.14 | 33.02 |  |
| JAN 20     | 20.09  | 20.25       | 20.17 | 41.92  | 45.21      | 43.57 | 29.85  | 27.94       | 28.90 | 32.93  | 33.24 | 33.08 |  |
| FEB        | 19.99  | 20.17       | 20.08 | 42.20  | 45.57      | 43.89 | 30.12  | 28.25       | 29.19 | 33.19  | 33.57 | 33.38 |  |
| MAR        | 20.03  | 20.19       | 20.11 | 42.33  | 45.72      | 44.03 | 30.08  | 28.30       | 29.19 | 33.25  | 33.74 | 33.49 |  |
| APR        |        |             |       |        |            |       |        |             |       |  |       |       |  |
| MAY        |        |             |       |        |            |       |        |             |       |  |       |       |  |
| JUN        |        |             |       |        |            |       |        |             |       |  |       |       |  |
| SFYTD20AVG | 19.80  | 19.92       | 19.83 | 41.35  | 44.62      | 42.86 | 29.36  | 27.48       | 28.33 | 32.41  | 32.78 | 32.70 |  |

|            | AGED   |       |       |        | BLIND |       |        | DISABLED |       | TOTAL MAABD |       |       |  |
|------------|--------|-------|-------|--------|-------|-------|--------|----------|-------|-------------|-------|-------|--|
| MONTH      | FEMALE | MALE  | TOTAL | FEMALE | MALE  | TOTAL | FEMALE | MALE     | TOTAL | FEMALE      | MALE  | TOTAL |  |
| JUL 19     | 51.39  | 45.40 | 48.40 | 86.85  | 78.71 | 82.78 | 67.17  | 64.44    | 65.81 | 68.47       | 62.85 | 65.66 |  |
| AUG        | 51.55  | 45.46 | 48.51 | 86.35  | 77.88 | 82.12 | 67.50  | 64.78    | 66.14 | 68.47       | 62.71 | 65.59 |  |
| SEP        | 51.43  | 45.48 | 48.46 | 85.27  | 76.53 | 80.90 | 67.67  | 64.96    | 66.32 | 68.12       | 62.32 | 65.22 |  |
| OCT        | 51.49  | 45.46 | 48.48 | 82.46  | 76.43 | 79.45 | 68.13  | 65.26    | 66.70 | 67.36       | 62.38 | 64.87 |  |
| NOV        | 51.60  | 45.46 | 48.53 | 83.52  | 78.09 | 80.81 | 68.48  | 65.57    | 67.03 | 67.87       | 63.04 | 65.45 |  |
| DEC        | 51.71  | 45.44 | 48.58 | 83.08  | 77.81 | 80.45 | 68.73  | 65.97    | 67.35 | 67.84       | 63.07 | 65.46 |  |
| JAN 20     | 51.67  | 45.41 | 48.54 | 84.66  | 79.16 | 81.91 | 69.06  | 66.28    | 67.67 | 68.46       | 63.62 | 66.04 |  |
| FEB        | 51.74  | 45.35 | 48.55 | 84.38  | 79.34 | 81.86 | 69.17  | 66.47    | 67.82 | 68.43       | 63.72 | 66.08 |  |
| MAR        | 51.33  | 45.13 | 48.23 | 84.91  | 79.60 | 82.26 | 69.40  | 66.81    | 68.11 | 68.55       | 63.85 | 66.20 |  |
| APR        |        |       |       |        |       |       |        |          |       |             |       |       |  |
| MAY        |        |       |       |        |       |       |        |          |       |             |       |       |  |
| JUN        |        |       |       |        |       |       |        |          |       |             |       |       |  |
| SFYTD20AVG | 51.55  | 45.40 | 48.47 | 84.61  | 78.17 | 81.39 | 68.37  | 65.62    | 66.99 | 68.17       | 63.06 | 65.62 |  |

Sources: TANF CASH, CHILD ONLY, PWC (PREVIOUSLY CHAP) & ADULT/ACA (PREVIOUSLY TANF MED) MED - CRYSTAL - FAME- DEMOGRAPHIC AMN44A (Runs 10th of the month) AGED, BLIND & DISABLED - CRYSTAL - FAME - DEMOGRAPHIC AMN47A (Runs on the 10th of the month).

(Both sources are estimates only)

\*NOTE: TP DISCONTINUED ON 30 SEPTEMBER 2008 AS ORIGINALLY IMPLEMENTED. AID CODE IS VALID BUT WILL ONLY BE USED AS

A RESULT OF UNFORESEEN CIRCUMSTANCES/EPISODE OF NEED.

\*\*NOTE: TOTAL TANF CASH/OTHER MAGA MED/ACA MED/PWC (CHAP) DOES NOT INCLUDE NCU, TL OR TP.

SG NOT INCLUDED ON THIS SPREADSHEET AS ONLY ONE MONTH OF BENEFITS IS ISSUED.

|   | 2001-2002 |          | 2002-2003 |                                       | 2003-2004 |         | 2004-2005 |         | 2005-2006 |            | 2006-2007 |                                       |
|---|-----------|----------|-----------|---------------------------------------|-----------|---------|-----------|---------|-----------|------------|-----------|---------------------------------------|
|   | %chg      | SFY02    | %chg      | SFY03                                 | %chg      | SFY04   | %chg      | SFY05   | %chg      | SFY06      | %chg      | SFY07                                 |
|   |           |          |           |                                       |           |         |           |         |           |            |           |                                       |
|   |           |          |           |                                       |           |         |           |         |           |            |           |                                       |
| TANF Single Parent Grants                               |           | 19,654   | -0.8%     | 19,501                                | -23.0%    | 15,010  | -17.1%    | 12,442  | -13.1%    | 10,818     | -13.0%    | 9,408                                 |
| TANF Two Parent Incap Grants                            |           | 390      | -15.5%    | 329                                   | -34.7%    | 215     | 2.8%      | 221     | -12.1%    | 194        | -20.9%    | 154                                   |
| TANF Two Parent Grants                                  | 155.7%    | 3,211    | 8.6%      | 3,489                                 | -32.9%    | 2,340   | -18.3%    | 1,912   | -14.1%    | 1,642      | -12.4%    | 1,438                                 |
| TANF Child Only Non-Needy Relative Caregivers Grants    |           | 3,869    | 10.6%     | 4,279                                 | -17.0%    | 3,551   | -9.7%     | 3,208   | -4.1%     | 3,077      | -6.9%     | 2,864                                 |
| TANF Child Only Kinship Care Relative Caregivers Grants |           | 55 **    | 418.9%    | 285                                   | -1.6%     | 281     | 9.0%      | 306     | 26.4%     | 387        | 18.6%     | 459                                   |
| TANF Child Only TANF Children Grants                    |           | 1,018    | 62.7%     | 1,657                                 | 9.1%      | 1,808   | 4.9%      | 1,896   | 5.8%      | 2,006      | -6.2%     | 1,882                                 |
| TANF Child Only SSI Household Grants                    |           | 526      | 162.4%    | 1,381                                 | 18.7%     | 1,639   | 0.8%      | 1,651   | -5.1%     | 1,567      | -3.8%     | 1,508                                 |
| TANF FPP Grants   |           | 112      | 0.4%      | 112                                   | -0.2%     | 112     | -0.1%     | 112     |           |            |           |                                       |
| TANF Hurricane Katrina Grants (9/05-12/05)              |           |          |           |                                       |           |         |           |         |           | 566 ***    | -100.0%   |                                       |
|   |           |          |           |                                       |           |         |           |         |           |            |           |                                       |
| TOTAL TANF GRANTS                                       | 59.0%     | 28,809   | 7.7%      | 31,034                                | -19.6%    | 24,956  | -12.9%    | 21,747  | -8.6%     | 19,880 *** | -10.9%    | 17,712                                |
|   |           | <u> </u> |           | · · · · · · · · · · · · · · · · · · · |           |         |           | •       |           | <u> </u>   |           | · · · · · · · · · · · · · · · · · · · |
| TANF Related Med  | 40.9%     | 45,290   | 29.6%     | 58,692                                | 15.7%     | 67,929  | 4.1%      | 70,687  | -4.3%     | 67,675     | -6.9%     | 63,008                                |
|   |           | ,        |           | ,                                     |           | ·       |           | ,       |           | ,          |           | ,                                     |
| TOTAL TANF  | 47.4%     | 74,099   | 21.1%     | 89,726                                | 3.5%      | 92,885  | -0.5%     | 92,434  | -5.3%     | 87,555     | -7.8%     | 80,721                                |
|   |           |          |           |                                       |           |         |           |         |           |            |           |                                       |
| PWC (previously known as CHAP)                          | -7.2%     | 23,672   | 6.8%      | 25,275                                | 5.4%      | 26,650  | 0.4%      | 26,752  | 4.8%      | 28,035     | 2.3%      | 28,674                                |
|   |           |          |           |                                       |           |         |           |         |           |            |           |                                       |
| AGED  | 3.7%      | 8,919    | 4.2%      | 9,291                                 | 5.7%      | 9,822   | 3.1%      | 10,125  | 3.2%      | 10,445     | 3.5%      | 10,813                                |
|   |           |          |           |                                       |           |         |           |         |           |            |           |                                       |
| BLIND   | 2.2%      | 374      | -11.5%    | 331                                   | 6.0%      | 351     | 0.6%      | 353     | 2.3%      | 361        | 4.2%      | 376                                   |
|   |           |          |           |                                       |           |         |           |         |           |            |           |                                       |
| DISABLED  | 8.8%      | 21,048   | 6.4%      | 22,399                                | 8.7%      | 24,354  | 1.6%      | 24,748  | 0.7%      | 24,922     | 2.2%      | 25,468                                |
|   |           |          |           |                                       |           |         |           |         |           |            |           |                                       |
| QMB   | 6.8%      | 5,566    | 15.6%     | 6,437                                 | 19.8%     | 7,710   | -3.9%     | 7,410   | -7.0%     | 6,895      | 2.8%      | 7,088                                 |
|   |           |          |           |                                       |           |         |           |         |           |            |           |                                       |
| SLMB  | 18.3%     | 3,795    | 18.7%     | 4,505                                 | 10.4%     | 4,973   | 6.0%      | 5,273   | 6.8%      | 5,630      | 9.6%      | 6,171                                 |
|   |           |          |           |                                       |           |         |           |         |           |            |           |                                       |
| HIWA  | N/A       | N/A      | N/A       | N/A                                   | N/A       | N/A     | N/A       | 10      | 130.0%    | 23         | -6.8%     | 21                                    |
|   |           |          |           |                                       |           |         |           |         |           |            |           |                                       |
| COUNTY MATCH  | 2.4%      | 1,340    | 2.5%      | 1,373                                 | 1.7%      | 1,396   | 0.9%      | 1,409   | 5.3%      | 1,483      | -1.0%     | 1,468                                 |
|   |           |          |           |                                       |           |         |           |         |           |            |           |                                       |
| TOTAL TANF & MAABD                                      | 22.0%     | 138,813  | 14.8%     | 159,337                               | 5.5%      | 168,141 | 0.2%      | 168,514 | -1.9%     | 165,350    | -2.8%     | 160,800                               |
|   |           |          |           |                                       |           |         |           |         |           |            |           |                                       |
| CHILD WELFARE   | 12.3%     | 4,302    | 14.9%     | 4,945                                 | 2.2%      | 5,052   | 16.5%     | 5,887   | 18.1%     | 6,950      | 0.7%      | 6,996                                 |
|   |           |          |           |                                       |           |         |           |         |           |            |           |                                       |
| TOTAL MEDICAID  | 21.6%     | 143,003  | 14.8%     | 164,168                               | 5.4%      | 173,081 | 0.7%      | 174,289 | -1.1%     | 172,300    | -2.6%     | 167,796                               |
|   |           |          |           |                                       |           |         |           |         |           |            |           |                                       |
| FOOD STAMPS   | 30.3%     | 91,216   | 17.3%     | 106,966                               | 12.0%     | 119,750 | 1.9%      | 122,042 | -3.0%     | 118,370    | 1.0%      | 119,596                               |
|   |           |          |           |                                       |           |         |           |         |           |            |           |                                       |
| CHILD CARE DEVELOPMENT FUND                             | N/A       | N/A      | N/A       | N/A                                   | N/A       | 6,458   | 23.5%     | 7,976   | 36.8%     | 10,909     | -1.2%     | 10,782                                |
|   | ,         | •        | •         | •                                     | ,         | •       |           | •       |           | •          |           | •                                     |

#### Notes

- 1. Retros from MPP Report WL80737A 1 year after the FY ends.
- 2. Child Welfare is Title XIX only.
- 3. Family Preservation Program (FPP/COF) transferred to MHDS effective FY06.

<sup>\*\*</sup>FPP recipients are not automatically eligible for Medicaid and have been deducted from the Total Medicaid line (FY02-05).

<sup>\*\*</sup> FY02 Kinship average is based on a 6-mo average, since the program started mid-fiscal year. A 12-month average is used for FY02 Total TANF.

Therefore, Total TANF will not equal the sum of each program since Kinship is listed at a higher 6-month average.

<sup>\*\*</sup> FY06 Hurricane Katrina average is based on a 4 month average, since the program started mid-fiscal year and ended December 2005. A 12-month average is used for FY06 Total TANF. Therefore, Total TANF will not equal the sum of each program since Hurricane Katrina is listed at a higher 4-month average.

|  | 2007-2008         |                | 2008-2009         | THE TENCENT    | 2009-2010     |                | 2010-2011         |         | 2011-2012         |          | 2012-2013         |                |
|--|-------------------|----------------|-------------------|----------------|---------------|----------------|-------------------|---------|-------------------|----------|-------------------|----------------|
|  | 2007-2008<br>%chg | SFY08          | 2008-2009<br>%chg | SFY09          | %chg          | SFY10          | 2010-2011<br>%chg | SFY11   | 2011-2012<br>%chg | SFY12    | 2012-2013<br>%chg | SFY13          |
|  | /octig            | 35100          | ∕ociig            | 35103          | /ocrig        | 35110          | /ocrig            | 35111   | 70CHg             | 37112    | 70CHg             | 35113          |
|  |                   |                |                   |                |               |                |                   |         |                   |          |                   |                |
|  | 47.00/            | 44.000         | 4.00/             | 44.400         | 20.00/        | 44.540         | 2.50/             | 45.000  | 5.20/             | 44.000   | 0.00/             | 44.250         |
| TANF Single Parent Grants  | 17.8%             | 11,082         | 1.0%              | 11,196         | 29.9%         | 14,548         | 3.5%              | 15,062  | -5.3%             | 14,263   | 0.0%              | 14,268         |
| TANF Two Parent Incap Grants                                       | 0.3%              | 154            | -6.2%             | 145            | 45.0%         | 210            | 36.2%             | 286     | 22.1%             | 349      | -10.1%            | 313            |
| TANF Two Parent Grants   | 47.0%             | 2,115          | 26.5%             | 2,675          | 54.3%         | 4,127          | 10.6%             | 4,566   | -6.4%             | 4,275    | 1.6%              | 4,345          |
| TANE Child Only Non-Needy Relative Caregivers Grants               | -10.6%            | 2,562          | -6.4%             | 2,397          | -2.8%         | 2,330          | 2.1%              | 2,380   | 0.5%              | 2,391    | 2.6%              | 2,454          |
| TANK Child Only Kinship Care Relative Caregivers Grants            |                   | 500            | 2.0%              | 510            | 6.1%<br>54.7% | 541            | -5.0%             | 514     | -9.5%<br>F 49/    | 465      | -12.2%            | 408            |
| TANE Child Only TANE Children Grants                               | 10.9%<br>-1.9%    | 2,088<br>1,479 | 43.0%<br>2.6%     | 2,986<br>1,517 | 1.7%          | 4,621<br>1,544 | 17.4%             | 5,426   | 5.4%<br>3.2%      | 5,719    | -5.2%<br>0.3%     | 5,421<br>1,623 |
| TANF Child Only SSI Household Grants TANF Temporary Program Grants | -1.9%<br>N/A      | 1,479<br>520   | -80.2%            | 1,517          | 1.7%          | 1,544          | 1.6%              | 1,569   | 3.2%              | 1,618    | 0.3%              | 1,023          |
| TANF Loan Program Grants   | N/A<br>N/A        | 858            | 19.0%             | 1,022          | 13.8%         | 1,163          | -9.7%             | 1,050   | -76.1%            | 251      | -98.3%            | 4              |
| TANF Self-Sufficiency Grants                                       | N/A<br>N/A        | 12             | -56.7%            | 1,022          | -88.9%        | 1,103          | -14.3%            | 1,030   | -100.0%           | 0        | 0.0%              | 0              |
| TANI Self-Sufficiency Grants                                       | 19/6              | 12             | -30.776           | 3              | -00.570       | 1              | -14.570           | 1       | -100.070          | O        | 0.070             | ٥              |
| TOTAL TANF GRANTS  | 20.6%             | 21,369         | 5.6%              | 22,556         | 28.9%         | 29,084         | 6.1%              | 30,853  | -4.9%             | 29,331   | -1.7%             | 28,837         |
|  |                   |                |                   |                |               |                |                   |         |                   |          |                   |                |
| TANF Related Med   | 28.3%             | 80,813         | 11.6%             | 90,177         | 30.3%         | 117,486        | 14.2%             | 134,186 | 4.3%              | 139,930  | 3.6%              | 144,910        |
|  |                   |                |                   |                |               |                |                   |         |                   |          |                   |                |
| TOTAL TANF RELATED MED   | 0.1%              | 80,813         | 11.6%             | 90,177         | 30.3%         | 117,486        | 14.2%             | 134,186 | 4.3%              | 139,930  | 3.6%              | 144,910        |
| 5145 / 1 1 1 1 1 1 1 1 1 1 1 1 1 1 1 1 1 1                         | 44.00/            | 22.075         | 24.00/            | 42.255         | 44.00/        | 62.272         | 24.00/            | 77.706  | 0.50/             | 05.004   | 2.40/             | 07.200         |
| PWC (previously known as CHAP)                                     | 11.9%             | 32,075         | 34.9%             | 43,255         | 44.0%         | 62,272         | 24.9%             | 77,786  | 9.6%              | 85,264   | 2.4%              | 87,309         |
| ACED   | 2.00/             | 11 120         | 2.00/             | 11 247         | 44.60/        | 10.020         | 2.20/             | 10.357  | 4.00/             | 10.546   | 2.40/             | 10.003         |
| AGED   | 2.8%              | 11,120         | 2.0%              | 11,347         | -11.6%        | 10,030         | 3.3%              | 10,357  | 1.8%              | 10,546   | 3.4%              | 10,902         |
| BLIND  | -1.3%             | 371            | 3.7%              | 385            | -13.5%        | 333            | 2.1%              | 340     | 3.7%              | 352      | -2.7%             | 343            |
| BLIND  | -1.5%             | 3/1            | 3.770             | 303            | -13.5%        | 333            | 2.170             | 340     | 3.7%              | 352      | -2.770            | 343            |
| DISABLED   | 3.5%              | 26,360         | 4.0%              | 27,415         | 0.5%          | 27,561         | 8.2%              | 29,829  | 5.9%              | 31,583   | 6.3%              | 33,558         |
| DISABLED   | 3.370             | 20,300         | 4.070             | 27,413         | 0.570         | 27,301         | 0.270             | 23,623  | 3.570             | 31,363   | 0.370             | 33,338         |
| HCBW (DWSS)  |                   |                |                   |                |               | 3,753          | 6.0%              | 3,977   | 1.0%              | 4,016    | -0.2%             | 4,007          |
|  |                   |                |                   |                |               | 3,733          | 0.070             | 3,377   | 2.070             | 1,020    | 0.270             | .,007          |
| HCBW (DHCFP)   |                   |                |                   |                |               | 3,687          | 7.9%              | 3,977   | 1.0%              | 4,016    | -1.7%             | 3,947          |
|  |                   |                |                   |                |               | -,             |                   | -,-     |                   | ,        |                   | -,-            |
| QMB  | 7.1%              | 7,594          | 11.0%             | 8,431          | 7.6%          | 9,070          | 16.2%             | 10,537  | 19.2%             | 12,559   | 7.5%              | 13,506         |
|  |                   | ,              |                   | -, -           |               | -,-            |                   | -,      |                   | ,        |                   | ,,,,,,         |
| SLMB   | 6.9%              | 6,599          | 7.1%              | 7,071          | 14.6%         | 8,105          | 18.4%             | 9,600   | 15.3%             | 11,066   | 7.2%              | 11,862         |
|  |                   |                |                   |                |               |                |                   |         |                   |          |                   |                |
| HIWA   | 30.6%             | 28             | -39.6%            | 17             | -26.6%        | 12             | -15.4%            | 11      | -20.6%            | 8        | -24.0%            | 6              |
|  |                   |                |                   |                |               |                |                   |         |                   |          |                   |                |
| COUNTY MATCH   | -3.4%             | 1,419          | 0.5%              | 1,425          | -2.0%         | 1,397          | -1.7%             | 1,373   | 10.8%             | 1,521    | -0.5%             | 1,513          |
|  |                   |                |                   |                |               |                |                   |         |                   |          |                   |                |
| TOTAL TANF & MAABD (DWSS HCBW ONLY)                                | 3.5%              | 166,379        | 13.9%             | 189,522        | 26.6%         | 240,019        | 15.8%             | 277,995 | 6.8%              | 296,845  | 3.7%              | 307,918        |
|  |                   |                |                   |                |               |                |                   |         |                   |          |                   |                |
| CHILD WELFARE  | 7.1%              | 7,492          | 0.6%              | 7,534          | 0.3%          | 7,556          | -1.4%             | 7,453   | -1.9%             | 7,314    | 13.7%             | 8,314          |
| TOTAL MEDICAID (DWCC)**  | 2.00/             | 472.074        | 12.20/            | 407.056        | 25.60/        | 247 575        | 45.20/            | 205.440 | C C0/             | 204.460  | 4.00/             | 216 221        |
| TOTAL MEDICAID (DWSS)**  | 3.6%              | 173,871        | 13.3%             | 197,056        | 25.6%         | 247,575        | 15.3%             | 285,448 | 6.6%              | 304,160  | 4.0%              | 316,231        |
| TOTAL MEDICAID (DHCFP)**   |                   |                |                   |                |               | 247,509        | 15.3%             | 285,448 | 6.6%              | 304,160  | 3.9%              | 316,171        |
| (5.15.1)   |                   |                |                   |                |               | 2.7,505        | 10.073            | 200, 0  | 0.070             | 50 1,203 | 5.573             | 010,171        |
| Supplemental Nutrition Assistance Program (SNAP)                   | 15.0%             | 137,589        | 30.7%             | 179,790        | 44.8%         | 260,417        | 24.1%             | 323,290 | 8.9%              | 352,156  | 1.8%              | 358,592        |
|  | 15.570            | 10.,505        | 33,3              | 2.5,.55        | ,             | 200, .17       | 2273              | 323,230 | 3.370             | 332,233  | 2.073             | 555,552        |
| CHILD CARE DEVELOPMENT FUND (with Retro)                           | 6.8%              | 11,511         | -19.9%            | 9,215          | -21.3%        | 7,251          | 19.2%             | 8,640   | -15.4%            | 7,312    | -29.4%            | 5,162          |
|  | 0.075             | ,              | 23.370            | 3,223          |               | ,,             | _5.2,0            | 3,0.0   | 250               | . ,522   | _5,0              | 5,252          |
| NV Check Up (with Retro)   |                   |                |                   |                |               |                |                   |         |                   | 21,366   | -0.7%             | 21,216         |
|  |                   |                |                   |                |               |                |                   |         |                   | ,000     | 0.770             |                |
|  | 1                 |                |                   |                |               |                |                   |         |                   |          |                   |                |

Notes: 1. Retros from MPP Report WL80737A 1 year after the FY ends; retros FY13 are estimates. TANF Med and SLMB retro starts in FY10.

<sup>2.</sup> Child Welfare is Title XIX only.

<sup>3.</sup> TANF Temporary Program, Loan Program and Self-Sufficiency Program began October 2007.

<sup>4.</sup> TANF Temporary Program ends October 2008. Will only be used for emergency situations (natural disasters, etc).

<sup>\*\*</sup>Beginning October 2007, all TANF Cash Program recipients are not automatically eligible for Medicaid and have been deducted from the Total Medicaid line. TANF Cash recipients have a dual TANF Med aid code.

<sup>\*\*</sup>Beginning Fiscal Year 2010, HCBW has been removed from Aged, Blind & Disabled and is tracked separately. Both DWSS & DHCFP are shown for comparison purposes. Total Medicaid will be listed for both DWSS & DHCFP totals.

NOTE: DHCFP TOTAL MEDICAID INCLUDES HCBW PROVIDED BY DHCFP AND MAY HAVE UP TO A 2-3 MONTH LAG TIME.

NOTE: DWSS TOTAL MEDICAID IS FROM AFR56A MONTHLY AID CODE REPORT FOR THE CURRENT MONTH.

NOTE: NV Check Up transferred to DWSS from DHCFP effective with SFY 2014 (July 2013). Previous years provided for informational purposes only.

|  |                   |              | CHANGE OVER TO    | IVIL. FERCEIVI C | HANGE TEAR OF     | LIN ILAN     |                   |              |                   |              |                   |              |
|--|-------------------|--------------|-------------------|------------------|-------------------|--------------|-------------------|--------------|-------------------|--------------|-------------------|--------------|
|  | 2013-2014<br>%chg | SFY14        | 2014-2015<br>%chg | SFY15            | 2015-2016<br>%chg | SFY16        | 2016-2017<br>%chg | SFY17        | 2017-2018<br>%chg | SFY18        | 2018-2019<br>%chg | SFY19        |
|  | , sering          | 31114        | young             | 31.13            | , sering          | 31110        | 700116            | 31117        | 700116            | 31110        | 700116            | 3, 115       |
|  | /                 |              |                   |                  |                   |              |                   |              |                   |              |                   |              |
| TANF Single Parent Grants  | 17.8%             | 16,806       | -3.0%             | 16,300           | -19.4%            | 13,144       | -7.8%             | 12,114       | 12.8%             | 13,666       | -14.3%            | 11,705       |
| TANF Two Parent Incap Grants   | 9.1%              | 342          | -13.2%            | 297              | -30.9%            | 205          | -5.9%             | 193          | 19.6%             | 231          | -34.5%            | 151          |
| TANF Two Parent Grants   | 25.8%             | 5,466        | -0.8%<br>12.4%    | 5,421            | -31.1%            | 3,736        | -12.1%            | 3,283        | 5.4%              | 3,461        | -20.3%            | 2,760        |
| TANF Child Only Non-Needy Relative Caregivers Grants TANF Child Only Kinship Care Relative Caregivers Grants | 6.0%<br>-7.1%     | 2,602<br>379 | -2.8%             | 2,924<br>368     | 6.9%<br>-6.2%     | 3,124<br>346 | -1.6%<br>-3.4%    | 3,075<br>334 | -2.5%<br>-3.8%    | 2,998<br>321 | 0.9%<br>0.4%      | 3,026<br>323 |
| TANF Child Only Non-QualNon-Cit Grants   | -8.8%             | 4,941        | -2.5%             | 4,816            | -11.6%            | 4,257        | -15.6%            | 3,594        | -13.1%            | 3,125        | -16.5%            | 2,609        |
| TANF Child Only SSI Household Grants   | 4.9%              | 1,703        | 5.8%              | 1,801            | 5.7%              | 1,903        | 2.0%              | 1,941        | -0.2%             | 1,937        | -7.9%             | 1,785        |
| TANF Temporary Program Grants  | 11370             | 2,703        | 3.070             | 1,001            | 31,70             | 2,505        | 2.070             | 2,5 .2       | 0.270             | 2,557        | 71570             | 1,703        |
| TANF Loan Program Grants   | -100.0%           | 0            | 0.0%              | 0                | 100.0%            | 0            | 0.0%              | 0            | 0.0%              | 0            | 0.0%              | 0            |
| TANF Self-Sufficiency Grants   | 100.0%            | 1            | 100.0%            | 2                | 0.0%              | 2            | 50.0%             | 3            | 86.1%             | 6            | -10.4%            | 5            |
| TOTAL TANF GRANTS  | 11.8%             | 32,239       | -1.0%             | 31,928           | -16.3%            | 26,717       | -8.2%             | 24,537       | 4.9%              | 25,744       | -13.1%            | 22,364       |
| Adult/ACA Med (Formerly TANF Med)  | 8.7%              | 157,513      | 49.1%             | 234,927          | 10.4%             | 259,276      | 6.2%              | 275,330      | 3.2%              | 284,116      | -0.6%             | 282,528      |
| TOTAL ADULT/ACA MED  | 8.7%              | 157,513      | 49.1%             | 234,927          | 10.4%             | 259,276      | 6.2%              | 275,330      | 3.2%              | 284,116      | -0.6%             | 282,528      |
|  |                   |              |                   |                  |                   |              |                   | -            |                   |              |                   |              |
| PWC (previously known as CHAP)   | 48.6%             | 129,699      | 72.7%             | 223,931          | 10.1%             | 246,596      | 2.9%              | 253,668      | 1.5%              | 257,493      | -1.2%             | 254,470      |
| AGED   | 0.7%              | 10,974       | 5.9%              | 11,623           | 4.8%              | 12,181       | 4.3%              | 12,703       | 2.8%              | 13,062       | 4.8%              | 13,686       |
| BLIND  | -1.3%             | 338          | 3.5%              | 350              | 5.2%              | 368          | 0.9%              | 372          | -2.1%             | 364          | -3.7%             | 350          |
| DISABLED   | 2.2%              | 34,291       | 8.7%              | 37,272           | 5.5%              | 39,318       | 4.8%              | 41,191       | 1.6%              | 41,833       | -0.1%             | 41,779       |
| HCBW (DWSS)  | 4.5%              | 4,186        | 5.9%              | 4,433            | 6.1%              | 4,701        | 2.8%              | 4,831        | 5.2%              | 5,083        | 6.1%              | 5,395        |
| HCBW (DHCFP)   | 4.0%              | 4,105        | 5.9%              | 4,346            | 5.2%              | 4,571        | 4.5%              | 4,777        | 5.7%              | 5,051        | 6.0%              | 5,353        |
| ОМВ  | 11.2%             | 15,013       | 16.3%             | 17,465           | 11.5%             | 19,482       | 12.3%             | 21,887       | 10.9%             | 24,275       | 4.4%              | 25,344       |
| SLMB   | 2.2%              | 12,127       | 9.0%              | 13,218           | 9.4%              | 14,467       | 7.8%              | 15,602       | 4.7%              | 16,334       | 5.4%              | 17,213       |
| HIWA   | -33.3%            | 4            | -25.0%            | 3                | 0.0%              | 3            | -33.3%            | 4            | -50.0%            | 4            | 100.0%            | 3            |
| COUNTY MATCH   | -14.1%            | 1,299        | 1.7%              | 1,321            | -0.3%             | 1,317        | 2.5%              | 1,350        | -0.6%             | 1,342        | 0.3%              | 1,346        |
| TOTAL ADULT/ACA & MAABD  | 18.7%             | 365,444      | 49.0%             | 544,542          | 9.8%              | 597,708      | 4.9%              | 626,937      | 2.7%              | 643,906      | -0.3%             | 642,114      |
| CHILD WELFARE  | 10.0%             | 9,141        | 6.3%              | 9,718            | 9.1%              | 10,604       | 2.8%              | 10,897       | 1.6%              | 11,070       | 5.0%              | 11,625       |
| TOTAL MEDICAID (DWSS)**  | 18.5%             | 374,585      | 48.0%             | 554,260          | 9.8%              | 608,312      | 4.9%              | 637,834      | 2.7%              | 654,976      | -0.2%             | 653,739      |
| TOTAL MEDICAID (DHCFP)**   | 18.4%             | 374,504      | 48.0%             | 554,174          | 9.7%              | 608,182      | 4.9%              | 637,780      | 2.7%              | 654,943      | -0.2%             | 653,697      |
| Supplemental Nutrition Assistance Program (SNAP)   | 4.7%              | 375,506      | 9.6%              | 411,447          | 6.5%              | 438,330      | 0.5%              | 440,484      | 0.0%              | 440,694      | -3.0%             | 427,534      |
| CHILD CARE DEVELOPMENT FUND (w/ Retro through SFY16)   | -4.1%             | 4,953        | 14.6%             | 5,675            | 16.4%             | 6,605        | 17.7%             | 7,775        | 13.4%             | 8,813        | 19.3%             | 10,518       |
| (Beginning SFY17 - Does not include retro)  NV Check Up  | 2.6%              | 21,771       | 3.8%              | 22,606           | 0.1%              | 22,630       | 13.6%             | 25,699       | 6.2%              | 27,300       | 4.4%              | 28,494       |
|  |                   |              |                   |                  |                   |              |                   |              |                   |              |                   |              |

#### NOTES:

Effective SFY 14 TANF Medicaid Program was renamed to "Adult/ACA Medicaid". No change to calculation with exception of addition of new ACA aid codes.

Effective SFY 14 (July 2013) NV Check Up transferred to DWSS from DHCFP. Previous years provided for information purposes only.

Effective SFY16 projections will no longer include retro, except for Child Care.

Effective SFY17 Child Care will no longer include retro. Child Welfare is Title XIX only.

TANF Temporary Program ended October 2008. Will only be used for emergency situations (natural disasters, etc).

\*\*HCBW has been removed from Aged, Blind & Disabled and is tracked separately. Both DWSS & DHCFP are shown for comparison purposes. Total Medicaid will be listed for both DWSS & DHCFP totals.

DHCFP TOTAL MEDICAID INCLUDES HCBW PROVIDED BY DHCFP AND MAY HAVE UP TO A 2-3 MONTH LAG TIME.

DWSS TOTAL MEDICAID IS FROM AFR56A MONTHLY AID CODE REPORT FOR THE CURRENT MONTH.

|   | 2019-2020 |         | 20120-2021 |                  |
|---|-----------|---------|------------|------------------|
|   | %chg      | SFY20P  | %chg       | SFY21P           |
|   | ,,,,,,,   | J       | ,,,,,,     | <u> </u>         |
|   |           |         |            |                  |
| TANF Single Parent Grants                               | -7.5%     | 10,831  | -4.7%      | 10,323           |
| TANF Two Parent Incap Grants                            | -21.9%    | 118     | 24.8%      | 10,323           |
| TANF Two Parent Grants                                  | -0.4%     | 2,749   | 3.8%       | 2,853            |
|   |           |         |            |                  |
| TANK Child Only Non-Needy Relative Caregivers Grants    | 2.0%      | 3,086   | 2.8%       | 3,172            |
| TANF Child Only Kinship Care Relative Caregivers Grants | 6.4%      | 343     | 1.7%       | 349              |
| TANF Child Only Non-QualNon-Cit Grants                  | -12.3%    | 2,289   | -8.8%      | 2,087            |
| TANF Child Only SSI Household Grants                    | -6.9%     | 1,661   | -1.6%      | 1,634            |
| TANF Temporary Program Grants                           |           |         |            |                  |
| TANF Loan Program Grants                                | 0.0%      | 0       | 0.0%       | 0                |
| TANF Self-Sufficiency Grants                            | 28.7%     | 6       | 100.0%     | 3                |
|   |           |         |            |                  |
| TOTAL TANF GRANTS                                       | -5.7%     | 21,084  | -2.4%      | 20,569           |
|   |           |         |            |                  |
| Adult/ACA Med (Formerly TANF Med)                       | 2.6%      | 289,783 | 2.1%       | 295,732          |
| ,                 |           | ,       |            | , - <del>-</del> |
| TOTAL ADULT/ACA MED                                     | 2.6%      | 289,783 | 2.1%       | 295,732          |
|   | 2.0,3     | 203,703 | 2.2,0      | 233,.32          |
| PWC (previously known as CHAP)                          | 0.9%      | 256,870 | 1.2%       | 260,066          |
| PWC (previously known as CHAP)                          | 0.9%      | 230,870 | 1.2%       | 200,000          |
|   | 6.50/     | 44.575  | 5.00/      | 45 577           |
| AGED  | 6.5%      | 14,575  | 6.9%       | 15,578           |
|   |           |         |            |                  |
| BLIND   | 0.2%      | 351     | 3.4%       | 363              |
|   |           |         |            |                  |
| DISABLED  | -0.3%     | 41,648  | 2.4%       | 42,655           |
|   |           | ,       |            | ,                |
| HCBW (DWSS)   | 5.7%      | 5,702   | 4.8%       | 5,978            |
| 1.0511 (51135)  | 3.770     | 3,702   | 4.070      | 3,310            |
| HCBW (DHCFP)  | 4.4%      | 5,591   | 6.6%       | 5,963            |
| ncow (uncry)  | 4.4%      | 5,591   | 0.0%       | 5,903            |
|   |           |         |            |                  |
| QMB   | 4.3%      | 26,429  | 5.2%       | 27,793           |
|   |           |         |            |                  |
| SLMB  | 4.3%      | 17,952  | 5.7%       | 18,983           |
|   |           |         |            |                  |
| HIWA  | -4.7%     | 3       | -25.0%     | 3                |
|   |           |         |            |                  |
| COUNTY MATCH  | 3.3%      | 1,391   | 3.9%       | 1,445            |
|   | 3.573     | 2,002   | 3.370      | 2, . 73          |
| TOTAL ADULT/ACA & MAABD                                 | 2.0%      | 654,703 | 2.1%       | 668,595          |
| TOTAL ADDLIJACA & INIAADD                               | 2.0/0     | 034,703 | 2.1/0      | 000,353          |
| CHILD WELFARE   | F 00/     | 12 200  | F 10/      | 12.017           |
| CHILD WELFARE   | 5.0%      | 12,200  | 5.1%       | 12,817           |
|   |           |         |            |                  |
| TOTAL MEDICAID (DWSS)**                                 | 2.0%      | 666,903 | 2.2%       | 681,411          |
|   |           |         |            |                  |
| TOTAL MEDICAID (DHCFP)**                                | 2.0%      | 666,792 | 2.2%       | 681,396          |
|   |           |         |            |                  |
| Supplemental Nutrition Assistance Program (SNAP)        | 0.9%      | 431,272 | -5.6%      | 407,155          |
|   |           | ,       |            | ,                |
| CHILD CARE DEVELOPMENT FUND (w/ Retro through SFY16)    | 5.7%      | 11,115  | 7.7%       | 11,973           |
| (Beginning SFY17 - Does not include retro)              | 3.,,,,    | ,       |            | ,5,5             |
| NV Check Up   | -1.2%     | 28,140  | 5.4%       | 29,671           |
| INV CHECK OP  | -1.270    | 20,140  | 5.4%       | 25,071           |
|   |           |         |            |                  |

Effective SFY 14 TANF Medicaid Program was renamed to "Adult/ACA Medicaid". No change to calculation with exception of addition of new ACA aid codes.

Effective SFY 14 (July 2013) NV Check Up transferred to DWSS from DHCFP. Previous years provided for information purposes only.

Effective SFY16 projections will no longer include retro, except for Child Care. Effective SFY17 Child Care will no longer include retro.

Child Welfare is Title XIX only.

TANF Temporary Program ended October 2008. Will only be used for emergency situations (natural disasters, etc).

\*\*HCBW has been removed from Aged, Blind & Disabled and is tracked separately. Both DWSS & DHCFP are shown for comparison purposes. Total Medicaid will be listed for both DWSS & DHCFP totals.

DHCFP TOTAL MEDICAID INCLUDES HCBW PROVIDED BY DHCFP AND MAY HAVE UP TO A 2-3 MONTH LAG TIME.

DWSS TOTAL MEDICAID IS FROM AFR56A MONTHLY AID CODE REPORT FOR THE CURRENT MONTH.

# SUPPLEMENTAL NUTRITION ASSISTANCE PROGRAM (SNAP) SUMMARY REPORT SFY 05 - SFY20YTD (FEBRUARY 2019)

|                |         | (1)             |           |         | (2)               |           |         | (3)               |           |      | (4)           |       | (5)           | (6)      | (7)       |
|----------------|---------|-----------------|-----------|---------|-------------------|-----------|---------|-------------------|-----------|------|---------------|-------|---------------|----------|-----------|
|                | A       | UTHORIZED CASES | S         | PA      | RTICIPATING CASES | i         | PART    | ICIPATING RECIPIE | NTS       | A    | VG FAMILY SIZ | E .   | DOLLAR        | AVG PER  | AVG PER   |
| Month          | PA      | NA              | TOTAL     | PA      | NA                | TOTAL     | PA      | NA                | TOTAL     | PA   | NA            | TOTAL | VALUE         | CASE     | RECIPIENT |
| SFY05 TOT      | 184,263 | 482,075         | 666,338   | 184,162 | 472,665           | 656,827   | 287,168 | 1,177,330         | 1,464,498 |      |               |       | \$126,436,277 |          |           |
| SFY05 AVG      | 15,355  | 40,173          | 55,528    | 15,347  | 39,389            | 54,736    | 23,931  | 98,111            | 122,042   | 1.56 | 2.49          | 2.23  | \$10,536,356  | \$192.50 | \$86.33   |
| SFY06 TOT      | 186,903 | 476,069         | 662,972   | 186,157 | 467,240           | 653,397   | 278,027 | 1,142,407         | 1,420,434 |      |               |       | \$124,486,526 |          |           |
| SFY06 AVG      | 15,575  | 39,672          | 55,248    | 15,513  | 38,937            | 54,450    | 23,169  | 95,201            | 118,370   | 1.49 | 2.44          | 2.17  | \$10,373,877  | \$190.52 | \$87.64   |
| SFY07 TOT      | 189,339 | 490,118         | 679,457   | 187,778 | 480,929           | 668,707   | 269,346 | 1,165,809         | 1,435,155 |      |               |       | \$129,249,045 |          |           |
| SFY07 AVG      | 15,778  | 40,843          | 56,621    | 15,648  | 40,077            | 55,726    | 22,446  | 97,151            | 119,596   | 1.43 | 2.42          | 2.15  | \$10,770,754  | \$193.28 | \$90.06   |
| SFY08 TOT      | 207,956 | 575,206         | 783,162   | 206,410 | 564,788           | 771,198   | 305,150 | 1,345,921         | 1,651,071 |      |               |       | \$157,984,295 |          |           |
| SFY08 AVG      | 17,330  | 47,934          | 65,264    | 17,201  | 47,066            | 64,267    | 25,429  | 112,160           | 137,589   | 1.48 | 2.38          | 2.14  | \$13,165,358  | \$204.86 | \$95.69   |
| SFY09 TOT      | 227,210 | 793,977         | 1,021,187 | 224,511 | 777,666           | 1,002,177 | 330,645 | 1,826,833         | 2,157,478 |      |               |       | \$241,986,318 |          |           |
| SFY09 AVG      | 18,934  | 66,165          | 85,099    | 18,709  | 64,806            | 83,515    | 27,554  | 152,236           | 179,790   | 1.47 | 2.35          | 2.15  | \$20,165,527  | \$241.46 | \$112.16  |
| SFY10 TOT      | 252,445 | 1,226,103       | 1,478,548 | 249,843 | 1,198,669         | 1,448,512 | 383,044 | 2,741,963         | 3,125,007 |      |               |       | \$381,588,593 |          |           |
| SFY10 AVG      | 21,037  | 102,175         | 123,212   | 20,820  | 99,889            | 120,709   | 31,920  | 228,497           | 260,417   | 1.53 | 2.29          | 2.16  | \$31,799,049  | \$263.43 | \$122.11  |
| SFY11 TOT      | 269,051 | 1,578,160       | 1,847,211 | 266,469 | 1,547,529         | 1,813,998 | 409,907 | 3,469,568         | 3,879,475 |      |               |       | \$477,682,415 |          |           |
| SFY11 AVG      | 22,421  | 131,513         | 153,934   | 22,206  | 128,961           | 151,167   | 34,159  | 289,131           | 323,290   | 1.54 | 2.24          | 2.14  | \$39,806,868  | \$263.33 | \$123.13  |
| SFY12 TOT      | 285,783 | 1,754,307       | 2,040,090 | 282,843 | 1,723,411         | 2,006,254 | 417,618 | 3,808,252         | 4,225,870 |      |               |       | \$518,493,663 |          |           |
| SFY12 AVG      | 23,815  | 146,192         | 170,008   | 23,570  | 143,618           | 167,188   | 34,802  | 317,354           | 352,156   | 1.48 | 2.21          | 2.11  | \$43,207,805  | \$258.44 | \$122.70  |
| SFY13 TOT      | 301,179 | 1,812,349       | 2,113,528 | 297,233 | 1,778,640         | 2,075,873 | 431,291 | 3,871,813         | 4,303,104 |      |               |       | \$524,977,396 |          |           |
| SFY13 AVG      | 25,098  | 151,029         | 176,127   | 24,769  | 148,220           | 172,989   | 35,941  | 322,651           | 358,592   | 1.45 | 2.18          | 2.07  | \$43,748,116  | \$252.89 | \$122.00  |
| SFY14 TOT      | 328,240 | 1,907,119       | 2,235,359 | 323,166 | 1,881,427         | 2,204,593 | 480,669 | 4,025,404         | 4,506,073 |      |               |       | \$527,560,395 |          |           |
| SFY14 AVG      | 27,353  | 158,927         | 186,280   | 26,931  | 156,786           | 183,716   | 40,056  | 335,450           | 375,506   | 1.49 | 2.14          | 2.04  | \$43,963,366  | \$239.30 | \$117.08  |
| SFY15 TOT      | 336,110 | 2,145,339       | 2,481,449 | 334,164 | 2,124,143         | 2,458,307 | 502,155 | 4,435,205         | 4,937,360 |      |               |       | \$586,737,558 |          |           |
| SFY15 AVG      | 28,009  | 178,778         | 206,787   | 27,847  | 177,012           | 204,859   | 41,846  | 369,600           | 411,447   | 1.50 | 2.09          | 2.01  | \$48,894,797  | \$238.68 | \$118.84  |
| SFY16 TOT      | 332,656 | 2,333,782       | 2,666,438 | 330,588 | 2,319,778         | 2,650,366 | 470,024 | 4,789,938         | 5,259,962 |      |               |       | \$627,536,099 |          |           |
| SFY16 AVG      | 27,717  | 194,279         | 221,995   | 27,543  | 193,099           | 220,642   | 39,245  | 398,882           | 438,127   | 1.42 | 2.07          | 1.99  | \$52,266,367  | \$236.89 | \$119.29  |
| SFY17 TOTAL    | 341,124 | 2,363,252       | 2,704,376 | 339,564 | 2,353,964         | 2,693,528 | 469,433 | 4,816,378         | 5,285,811 |      |               |       | \$626,539,052 |          |           |
| SFY17 AVG      | 28,427  | 196,938         | 225,365   | 28,297  | 196,164           | 224,461   | 39,119  | 401,365           | 440,484   | 1.38 | 2.05          | 1.96  | \$52,211,588  | \$232.61 | \$118.53  |
| SFY18 TOTAL    | 360,074 | 2,389,324       | 2,749,398 | 358,236 | 2,375,947         | 2,734,183 | 498,226 | 4,790,098         | 5,288,324 |      |               |       | \$618,153,457 |          | _         |
| SFY18 AVG      | 30,006  | 199,110         | 229,117   | 29,853  | 197,996           | 227,849   | 41,519  | 399,175           | 440,694   | 1.39 | 2.02          | 1.93  | \$51,512,788  | \$226.09 | \$116.89  |
| SFY19YTD TOTAL | 357,747 | 2,339,244       | 2,696,991 | 357,965 | 2,334,554         | 2,692,519 | 481,909 | 4,648,502         | 5,130,411 |      |               |       | \$598,982,655 |          |           |
| SFY19YTD AVG   | 29,812  | 194,937         | 224,749   | 29,830  | 194,546           | 224,377   | 40,159  | 387,375           | 427,534   | 1.35 | 1.99          | 1.91  | \$49,915,221  | \$222.44 | \$116.75  |
| Jul 19         | 29,345  | 191,511         | 220,856   | 29,525  | 192,294           | 221,819   | 39,017  | 381,726           | 420,743   | 1.32 | 1.99          | 1.90  | \$48,871,375  | \$220.32 | \$116.15  |
| Aug            | 29,476  | 191,862         | 221,338   | 29,557  | 192,855           | 222,412   | 39,103  | 382,378           | 421,481   | 1.32 | 1.98          | 1.90  | \$48,943,550  | \$220.06 | \$116.12  |
| Sep            | 29,656  | 191,248         | 220,904   | 29,720  | 192,496           | 222,216   | 39,516  | 381,499           | 421,015   | 1.33 | 1.98          | 1.89  | \$48,900,180  | \$220.06 | \$116.15  |
| Oct            | 29,789  | 190,817         | 220,606   | 30,057  | 191,974           | 222,031   | 39,799  | 380,033           | 419,832   | 1.32 | 1.98          | 1.89  | \$49,109,153  | \$221.18 | \$116.97  |
| Nov            | 29,612  | 189,644         | 219,256   | 30,025  | 190,779           | 220,804   | 39,774  | 377,222           | 416,996   | 1.32 | 1.98          | 1.89  | \$48,785,045  | \$220.94 | \$116.99  |
| Dec            | 29,539  | 188,751         | 218,290   | 29,892  | 190,122           | 220,014   | 39,548  | 375,016           | 414,564   | 1.32 | 1.97          | 1.88  | \$48,340,017  | \$219.71 | \$116.60  |
| Jan 20         | 29,515  | 188,703         | 218,218   | 29,792  | 190,463           | 220,255   | 39,516  | 374,542           | 414,058   | 1.33 | 1.97          | 1.88  | \$47,743,336  | \$216.76 | \$115.31  |
| Feb            | 29,445  | 187,855         | 217,300   | 29,786  | 189,758           | 219,544   | 39,562  | 372,780           | 412,342   | 1.33 | 1.96          | 1.88  | \$48,031,881  | \$218.78 | \$116.49  |
| Mar            |         |                 |           |         |                   |           |         |                   |           |      |               |       |               |          |           |
| Apr            |         |                 |           |         |                   |           |         |                   |           |      |               |       |               |          |           |
| May            |         |                 |           |         |                   |           |         |                   |           |      |               |       |               |          |           |
| Jun            | 226 27- | 1 520 201       | 1 750 700 | 220.25  | 1 500 741         | 1 700 000 | 245.025 | 2.025.400         | 2 244 024 |      |               |       | 6200 724 F07  |          |           |
| SFY20YTD TOTAL | 236,377 | 1,520,391       | 1,756,768 | 238,354 | 1,530,741         | 1,769,095 | 315,835 | 3,025,196         | 3,341,031 |      |               |       | \$388,724,537 | 40.0     | A         |
| SFY20YTD AVG   | 29,547  | 190,049         | 219,596   | 29,794  | 191,343           | 221,137   | 39,479  | 378,150           | 417,629   | 1.33 | 1.98          | 1.89  | \$48,590,567  | \$219.73 | \$116.35  |