

February 17, 2020

FROM: KELLY NICHOLS, MANAGEMENT ANALYST III, COORDINATOR, RESEARCH & STATISTICS

SUBJECT: JANUARY 2020 WELFARE CASELOAD SUMMARY

The following is a comparison of the changes in the Division of Welfare and Supportive Services' caseload:

PROGRAM	CHANGE FROM PRIOR MONTH	CHANGE FROM SAME MONTH ONE YEAR AGO	CHANGE SFY19 AVE/MO TO SFY20 AVE/MO
JANUARY 2020			
TANF CASH GRANT	3.92%	-8.11%	-7.74%
RECIPIENTS	777	(1,819)	(1,731)
JANUARY 2020			
OTHER MAGI/ACA MED ONLY	0.20%	-0.93%	-1.24%
RECIPIENTS. (PREVIOUSLY TANF MED)	559	(2,625)	(3,492)
JANUARY 2020			
PWC RECIPIENTS (Formally CHAP)	-0.12%	-2.25%	-1.95%
(Without Retro)	(290)	(5,684)	(4,973)
JANUARY 2020			
AGED CASES	0.24%	6.30%	4.54%
(Without Retro)	35	862	621
JANUARY 2020			
DISABLED CASES	-0.41%	-1.14%	-0.71%
(Without Retro)	(171)	(478)	(297)
JANUARY 2020			
MEDICAID ELIGIBLES	0.09%	-0.83%	-0.97%
(Without Retro)	580	(5,374)	(6,340)
JANUARY 2020			
NV CHECKUP	0.46%	-10.06%	-5.46%
RECIPIENTS	124	(3,007)	(1,556)
DECEMBER 2019			
SNAP	-0.58%	-3.09%	-1.97%
PERSONS	(2,432)	(13,209)	(8,429)

"Working for the Welfare of ALL Nevadans"



The following is a summary of caseload numbers for current month, last month and one year ago:

MONTH	TANF GRANI RECIPS	% CHANGE	SNAP PART PERSONS	% CHANGE	MED ELIGIBLES W/O RETRO	% CHANGE	NV CHECKUP RECIPS	% CHANGE
January 19	22,422	0.00%	425,264	0.00%	650,494	0.00%	29,890	0.00%
February	21,535	-3.96%	421,506	-0.88%	648,640	-0.29%	30,588	2.34%
March	20,778	-3.52%	418,397	-0.74%	648,272	-0.06%	29,854	-2.40%
April	20,966	0.90%	419,347	0.23%	649,630	0.21%	27,350	-8.39%
May	21,529	2.69%	418,308	-0.25%	648,627	-0.15%	26,917	-1.58%
June 19	20,278	-5.81%	419,602	0.31%	647,680	-0.15%	26,425	-1.83%
July 19	20,937	3.25%	420,743	0.27%	649,791	0.33%	26,523	0.37%
August	20,535	-1.92%	421,481	0.18%	649,574	-0.03%	27,255	2.76%
September	20,703	0.82%	421,015	-0.11%	649,328	-0.04%	26,126	-4.14%
October	21,479	3.75%	419,832	-0.28%	648,820	-0.08%	27,526	5.36%
November	20,351	-5.25%	416,996	-0.68%	644,326	-0.69%	27,494	-0.12%
December 19	19,826	-2.58%	414,564	-0.58%	644,540	0.03%	26,759	-2.67%
January 20	20,603	3.92%			645,120	0.09%	26,883	0.46%
Jan 19-Jan 20 Avg	20,919	-0.64%	419,755	-0.23%	648,065	-0.07%	27,661	-0.82%

CASELOAD HISTORIES (WITH GRAPHS)

STATE FISCAL YEAR 2020

FEBRUARY 17, 2020 CASELOAD MEETING

<u>PROGRAM</u>			<u>PAGE</u>
TANF NEON Household Statistics	& Expenditure	s (Aid Code TN)	1-2
TANF NEON Two Parent (One or E	Both Incapacita	ated) Household Statistics & Expenditures (Aid Code TN1)	3-4
TANF NEON Two Parent Househo	Id Statistics &	Expenditures (Aid Code TN2)	5-6
TANF (Child Only) Non-Needy Rel	ative Caregive	rs Household Statistics & Expenditures (Aid Code CON)	7-8
TANF (Child Only) Kinship Care Re	lative Caregive	ers Household Statistics & Expenditures (Aid Code COK)	9-10
TANF (Child Only) TANF Children	Household Sta	tistics & Expenditures (Aid Code COA)	11-12
TANF (Child Only) SSI Household S	Statistics & Exp	penditures (Aid Code COS)	13-14
TANF Temporary Household Stati	stics & Expend	itures (Aid Code TP)	15-16
TANF Loan Household Statistics &	Expenditures	(Aid Code TL)	17-18
TANF Self Sufficiency Grant House	ehold Statistics	s & Expenditures (Aid Code SG)	19-20
Adult Med (Previously TANF Med (Aid Codes TR, PM, CH, AM, SN, E		mptive Eligibility Statistics OBRA "5", AM1, CA, CH1, EM2, EM8)	21-21b
Total TANF Cash Statistics (Aid Co	des CON, COK,	, COA, COS, SG, TL, TN, TN1, TN2, TP)	22-23
Total TANF Cash and Medicaid Sta	atistics (All Aid GRAPHS:	Codes) TANF Recipients Percentage Change SFY11 Average - SFY20YTD Average & January 2019 - January 2020 TANF Recipients (Bar Graph) SFY11 - SFY20YTD - January 2020 TANF Recipients (Area Graph) SFY11 - SFY20YTD - January 2020 Adult Med & ACA (Previously TANF Med) SFY11 - SFY20YTD - January 2020	24-24d
PWC (Aid Code CH)	GRAPH:	PWC (Formerly CHAP) Recipients SFY11 - SFY20YTD - January 2020	25-25a

CASELOAD HISTORIES (WITH GRAPHS)

STATE FISCAL YEAR 2020

FEBRUARY 17, 2020 CASELOAD MEETING

PROGRAM Aged (Aid Codes EM1, IN1, SI1, PK1, AD1, SU1, WB1, GC1, SS1, WS1) GRAPH: Aged Recipients SFY11 - SFY20YTD - January 2020	PAGE 26-26a
Blind (Aid Codes EM3, IN3, SI3, PK3, AD3, WW3, WS3, SU3, KB3, WB3, GC3, SS3)	27
Disabled (Aid Codes EM9, IN9, SI9, PK9, AD9, WW9, WS9, SU9, KB9, WB9, GC9, SS9) GRAPH: Blind/Disabled Recipients SFY11 - SFY20YTD - January 2020	28-28a
MAABD (Total of Aged, Blind & Disabled)	29
HCBW (DWSS & DHCFP) (Aid Codes, AL1, HC1, HD1, HG1, HR1, HD3, HG3, HR3, HD9, HR9)	30
QMB (Aid Codes QM1, QM3, QM9)	31
SLMB with QI (Aid codes SL1, QI1, SL3, QI3, SL9, QI9) GRAPH: QMB & SLMB RECIPIENTS SFY11 - SFY20YTD - January 2020	32-32a
HIWA (Aid Code WY9)	33
County Match (Aid Codes CM1, CM3, CM9) GRAPH: County Match Recipients SFY11 - SFY20YTD - January 2020	34-34a
Child Welfare GRAPH: Child Welfare Recipients SFY11 - SFY20YTD - January 2020	35-35a
Supplemental Nutrition Assistance Program (SNAP) GRAPHS: SNAP RECIPIENTS SFY11 - SFY20YTD - December 2019 SNAP Participating Cases SFY11 - SFY20YTD - December 2019	36-36b
Checkup (Aid Code NC) GRAPHS: Checkup Recipients SFY11 - SFY20YTD - January 2020	37-37a
TANF, SNAP, Medicaid Recipients and Unemployment Comparison SFY11 - SFY20YTD - January 2020 Graph	38

WORKING FOR THE WELFARE OF ALL NEVADANS

TANF CASH (NEON) CASELOAD HISTORY AID CODE: TN STATE FISCAL YEAR 2020

	(1) (2)	(3) (4) GROSS GRANTS GROSS GRANT PAID WITH PUBLIC PAID WITHOU HOUSING PUBLIC HOUSE									(5)				(6)				(7)				(8)		
		PAID V	VITH I	PUBLIC			PAID WIT	THOUT			TOTAL GRANTS				GRAI CANCELL WITH PU HOUS	ATIONS			GRA CANCELL WITHOUT HOUS	ATIONS PUBLIC			TOTAL C CANCELL		
MONTH	CA	E ADU	LT	CHILD	RECIP	CASE	ADULT	CHILD	RECIP	CASE	ADULT	CHILD	RECIP	CASE	ADULT	CHILD	RECIP	CASE	ADULT	CHILD	RECIP	CASE	ADULT	CHILD	RECIP
Jul 19	3	75	374	818	1,192	3,503	3,518	6,230	9,748	3,878	3,892	7,048	10,940	0	0	0	0	0	0	0	0	0	0	0	0
Aug	3	52	352	785	1,137	3,421	3,447	6,087	9,534	3,773	3,799	6,872	10,671	0	0	0	0	0	0	0	0	0	0	0	0
Sep	3	52	349	754	1,103	3,436	3,447	6,133	9,580	3,788	3,796	6,887	10,683	0	0	0	0	0	0	0	0	0	0	0	0
Oct	3	55	357	761	1,118	3,571	3,594	6,413	10,007	3,926	3,951	7,174	11,125	0	0	0	0	0	0	0	0	0	0	0	0
Nov	3	29	327	712	1,039	3,370	3,393	6,069	9,462	3,699	3,720	6,781	10,501	0	0	0	0	0	0	0	0	0	0	0	0
Dec	3	08	310	674	984	3,216	3,246	5,746	8,992	3,524	3,556	6,420	9,976	0	0	0	0	0	0	0	0	0	0	0	0
Jan 20	3	23	324	709	1,033	3,393	3,430	6,052	9,482	3,716	3,754	6,761	10,515	0	0	0	0	0	0	0	0	0	0	0	0
Feb																									
Mar																									
Apr																									
May																									
Jun																									
SFY20 TOTAL	2,3	94 2,	393	5,213	7,606	23,910	24,075	42,730	66,805	26,304	26,468	47,943	74,411	0	0	0	0	0	0	0	0	0	0	0	0
SFY20 AVG	3	42	342	745	1,087	3,416	3,439	6,104	9,544	3,758	3,781	6,849	10,630	0	0	0	0	0	0	0	0	0	0	0	0

		(9)				(10)				(11)			(12)
		NET GRAN WITH P HOUS	UBLIC			NET GRAN WITHOUT HOUS	PUBLIC			NET GRAN	TS PAID		AVG FAM
MONTH	CASE	ADULT	CHILD	RECIP	CASE	ADULT	CHILD	RECIP	CASE	ADULT	CHILD	RECIP	SIZE
Jul 19	375	374	818	1,192	3,503	3,518	6,230	9,748	3,878	3,892	7,048	10,940	2.82
Aug	352	352	785	1,137	3,421	3,447	6,087	9,534	3,773	3,799	6,872	10,671	2.83
Sep	352	349	754	1,103	3,436	3,447	6,133	9,580	3,788	3,796	6,887	10,683	2.82
Oct	355	357	761	1,118	3,571	3,594	6,413	10,007	3,926	3,951	7,174	11,125	2.83
Nov	329	327	712	1,039	3,370	3,393	6,069	9,462	3,699	3,720	6,781	10,501	2.84
Dec	308	310	674	984	3,216	3,246	5,746	8,992	3,524	3,556	6,420	9,976	2.83
Jan 20	323	324	709	1,033	3,393	3,430	6,052	9,482	3,716	3,754	6,761	10,515	2.83
Feb													
Mar													
Apr													
May													
Jun													
SFY20 TOTAL	2,394	2,393	5,213	7,606	23,910	24,075	42,730	66,805	26,304	26,468	47,943	74,411	
SFY20 AVG	342	342	745	1,087	3,416	3,439	6,104	9,544	3,758	3,781	6,849	10,630	2.83

NOTE: ALL NON-CASH AID CODE PAYMENTS ARE ADDED TO COLUMN # 4 & 7.

SOURCES: K:\BUDGET\R&S\Caseload by Aid Code\DWSS Secondary

TANF CASH (NEON) CASELOAD HISTORY AID CODE: TN STATE FISCAL YEAR 2020

	(13)	(14)	(15)	(16)	(17)	(18)	(19)	(20)	(21)	(22)	(23)	(24)	(25)
	GROSS TOTAL	GROSS TOTAL	GROSS	TOTAL	TOTAL		NET TOTAL	NET TOTAL	NET	AVG	AVG	AVG	AVG
	GRANTS PAID	GRANTS PAID	TOTAL	CANCELLATIONS	CANCELLATIONS		GRANTS PAID	GRANTS PAID	TOTAL	GRANT	GRANT	GRANT	GRANT
	WITH PUBLIC	WITHOUT PUBLIC	GRANTS	WITH	WITHOUT	TOTAL	WITH PUBLIC	WITHOUT PUBLIC	GRANTS	PER RECIP	PER RECIP	PER	PER
MONTH	HOUSING	HOUSING	PAID	PUBLIC HOUSING	PUBLIC HOUSING	CANCELLATIONS	HOUSING	HOUSING	PAID	WITH PH	W/O PH	RECIP	FAMILY
Jul 19	\$101,624.00	\$948,949.00	\$1,050,573.00	\$0.00	\$0.00	\$0.00	\$101,624.00	\$948,949.00	\$1,050,573.00	\$85.26	\$97.35	\$96.03	\$270.91
Aug	\$98,541.00	\$959,441.00	\$1,057,982.00	\$0.00	\$0.00	\$0.00	\$98,541.00	\$959,441.00	\$1,057,982.00	\$86.67	\$100.63	\$99.15	\$280.41
Sep	\$93,814.00	\$973,475.00	\$1,067,289.00	\$0.00	\$0.00	\$0.00	\$93,814.00	\$973,475.00	\$1,067,289.00	\$85.05	\$101.62	\$99.91	\$281.76
Oct	\$92,361.00	\$979,344.00	\$1,071,705.00	\$0.00	\$0.00	\$0.00	\$92,361.00	\$979,344.00	\$1,071,705.00	\$82.61	\$97.87	\$96.33	\$272.98
Nov	\$89,256.00	\$950,682.00	\$1,039,938.00	\$0.00	\$0.00	\$0.00	\$89,256.00	\$950,682.00	\$1,039,938.00	\$85.91	\$100.47	\$99.03	\$281.14
Dec	\$84,702.00	\$920,387.00	\$1,005,089.00	\$0.00	\$0.00	\$0.00	\$84,702.00	\$920,387.00	\$1,005,089.00	\$86.08	\$102.36	\$100.75	\$285.21
Jan 20	\$84,494.00	\$927,718.00	\$1,012,212.00	\$0.00	\$0.00	\$0.00	\$84,494.00	\$927,718.00	\$1,012,212.00	\$81.79	\$97.84	\$96.26	\$272.39
Feb													
Mar													
Apr													
May													
Jun													
SFY20 TOTAL	\$644,792.00	\$6,659,996.00	\$7,304,788.00	\$0.00	\$0.00	\$0.00	\$644,792.00	\$6,659,996.00	\$7,304,788.00	\$593.37	\$698.13	\$687.46	\$1,944.79
SFY20 AVG	\$92,113.14	\$951,428.00	\$1,043,541.14	\$0.00	\$0.00	\$0.00	\$92,113.14	\$951,428.00	\$1,043,541.14	\$84.77	\$99.73	\$98.21	\$277.83

NOTE: ALL NON-CASH AID CODE PAYMENTS ARE ADDED TO COLUMN # 4 & 7 & 14.

SOURCES: AFR18A FOR CASES, RECIPIENTS & EXPENDITURES. AFR10A FOR CANCELLATIONS.

-2-

TANF CASH (NEON) CASELOAD HISTORY AID CODE: TN1 STATE FISCAL YEAR 2020

	(1) (2)		(3)				(4)				(5)				(6)				(7)				(8)		
		I	GROSS G PAID WITH HOUS	I PUBLIC			GROSS G PAID WI PUBLIC H	THOUT			TOTAL GRANTS				GRA CANCELL WITH P HOUS	ATIONS UBLIC			GRA CANCELL WITHOUT HOUS	ATIONS PUBLIC			TOTAL (CANCELL		
MONTH		CASE	ADULT	CHILD	RECIP	CASE	ADULT	CHILD	RECIP	CASE	ADULT	CHILD	RECIP	CASE	ADULT	CHILD	RECIP	CASE	ADULT	CHILD	RECIP	CASE	ADULT	CHILD	RECIP
Jul 19		2	3	5	8	31	59	66	125	33	62	71	133	0	0	0	0	0	0	0	0	0	0	0	0
Aug		1	1	3	4	30	58	51	109	31	59	54	113	0	0	0	0	0	0	0	0	0	0	0	0
Sep		2	4	3	7	32	61	65	126	34	65	68	133	0	0	0	0	0	0	0	0	0	0	0	0
Oct		2	4	3	7	32	63	55	118	34	67	58	125	0	0	0	0	0	0	0	0	0	0	0	0
Nov		1	2	2	4	22	44	33	77	23	46	35	81	0	0	0	0	0	0	0	0	0	0	0	0
Dec		1	2	2	4	18	36	33	69	19	38	35	73	0	0	0	0	0	0	0	0	0	0	0	0
Jan 20		1	2	2	4	17	36	33	69	18	38	35	73	0	0	0	0	0	0	0	0	0	0	0	0
Feb																									
Mar																									
Apr																									
May																									
Jun																									
SFY20 TOTAL		10	18	20	38	182	357	336	693	192	375	356	731	0	0	0	0	0	0	0	0	0	0	0	0
SFY20 AVG		1	3	3	5	26	51	48	99	27	54	51	104	0	0	0	0	0	0	0	0	0	0	0	0

	_		(9)				(10)				(11)			(12)
		NET GRANTS PAID WITH PUBLIC HOUSING 2 3 5 1 1 3 2 4 3 2 4 3 1 2 2 1 2 2 1 2 2					WITHOUT	PUBLIC			NET GRAN	TS PAID		AVG FAM
MONTH		NET GRANTS PAID WITH PUBLIC HOUSING 2 3 5 1 1 3 2 4 3 2 4 3 1 2 2 1 2 2 1 2 2 1 2 2				CASE	ADULT	CHILD	RECIP	CASE	ADULT	CHILD	RECIP	SIZE
Jul 19		2	3	5	8	31	59	66	125	33	62	71	133	4.03
Aug		1	1	3	4	30	58	51	109	31	59	54	113	3.65
Sep		2	4	3	7	32	61	65	126	34	65	68	133	3.91
Oct		2	4	3	7	32	63	55	118	34	67	58	125	3.68
Nov		1	2	2	4	22	44	33	77	23	46	35	81	3.52
Dec		1	2	2	4	18	36	33	69	19	3.84			
Jan 20		1	2	2	4	17	36	33	69	18	38	35	73	4.06
Feb														
Mar														
Apr														
May														
Jun														
SFY20 TOTAL		10	NET GRANTS PAID WITH PUBLIC HOUSING NET GRANTS PAID WITHOUT PUBLIC HOUSING CASE ADULT CHILD RECIP CASE 2 3 5 8 31 59 66 125 1 1 3 4 30 58 51 109 2 4 3 7 32 63 55 118 1 2 2 4 18 36 33 69 1 2 2 4 17 36 33 69						192	375	356	731		
SFY20 AVG		1	3	3	5	26	51	48	99	27	54	51	104	3.81

NOTE: ALL NON-CASH AID CODE PAYMENTS ARE ADDED TO COLUMN # 4 & 7.

SOURCES: K:\BUDGET\R&S\Caseload by Aid Code\DWSS Secondary

TANF CASH (NEON) CASELOAD HISTORY AID CODE: TN1 STATE FISCAL YEAR 2020

	(13)	(14)	(15)	(16)	(17)	(18)	(19)	(20)	(21)	(22)	(23)	(24)	(25)
	GROSS TOTAL	GROSS TOTAL	GROSS	TOTAL	TOTAL		NET TOTAL	NET TOTAL	NET	AVG	AVG	AVG	AVG
	GRANTS PAID	GRANTS PAID	TOTAL	CANCELLATIONS	CANCELLATIONS		GRANTS PAID	GRANTS PAID	TOTAL	GRANT	GRANT	GRANT	GRANT
	WITH PUBLIC	WITHOUT PUBLIC	GRANTS	WITH	WITHOUT	TOTAL	WITH PUBLIC	WITHOUT PUBLIC	GRANTS	PER RECIP	PER RECIP	PER	PER
MONTH	HOUSING	HOUSING	PAID	PUBLIC HOUSING	PUBLIC HOUSING	CANCELLATIONS	HOUSING	HOUSING	PAID	WITH PH	W/O PH	RECIP	FAMILY
Jul 19	\$828.00	\$8,960.00	\$9,788.00	\$0.00	\$0.00	\$0.00	\$828.00	\$8,960.00	\$9,788.00	\$103.50	\$71.68	\$73.59	\$296.61
Aug	\$452.00	\$7,599.00	\$8,051.00	\$0.00	\$0.00	\$0.00	\$452.00	\$7,599.00	\$8,051.00	\$113.00	\$69.72	\$71.25	\$259.71
Sep	\$439.00	\$9,264.00	\$9,703.00	\$0.00	\$0.00	\$0.00	\$439.00	\$9,264.00	\$9,703.00	\$62.71	\$73.52	\$72.95	\$285.38
Oct	\$762.00	\$9,015.00	\$9,777.00	\$0.00	\$0.00	\$0.00	\$762.00	\$9,015.00	\$9,777.00	\$108.86	\$76.40	\$78.22	\$287.56
Nov	\$376.00	\$5,960.00	\$6,336.00	\$0.00	\$0.00	\$0.00	\$376.00	\$5,960.00	\$6,336.00	\$94.00	\$77.40	\$78.22	\$275.48
Dec	\$376.00	\$4,963.00	\$5,339.00	\$0.00	\$0.00	\$0.00	\$376.00	\$4,963.00	\$5,339.00	\$94.00	\$71.93	\$73.14	\$281.00
Jan 20	\$376.00	\$6,031.00	\$6,407.00	\$0.00	\$0.00	\$0.00	\$376.00	\$6,031.00	\$6,407.00	\$94.00	\$87.41	\$87.77	\$355.94
Feb													
Mar													
Apr													
May													
Jun													
SFY20 TOTAL	\$3,609.00	\$51,792.00	\$55,401.00	\$0.00	\$0.00	\$0.00	\$3,609.00	\$51,792.00	\$55,401.00	\$670.07	\$528.05	\$535.14	\$2,041.68
SFY20 AVG	\$515.57	\$7,398.86	\$7,914.43	\$0.00	\$0.00	\$0.00	\$515.57	\$7,398.86	\$7,914.43	\$95.72	\$75.44	\$76.45	\$291.67

NOTE: ALL NON-CASH AID CODE PAYMENTS ARE ADDED TO COLUMN # 4 & 7 & 14.

SOURCES: AFR18A FOR CASES, RECIPIENTS & EXPENDITURES. AFR10A FOR CANCELLATIONS.

-4-

TANF CASH (NEON) CASELOAD HISTORY AID CODE: TN2 STATE FISCAL YEAR 2020

	(1)(2)		(3)				(4)				(5)				(6)		1		(7)				(8)		
		J	GROSS G PAID WITH HOUS	PUBLIC			GROSS G PAID WI PUBLIC H	THOUT			TOTAL GRANTS				GRAI CANCELL WITH PU HOUS	ATIONS JBLIC			GRA CANCELL WITHOUT HOUS	ATIONS			TOTAL G CANCELL		
MONTH		CASE	ADULT	CHILD	RECIP	CASE	ADULT	CHILD	RECIP	CASE	ADULT	CHILD	RECIP	CASE	ADULT	CHILD	RECIP	CASE	ADULT	CHILD	RECIP	CASE	ADULT	CHILD	RECIP
Jul 19		21	42	63	105	568	1,119	1,312	2,431	589	1,161	1,375	2,536	0	0	0	0	0	0	0	0	0	0	0	0
Aug		19						2,416	581	1,148	1,362	2,510	0	0	0	0	0	0	0	0	0	0	0	0	
Sep		21	41	54	95	596	1,171	1,411	2,582	617	1,212	1,465	2,677	0	0	0	0	0	0	0	0	0	0	0	0
Oct		21	42	57	99	620	1,218	1,494	2,712	641	1,260	1,551	2,811	0	0	0	0	0	0	0	0	0	0	0	0
Nov		14	28	34	62	99 620 1,218 1,494				591	1,171	1,410	2,581	0	0	0	0	0	0	0	0	0	0	0	0
Dec		16	32	40	72	595	1,177	1,421	2,598	611	1,209	1,461	2,670	0	0	0	0	0	0	0	0	0	0	0	0
Jan 20		17	34	48	82	681	1,213	1,486	2,699	698	1,247	1,534	2,781	0	0	0	0	0	0	0	0	0	0	0	0
Feb																									
Mar																									
Apr																									
May																									
Jun																									
SFY20 TOTAI	2	129	257	352	609	4,199	8,151	9,806	17,957	4,328	8,408	10,158	18,566	0	0	0	0	0	0	0	0	0	0	0	0
SFY20 AVG		18	37	50	87	600	1,164	1,401	2,565	618	1,201	1,451	2,652	0	0	0	0	0	0	0	0	0	0	0	0

		(9)				(10)				(11)			(12)
		NET GRAN WITH P HOUS	UBLIC			NET GRAN WITHOUT HOUS	PUBLIC			NET GRAN	TS PAID		AVG FAM
MONTH	CASE	ADULT	CHILD	RECIP	CASE	ADULT	CHILD	RECIP	CASE	ADULT	CHILD	RECIP	SIZE
Jul 19	21	42	63	105	568	1,119	1,312	2,431	589	1,161	1,375	2,536	4.31
Aug	19	38	56	94	562	1,110	1,306	2,416	581	1,148	1,362	2,510	4.32
Sep	21	41	54	95	596	1,171	1,411	2,582	617	1,212	1,465	2,677	4.34
Oct	21	42	57	99	620	1,218	1,494	2,712	641	1,260	1,551	2,811	4.39
Nov	14	28	34	62	577	1,143	1,376	2,519	591	1,171	1,410	2,581	4.37
Dec	16	32	40	72	595	1,177	1,421	2,598	611	1,209	1,461	2,670	4.37
Jan 20	17	34	48	82	681	1,213	1,486	2,699	698	1,247	1,534	2,781	3.98
Feb													
Mar													
Apr													
May													
Jun													
SFY20 TOTAL	129	257	352	609	4,199	8,151	9,806	17,957	4,328	8,408	10,158	18,566	
SFY20 AVG	19	38	53	87	600	1,164	1,401	2,565	618	1,201	1,451	2,652	4.30

NOTE: ALL NON-CASH AID CODE PAYMENTS ARE ADDED TO COLUMN # 4 & 7.

SOURCES: K:\BUDGET\R&S\Caseload by Aid Code\DWSS Secondary

TANF CASH (NEON) CASELOAD HISTORY AID CODE: TN2 STATE FISCAL YEAR 2020

	(13)	(14)	(15)	(16)	(17)	(18)	(19)	(20)	(21)	(22)	(23)	(24)	(25)
	GROSS TOTAL	GROSS TOTAL	GROSS	TOTAL	TOTAL		NET TOTAL	NET TOTAL	NET	AVG	AVG	AVG	AVG
	GRANTS PAID	GRANTS PAID	TOTAL	CANCELLATIONS	CANCELLATIONS		GRANTS PAID	GRANTS PAID	TOTAL	GRANT	GRANT	GRANT	GRANT
	WITH PUBLIC	WITHOUT PUBLIC	GRANTS	WITH	WITHOUT	TOTAL	WITH PUBLIC	WITHOUT PUBLIC	GRANTS	PER RECIP	PER RECIP	PER	PER
MONTH	HOUSING	HOUSING	PAID	PUBLIC HOUSING	PUBLIC HOUSING	CANCELLATIONS	HOUSING	HOUSING	PAID	WITH PH	W/O PH	RECIP	FAMILY
Jul 19	\$7,046.00	\$162,749.00	\$169,795.00	\$0.00	\$0.00	\$0.00	\$7,046.00	\$162,749.00	\$169,795.00	\$67.10	\$66.95	\$66.95	\$288.28
Aug	\$5,698.00	\$169,851.00	\$175,549.00	\$0.00	\$0.00	\$0.00	\$5,698.00	\$169,851.00	\$175,549.00	\$60.62	\$70.30	\$69.94	\$302.15
Sep	\$6,623.00	\$178,209.00	\$184,832.00	\$0.00	\$0.00	\$0.00	\$6,623.00	\$178,209.00	\$184,832.00	\$69.72	\$69.02	\$69.04	\$299.57
Oct	\$6,315.00	\$183,707.00	\$190,022.00	\$0.00	\$0.00	\$0.00	\$6,315.00	\$183,707.00	\$190,022.00	\$63.79	\$67.74	\$67.60	\$296.45
Nov	\$4,084.00	\$172,763.00	\$176,847.00	\$0.00	\$0.00	\$0.00	\$4,084.00	\$172,763.00	\$176,847.00	\$65.87	\$68.58	\$68.52	\$299.23
Dec	\$4,869.00	\$178,061.00	\$182,930.00	\$0.00	\$0.00	\$0.00	\$4,869.00	\$178,061.00	\$182,930.00	\$67.63	\$68.54	\$68.51	\$299.39
Jan 20	\$3,973.00	\$175,458.00	\$179,431.00	\$0.00	\$0.00	\$0.00	\$3,973.00	\$175,458.00	\$179,431.00	\$48.45	\$65.01	\$64.52	\$257.06
Feb													
Mar													
Apr													
May													
Jun													
SFY20 TOTAL	\$38,608.00	\$1,220,798.00	\$1,259,406.00	\$0.00	\$0.00	\$0.00	\$38,608.00	\$1,220,798.00	\$1,259,406.00	\$443.17	\$476.14	\$475.09	\$2,042.13
SFY20 AVG	\$5,515.43	\$174,399.71	\$179,915.14	\$0.00	\$0.00	\$0.00	\$5,515.43	\$174,399.71	\$179,915.14	\$63.31	\$68.02	\$67.87	\$291.73

NOTE: ALL NON-CASH AID CODE PAYMENTS ARE ADDED TO COLUMN # 4 & 7 & 14.

SOURCES: AFR18A FOR CASES, RECIPIENTS & EXPENDITURES. AFR10A FOR CANCELLATIONS.

-6-

TANF CASH CHILDREN ONLY CASELOAD HISTORY AID CODE: CON STATE FISCAL YEAR 2020

	(1) (2)		(3)				(4)				(5)				(6)				(7)				(8)		[
]	GROSS G PAID WITH HOUS	I PUBLIC			GROSS G PAID WI PUBLIC H	THOUT			TOTAL GRANT				GRA CANCELL WITH P HOUS	ATIONS UBLIC			GRA CANCELL WITHOUT HOUS	ATIONS			TOTAL (CANCELL		
MONTH		CASE	ADULT	CHILD	RECIP	CASE	ADULT	CHILD	RECIP	CASE	ADULT	CHILD	RECIP	CASE	ADULT	CHILD	RECIP	CASE	ADULT	CHILD	RECIP	CASE	ADULT	CHILD	RECIP
Jul 19		323	4	496	500	1,503	10	2,434	2,444	1,826	14	2,930	2,944	0	0	0	0	0	0	0	0	0	0	0	0
Aug		313	3	472	475	1,521	22	2,468	2,490	1,834	25	2,940	2,965	0	0	0	0	0	0	0	0	0	0	0	0
Sep		313	5	467	472	1,521	30	2,476	2,506	1,834	35	2,943	2,978	0	0	0	0	0	0	0	0	0	0	0	0
Oct		332	9	504	513	1,588	42	2,580	2,622	1,920	51	3,084	3,135	0	0	0	0	0	0	0	0	0	0	0	0
Nov		320	7	479	486	1,533	49	2,464	2,513	1,853	56	2,943	2,999	0	0	0	0	0	0	0	0	0	0	0	0
Dec		308	7	463	470	1,486	47	2,403	2,450	1,794	54	2,866	2,920	0	0	0	0	0	0	0	0	0	0	0	0
Jan 20		307	8	454	462	1,534	59	2,502	2,561	1,841	67	2,956	3,023	0	0	0	0	0	0	0	0	0	0	0	0
Feb																									
Mar																									
Apr																									
May																									
Jun																									
SFY20 TOTAL		2,216	43	3,335	3,378	10,686	259	17,327	17,586	12,902	302	20,662	20,964	0	0	0	0	0	0	0	0	0	0	0	0
SFY20 AVG		317	6	476	483	1,527	37	2,475	2,512	1,843	43	2,952	2,995	0	0	0	0	0	0	0	0	0	0	0	0

		(9)				(10)				(11)			(12)
		NET GRAN WITH P HOUS	UBLIC			NET GRAN WITHOUT HOUS	PUBLIC			NET GRAN	TS PAID		AVG FAM
MONTH	CASE	ADULT	CHILD	RECIP	CASE	ADULT	CHILD	RECIP	CASE	ADULT	CHILD	RECIP	SIZE
Jul 19	323	4	496	500	1,503	10	2,434	2,444	1,826	14	2,930	2,944	1.61
Aug	313	3	472	475	1,521	22	2,468	2,490	1,834	25	2,940	2,965	1.62
Sep	313	5	467	472	1,521	30	2,476	2,506	1,834	35	2,943	2,978	1.62
Oct	332	9	504	513	1,588	42	2,580	2,622	1,920	51	3,084	3,135	1.63
Nov	320	7	479	486	1,533	49	2,464	2,513	1,853	56	2,943	2,999	1.62
Dec	308	7	463	470	1,486	47	2,403	2,450	1,794	54	2,866	2,920	1.63
Jan 20	307	8	454	462	1,534	59	2,502	2,561	1,841	67	2,956	3,023	1.64
Feb													
Mar													
Apr													
May													
Jun													
SFY20 TOTAL	2,216	43	3,335	3,378	10,686	259	17,327	17,586	12,902	302	20,662	20,964	
SFY20 AVG	317	6	476	483	1,527	37	2,475	2,512	1,843	43	2,952	2,995	1.62

NOTE: ALL NON-CASH AID CODE PAYMENTS ARE ADDED TO COLUMN # 4 & 7.

SOURCES: K:\BUDGET\R&S\Caseload by Aid Code\DWSS Secondary

TANF CASH CHILDREN ONLY CASELOAD HISTORY AID CODE: CON STATE FISCAL YEAR 2020

	(13)	(14)	(15)	(16)	(17)	(18)	(19)	(20)	(21)	(22)	(23)	(24)	(25)
	GROSS TOTAL	GROSS TOTAL	GROSS	TOTAL	TOTAL		NET TOTAL	NET TOTAL	NET	AVG	AVG	AVG	AVG
	GRANTS PAID	GRANTS PAID	TOTAL	CANCELLATIONS	CANCELLATIONS		GRANTS PAID	GRANTS PAID	TOTAL	GRANT	GRANT	GRANT	GRANT
	WITH PUBLIC	WITHOUT PUBLIC	GRANTS	WITH	WITHOUT	TOTAL	WITH PUBLIC	WITHOUT PUBLIC	GRANTS	PER RECIP	PER RECIP	PER	PER
MONTH	HOUSING	HOUSING	PAID	PUBLIC HOUSING	PUBLIC HOUSING	CANCELLATIONS	HOUSING	HOUSING	PAID	WITH PH	W/O PH	RECIP	FAMILY
Jul 19	\$137,430.00	\$639,041.00	\$776,471.00	\$0.00	\$0.00	\$0.00	\$137,430.00	\$639,041.00	\$776,471.00	\$274.86	\$261.47	\$263.75	\$425.23
Aug	\$133,582.00	\$652,058.00	\$785,640.00	\$0.00	\$0.00	\$0.00	\$133,582.00	\$652,058.00	\$785,640.00	\$281.23	\$261.87	\$264.97	\$428.38
Sep	\$131,634.00	\$655,960.00	\$787,594.00	\$0.00	\$0.00	\$0.00	\$131,634.00	\$655,960.00	\$787,594.00	\$278.89	\$261.76	\$264.47	\$429.44
Oct	\$137,038.00	\$668,642.00	\$805,680.00	\$0.00	\$0.00	\$0.00	\$137,038.00	\$668,642.00	\$805,680.00	\$267.13	\$255.01	\$257.00	\$419.63
Nov	\$136,398.00	\$656,772.00	\$793,170.00	\$0.00	\$0.00	\$0.00	\$136,398.00	\$656,772.00	\$793,170.00	\$280.65	\$261.35	\$264.48	\$428.05
Dec	\$131,597.00	\$651,198.00	\$782,795.00	\$0.00	\$0.00	\$0.00	\$131,597.00	\$651,198.00	\$782,795.00	\$279.99	\$265.80	\$268.08	\$436.34
Jan 20	\$129,227.00	\$657,063.00	\$786,290.00	\$0.00	\$0.00	\$0.00	\$129,227.00	\$657,063.00	\$786,290.00	\$279.71	\$256.57	\$260.10	\$427.10
Feb													
Mar													
Apr													
May													
Jun													
SFY20 TOTAL	\$936,906.00	\$4,580,734.00	\$5,517,640.00	\$0.00	\$0.00	\$0.00	\$936,906.00	\$4,580,734.00	\$5,517,640.00	\$1,942.46	\$1,823.82	\$1,842.85	\$2,994.16
SFY20 AVG	\$133,843.71	\$654,390.57	\$788,234.29	\$0.00	\$0.00	\$0.00	\$133,843.71	\$654,390.57	\$788,234.29	\$277.49	\$260.55	\$263.26	\$427.74

NOTE: ALL NON-CASH AID CODE PAYMENTS ARE ADDED TO COLUMN # 4 & 7 & 14.

SOURCES: AFR18A FOR CASES, RECIPIENTS & EXPENDITURES. AFR10A FOR CANCELLATIONS.

-8-

TANF CASH CHILDREN ONLY CASELOAD HISTORY AID CODE: COK STATE FISCAL YEAR 2020

	(1) (2)		(3)				(4)				(5)				(6)				(7)				(8)		
		1	GROSS G PAID WITH HOUS	I PUBLIC			GROSS G PAID WI PUBLIC H	THOUT			TOTAL GRANTS				GRA CANCELL WITH P HOUS	ATIONS			GRA CANCELI WITHOUT HOUS	ATIONS			TOTAL C CANCELL		
MONTH		CASE	ADULT	CHILD	RECIP	CASE	ADULT	CHILD	RECIP	CASE	ADULT	CHILD	RECIP	CASE	ADULT	CHILD	RECIP	CASE	ADULT	CHILD	RECIP	CASE	ADULT	CHILD	RECIP
Jul 19		22	0	36	36	159	6	288	294	181	6	324	330	0	0	0	0	0	0	0	0	0	0	0	0
Aug		22	0	37	37	161	5	293	298	183	5	330	335	0	0	0	0	0	0	0	0	0	0	0	0
Sep		22	2	35	37	154	7	275	282	176	9	310	319	0	0	0	0	0	0	0	0	0	0	0	0
Oct		21	0	33	33	160	8	283	291	181	8	316	324	0	0	0	0	0	0	0	0	0	0	0	0
Nov		21	0	33	33	163	11	285	296	184	11	318	329	0	0	0	0	0	0	0	0	0	0	0	0
Dec		22	0	35	35	156	10	273	283	178	10	308	318	0	0	0	0	0	0	0	0	0	0	0	0
Jan 20		22	2	33	35	165	10	286	296	187	12	319	331	0	0	0	0	0	0	0	0	0	0	0	0
Feb																									
Mar																									
Apr																									
May																									
Jun																									
SFY20 TOTAL		152	4	242	246	1,118	57	1,983	2,040	1,270	61	2,225	2,286	0	0	0	0	0	0	0	0	0	0	0	0
SFY20 AVG		22	1	35	35	160	8	283	291	181	9	318	327	0	0	0	0	0	0	0	0	0	0	0	0

		(9)				(10)				(11)			(12)
		NET GRAN WITH P HOUS	UBLIC			NET GRAN WITHOUT HOUS	PUBLIC			NET GRAN	TS PAID		AVG FAM
MONTH	CASE	ADULT	CHILD	RECIP	CASE	ADULT	CHILD	RECIP	CASE	ADULT	CHILD	RECIP	SIZE
Jul 19	22	0	36	36	159	6	288	294	181	6	324	330	1.82
Aug	22	0	37	37	161	5	293	298	183	5	330	335	1.83
Sep	22	2	35	37	154	7	275	282	176	9	310	319	1.81
Oct	21	0	33	33	160	8	283	291	181	8	316	324	1.79
Nov	21	0	33	33	163	11	285	296	184	11	318	329	1.79
Dec	22	0	35	35	156	10	273	283	178	10	308	318	1.79
Jan 20	22	2	33	35	165	10	286	296	187	12	319	331	1.77
Feb													
Mar													
Apr													
May													
Jun													
SFY20 TOTAL	152	4	242	246	1,118	57	1,983	2,040	1,270	61	2,225	2,286	
SFY20 AVG	22	1	35	35	160	8	283	291	181	9	318	327	1.80

NOTE: ALL NON-CASH AID CODE PAYMENTS ARE ADDED TO COLUMN # 4 & 7.

SOURCES: K:\BUDGET\R&S\Caseload by Aid Code\DWSS Secondary

TANF CASH CHILDREN ONLY CASELOAD HISTORY AID CODE: COK STATE FISCAL YEAR 2020

	(13)	(14)	(15)	(16)	(17)	(18)	(19)	(20)	(21)	(22)	(23)	(24)	(25)
	GROSS TOTAL	GROSS TOTAL	GROSS	TOTAL	TOTAL		NET TOTAL	NET TOTAL	NET	AVG	AVG	AVG	AVG
	GRANTS PAID	GRANTS PAID	TOTAL	CANCELLATIONS	CANCELLATIONS		GRANTS PAID	GRANTS PAID	TOTAL	GRANT	GRANT	GRANT	GRANT
	WITH PUBLIC	WITHOUT PUBLIC	GRANTS	WITH	WITHOUT	TOTAL	WITH PUBLIC	WITHOUT PUBLIC	GRANTS	PER RECIP	PER RECIP	PER	PER
MONTH	HOUSING	HOUSING	PAID	PUBLIC HOUSING	PUBLIC HOUSING	CANCELLATIONS	HOUSING	HOUSING	PAID	WITH PH	W/O PH	RECIP	FAMILY
Jul 19	\$15,742.00	\$124,938.00	\$140,680.00	\$0.00	\$0.00	\$0.00	\$15,742.00	\$124,938.00	\$140,680.00	\$437.28	\$424.96	\$426.30	\$777.24
Aug	\$15,957.00	\$124,799.00	\$140,756.00	\$0.00	\$0.00	\$0.00	\$15,957.00	\$124,799.00	\$140,756.00	\$431.27	\$418.79	\$420.17	\$769.16
Sep	\$16,277.00	\$122,492.00	\$138,769.00	\$0.00	\$0.00	\$0.00	\$16,277.00	\$122,492.00	\$138,769.00	\$439.92	\$434.37	\$435.01	\$788.46
Oct	\$14,103.00	\$125,120.00	\$139,223.00	\$0.00	\$0.00	\$0.00	\$14,103.00	\$125,120.00	\$139,223.00	\$427.36	\$429.97	\$429.70	\$769.19
Nov	\$14,566.00	\$125,489.00	\$140,055.00	\$0.00	\$0.00	\$0.00	\$14,566.00	\$125,489.00	\$140,055.00	\$441.39	\$423.95	\$425.70	\$761.17
Dec	\$15,492.00	\$121,028.00	\$136,520.00	\$0.00	\$0.00	\$0.00	\$15,492.00	\$121,028.00	\$136,520.00	\$442.63	\$427.66	\$429.31	\$766.97
Jan 20	\$15,492.00	\$125,225.00	\$140,717.00	\$0.00	\$0.00	\$0.00	\$15,492.00	\$125,225.00	\$140,717.00	\$442.63	\$423.06	\$425.13	\$752.50
Feb													
Mar													
Apr													
May													
Jun													
SFY20 TOTAL	\$107,629.00	\$869,091.00	\$976,720.00	\$0.00	\$0.00	\$0.00	\$107,629.00	\$869,091.00	\$976,720.00	\$3,062.48	\$2,982.75	\$2,991.32	\$5,384.68
SFY20 AVG	\$15,375.57	\$124,155.86	\$139,531.43	\$0.00	\$0.00	\$0.00	\$15,375.57	\$124,155.86	\$139,531.43	\$437.50	\$426.11	\$427.33	\$769.24

NOTE: ALL NON-CASH AID CODE PAYMENTS ARE ADDED TO COLUMN # 4 & 7 & 14.

SOURCES: AFR18A FOR CASES, RECIPIENTS & EXPENDITURES. AFR10A FOR CANCELLATIONS.

-10-

TANF CASH CHILDREN ONLY CASELOAD HISTORY AID CODE: COA STATE FISCAL YEAR 2020

	(1) (2)		(3)				(4)				(5)				(6)				(7)				(8)		
		J	GROSS G PAID WITH HOUS	PUBLIC			GROSS G PAID WI PUBLIC H	THOUT			TOTAL GRANTS				GRAI CANCELL WITH PU HOUS	ATIONS JBLIC			GRA CANCELL WITHOUT HOUS	ATIONS PUBLIC			TOTAL C CANCELL		
MONTH		CASE	ADULT	CHILD	RECIP	CASE	ADULT	CHILD	RECIP	CASE	ADULT	CHILD	RECIP	CASE	ADULT	CHILD	RECIP	CASE	ADULT	CHILD	RECIP	CASE	ADULT	CHILD	RECIP
Jul 19		32	0	79	79	891	9	2,293	2,302	923	9	2,372	2,381	0	0	0	0	0	0	0	0	0	0	0	0
Aug		30	0	77	77	860	15	2,231	2,246	890	15	2,308	2,323	0	0	0	0	0	0	0	0	0	0	0	0
Sep		29	1	71	72	838	19	2,174	2,193	867	20	2,245	2,265	0	0	0	0	0	0	0	0	0	0	0	0
Oct		30	1	73	74	841	21	2,188	2,209	871	22	2,261	2,283	0	0	0	0	0	0	0	0	0	0	0	0
Nov		32	3	77	80	822	26	2,121	2,147	854	29	2,198	2,227	0	0	0	0	0	0	0	0	0	0	0	0
Dec		29	4	73	77	829	36	2,134	2,170	858	40	2,207	2,247	0	0	0	0	0	0	0	0	0	0	0	0
Jan 20		31	6	77	83	839	39	2,138	2,177	870	45	2,215	2,260	0	0	0	0	0	0	0	0	0	0	0	0
Feb																									
Mar																									
Apr																									
May																									
Jun																									
SFY20 TOTAL		213	15	527	542	5,920	165	15,279	15,444	6,133	180	15,806	15,986	0	0	0	0	0	0	0	0	0	0	0	0
SFY20 AVG		30	2	75	77	846	24	2,183	2,206	876	26	2,258	2,284	0	0	0	0	0	0	0	0	0	0	0	0

	_		(9)				(10)				(11)			(12)
			NET GRAN WITH PI HOUS	UBLIC			NET GRAN WITHOUT HOUS	PUBLIC			NET GRAN	TS PAID		AVG FAM
MONTH		CASE	ADULT	CHILD	RECIP	CASE	ADULT	CHILD	RECIP	CASE	ADULT	CHILD	RECIP	SIZE
Jul 19		32	0	79	79	891	9	2,293	2,302	923	9	2,372	2,381	2.58
Aug		30	0	77	77	860	15	2,231	2,246	890	15	2,308	2,323	2.61
Sep		29	1	71	72	838	19	2,174	2,193	867	20	2,245	2,265	2.61
Oct		30	1	73	74	841	21	2,188	2,209	871	22	2,261	2,283	2.62
Nov		32	3	77	80	822	26	2,121	2,147	854	29	2,198	2,227	2.61
Dec		29	4	73	77	829	36	2,134	2,170	858	40	2,207	2,247	2.62
Jan 20		31	6	77	83	839	39	2,138	2,177	870	45	2,215	2,260	2.60
Feb														
Mar														
Apr														
May														
Jun														
SFY20 TOTAL		213	15	527	542	5,920	165	15,279	15,444	6,133	180	15,806	15,986	
SFY20 AVG		30	2	75	77	846	24	2,183	2,206	876	26	2,258	2,284	2.61

NOTE: ALL NON-CASH AID CODE PAYMENTS ARE ADDED TO COLUMN # 4 & 7.

SOURCES: K:\BUDGET\R&S\Caseload by Aid Code\DWSS Secondary

TANF CASH CHILDREN ONLY CASELOAD HISTORY AID CODE: COA STATE FISCAL YEAR 2020

	(13)	(14)	(15)	(16)	(17)	(18)	(19)	(20)	(21)	(22)	(23)	(24)	(25)
	GROSS TOTAL	GROSS TOTAL	GROSS	TOTAL	TOTAL		NET TOTAL	NET TOTAL	NET	AVG	AVG	AVG	AVG
	GRANTS PAID	GRANTS PAID	TOTAL	CANCELLATIONS	CANCELLATIONS		GRANTS PAID	GRANTS PAID	TOTAL	GRANT	GRANT	GRANT	GRANT
	WITH PUBLIC	WITHOUT PUBLIC	GRANTS	WITH	WITHOUT	TOTAL	WITH PUBLIC	WITHOUT PUBLIC	GRANTS	PER RECIP	PER RECIP	PER	PER
MONTH	HOUSING	HOUSING	PAID	PUBLIC HOUSING	PUBLIC HOUSING	CANCELLATIONS	HOUSING	HOUSING	PAID	WITH PH	W/O PH	RECIP	FAMILY
Jul 19	\$8,540.00	\$292,514.00	\$301,054.00	\$0.00	\$0.00	\$0.00	\$8,540.00	\$292,514.00	\$301,054.00	\$108.10	\$127.07	\$126.44	\$326.17
Aug	\$8,221.00	\$283,102.00	\$291,323.00	\$0.00	\$0.00	\$0.00	\$8,221.00	\$283,102.00	\$291,323.00	\$106.77	\$126.05	\$125.41	\$327.33
Sep	\$7,712.00	\$280,883.00	\$288,595.00	\$0.00	\$0.00	\$0.00	\$7,712.00	\$280,883.00	\$288,595.00	\$107.11	\$128.08	\$127.42	\$332.87
Oct	\$8,032.00	\$275,685.00	\$283,717.00	\$0.00	\$0.00	\$0.00	\$8,032.00	\$275,685.00	\$283,717.00	\$108.54	\$124.80	\$124.27	\$325.74
Nov	\$8,688.00	\$272,063.00	\$280,751.00	\$0.00	\$0.00	\$0.00	\$8,688.00	\$272,063.00	\$280,751.00	\$108.60	\$126.72	\$126.07	\$328.75
Dec	\$8,238.00	\$274,220.00	\$282,458.00	\$0.00	\$0.00	\$0.00	\$8,238.00	\$274,220.00	\$282,458.00	\$106.99	\$126.37	\$125.70	\$329.21
Jan 20	\$8,614.00	\$273,205.00	\$281,819.00	\$0.00	\$0.00	\$0.00	\$8,614.00	\$273,205.00	\$281,819.00	\$103.78	\$125.50	\$124.70	\$323.93
Feb													
Mar													
Apr													
May													
Jun													
SFY20 TOTAL	\$58,045.00	\$1,951,672.00	\$2,009,717.00	\$0.00	\$0.00	\$0.00	\$58,045.00	\$1,951,672.00	\$2,009,717.00	\$749.89	\$884.58	\$880.01	\$2,293.98
SFY20 AVG	\$8,292.14	\$278,810.29	\$287,102.43	\$0.00	\$0.00	\$0.00	\$8,292.14	\$278,810.29	\$287,102.43	\$107.13	\$126.37	\$125.72	\$327.71

NOTE: ALL NON-CASH AID CODE PAYMENTS ARE ADDED TO COLUMN # 4 & 7 & 14.

SOURCES: AFR18A FOR CASES, RECIPIENTS & EXPENDITURES. AFR10A FOR CANCELLATIONS.

-12-

TANF CASH CHILD ONLY SSI CASELOAD HISTORY AID CODE: COS STATE FISCAL YEAR 2020

	(1) (2)	(3)				(4)				(5)				(6)				(7)				(8)		
		GROSS G PAID WITH HOUS	I PUBLIC			GROSS G PAID WI PUBLIC H	THOUT			TOTAL GRANTS				GRA CANCELL WITH P HOUS	ATIONS UBLIC			GRA CANCELI WITHOUT HOUS	ATIONS			TOTAL C CANCELL		
MONTH	CASE	ADULT	CHILD	RECIP	CASE	ADULT	CHILD	RECIP	CASE	ADULT	CHILD	RECIP	CASE	ADULT	CHILD	RECIP	CASE	ADULT	CHILD	RECIP	CASE	ADULT	CHILD	RECIP
Jul 19	268	6	511	517	674	4	1,133	1,137	942	10	1,644	1,654	0	0	0	0	0	0	0	0	0	0	0	0
Aug	266	6	507	513	644	7	1,098	1,105	910	13	1,605	1,618	0	0	0	0	0	0	0	0	0	0	0	0
Sep	255	3	485	488	665	6	1,148	1,154	920	9	1,633	1,642	0	0	0	0	0	0	0	0	0	0	0	0
Oct	257	6	489	495	678	11	1,165	1,176	935	17	1,654	1,671	0	0	0	0	0	0	0	0	0	0	0	0
Nov	253	11	474	485	645	11	1,117	1,128	898	22	1,591	1,613	0	0	0	0	0	0	0	0	0	0	0	0
Dec	252	13	481	494	652	14	1,110	1,124	904	27	1,591	1,618	0	0	0	0	0	0	0	0	0	0	0	0
Jan 20	259	17	484	501	632	14	1,095	1,109	891	31	1,579	1,610	0	0	0	0	0	0	0	0	0	0	0	0
Feb																								
Mar																								
Apr																								
May																								
Jun																								
SFY20 TOTAL	1,810	62	3,431	3,493	4,590	67	7,866	7,933	6,400	129	11,297	11,426	0	0	0	0	0	0	0	0	0	0	0	0
SFY20 AVG	259	9	490	499	656	10	1,124	1,133	914	18	1,614	1,632	0	0	0	0	0	0	0	0	0	0	0	0

			(9)				(10)				(11)			(12)
			NET GRAM WITH P HOUS	UBLIC			NET GRAN WITHOUT HOUS	PUBLIC			NET GRAN	ITS PAID		AVG FAM
MONTH	С	ASE	ADULT	CHILD	RECIP	CASE	ADULT	CHILD	RECIP	CASE	ADULT	CHILD	RECIP	SIZE
Jul 19		268	6	511	517	674	4	1,133	1,137	942	10	1,644	1,654	1.76
Aug		266	6	507	513	644	7	1,098	1,105	910	13	1,605	1,618	1.78
Sep		255	3	485	488	665	6	1,148	1,154	920	9	1,633	1,642	1.78
Oct		257	6	489	495	678	11	1,165	1,176	935	17	1,654	1,671	1.79
Nov		253	11	474	485	645	11	1,117	1,128	898	22	1,591	1,613	1.80
Dec		252	13	481	494	652	14	1,110	1,124	904	27	1,591	1,618	1.79
Jan 20		259	17	484	501	632	14	1,095	1,109	891	31	1,579	1,610	1.81
Feb														
Mar														
Apr														
May														
Jun														
SFY20 TOTAL	1	,810	62	3,431	3,493	4,590	67	7,866	7,933	6,400	129	11,297	11,426	
SFY20 AVG		259	9	490	499	656	10	1,124	1,133	914	18	1,614	1,632	1.79

SOURCES: AFR18A FOR CASES, RECIPIENTS & EXPENDITURES. AFR10A FOR CANCELLATIONS.

K:\BUDGET\R&S\Caseload by Aid Code\DWSS Secondary

TANF CASH CHILD ONLY SSI CASELOAD HISTORY AID CODE: COS STATE FISCAL YEAR 2020

	(13)	(14)	(15)	(16)	(17)	(18)	(19)	(20)	(21)	(22)	(23)	(24)	(25)
	GROSS TOTAL	GROSS TOTAL	GROSS	TOTAL	TOTAL		NET TOTAL	NET TOTAL	NET	AVG	AVG	AVG	AVG
	GRANTS PAID	GRANTS PAID	TOTAL	CANCELLATIONS	CANCELLATIONS		GRANTS PAID	GRANTS PAID	TOTAL	GRANT	GRANT	GRANT	GRANT
	WITH PUBLIC	WITHOUT PUBLIC	GRANTS	WITH	WITHOUT	TOTAL	WITH PUBLIC	WITHOUT PUBLIC	GRANTS	PER RECIP	PER RECIP	PER	PER
MONTH	HOUSING	HOUSING	PAID	PUBLIC HOUSING	PUBLIC HOUSING	CANCELLATIONS	HOUSING	HOUSING	PAID	WITH PH	W/O PH	RECIP	FAMILY
Jul 19	\$82,200.00	\$193,387.00	\$275,587.00	\$0.00	\$0.00	\$0.00	\$82,200.00	\$193,387.00	\$275,587.00	\$158.99	\$170.09	\$166.62	\$292.56
Aug	\$80,816.00	\$188,750.00	\$269,566.00	\$0.00	\$0.00	\$0.00	\$80,816.00	\$188,750.00	\$269,566.00	\$157.54	\$170.81	\$166.60	\$296.23
Sep	\$78,002.00	\$192,898.00	\$270,900.00	\$0.00	\$0.00	\$0.00	\$78,002.00	\$192,898.00	\$270,900.00	\$159.84	\$167.16	\$164.98	\$294.46
Oct	\$78,481.00	\$196,504.00	\$274,985.00	\$0.00	\$0.00	\$0.00	\$78,481.00	\$196,504.00	\$274,985.00	\$158.55	\$167.10	\$164.56	\$294.10
Nov	\$77,868.00	\$190,006.00	\$267,874.00	\$0.00	\$0.00	\$0.00	\$77,868.00	\$190,006.00	\$267,874.00	\$160.55	\$168.45	\$166.07	\$298.30
Dec	\$78,395.00	\$190,191.00	\$268,586.00	\$0.00	\$0.00	\$0.00	\$78,395.00	\$190,191.00	\$268,586.00	\$158.69	\$169.21	\$166.00	\$297.11
Jan 20	\$80,153.00	\$184,686.00	\$264,839.00	\$0.00	\$0.00	\$0.00	\$80,153.00	\$184,686.00	\$264,839.00	\$159.99	\$166.53	\$164.50	\$297.24
Feb													
Mar													
Apr													
May													
Jun													
SFY20 TOTAL	\$555,915.00	\$1,336,422.00	\$1,892,337.00	\$0.00	\$0.00	\$0.00	\$555,915.00	\$1,336,422.00	\$1,892,337.00	\$1,114.15	\$1,179.34	\$1,159.33	\$2,069.99
SFY20 AVG	\$79,416.43	\$190,917.43	\$270,333.86	\$0.00	\$0.00	\$0.00	\$79,416.43	\$190,917.43	\$270,333.86	\$159.16	\$168.48	\$165.62	\$295.71

NOTE: ALL NON-CASH AID CODE PAYMENTS ARE ADDED TO COLUMN # 4 & 7 & 14.

SOURCES: AFR18A FOR CASES, RECIPIENTS & EXPENDITURES. AFR10A FOR CANCELLATIONS.

-14-

TANF CASH TEMPORARY CASELOAD HISTORY AID CODE: TP

HAND KEY FROM PERSONS COUNT

STATE FISCAL YEAR 2020

	(1) (2)	(3)				(4)				(5)				(6)				(7)				(8)		
		GROSS G PAID WITH HOUS	I PUBLIC			GROSS G PAID WI PUBLIC H	THOUT			TOTAL C GRANTS				GRA CANCELL WITH PI HOUS	ATIONS UBLIC			GRA CANCELL WITHOUT HOUS	ATIONS PUBLIC			TOTAL C CANCELL		
MONTH	CASE	ADULT	CHILD	RECIP	CASE	ADULT	CHILD	RECIP	CASE	ADULT	CHILD	RECIP	CASE	ADULT	CHILD	RECIP	CASE	ADULT	CHILD	RECIP	CASE	ADULT	CHILD	RECIP
Jul 19		0	0	0	0	0	0	0	0	0	0	0	0	0	0	0	0	0	0	0	0	0	0	0
Aug		0	0	0	0	0	0	0	0	0	0	0	0	0	0	0	0	0	0	0	0	0	0	0
Sep		0	0	0	0	0	0	0	0	0	0	0	0	0	0	0	0	0	0	0	0	0	0	0
Oct		0	0	0	0	0	0	0	0	0	0	0	0	0	0	0	0	0	0	0	0	0	0	0
Nov		0	0	0	0	0	0	0	0	0	0	0	0	0	0	0	0	0	0	0	0	0	0	0
Dec		0	0	0	0	0	0	0	0	0	0	0	0	0	0	0	0	0	0	0	0	0	0	0
Jan 20	(0	0	0	0	0	0	0	0	0	0	0	0	0	0	0	0	0	0	0	0	0	0	0
Feb																								
Mar																								
Apr																								
May																								
Jun																								
SFY20 TOTAL	(0	0	0	0	0	0	0	0	0	0	0	0	0	0	0	0	0	0	0	0	0	0	0
SFY20 AVG		0 0 0 0 0 0						0	0	0	0	0	0	0	0	0	0	0	0	0	0	0	0	0

		(9)				(10)				(11)			(12)
		NET GRAM WITH P HOUS	UBLIC			NET GRAN WITHOUT HOUS	PUBLIC			NET GRAN	ITS PAID		AVG FAM
MONTH	CASE	ADULT	CHILD	RECIP	CASE	ADULT	CHILD	RECIP	CASE	ADULT	CHILD	RECIP	SIZE
Jul 19	0	0	0	0	0	0	0	0	0	0	0	0	0.00
Aug	0	0	0	0	0	0	0	0	0	0	0	0	0.00
Sep	0	0	0	0	0	0	0	0	0	0	0	0	0.00
Oct	0	0	0	0	0	0	0	0	0	0	0	0	0.00
Nov	0	0	0	0	0	0	0	0	0	0	0	0	0.00
Dec	0	0	0	0	0	0	0	0	0	0	0	0	0.00
Jan 20	0	0	0	0	0	0	0	0	0	0	0	0	0.00
Feb													l
Mar													l
Apr													l
May													
Jun													
SFY20 TOTAL	0	0	0	0	0	0	0	0	0	0	0	0	l
SFY20 AVG	0	0	0	0	0	0	0	0	0	0	0	0	0.00

SOURCES: AFR18A FOR CASES, RECIPIENTS & EXPENDITURES. AFR10A FOR CANCELLATIONS.

K:\BUDGET\R&S\Caseload by Aid Code\DWSS Secondary

*NOTE: TP DISCONTINUED AS ORIGINALLY IMPLEMENTED. VALID AID CODE BUT ONLY TO BE USED AS A RESULT OF UNFORESEEN CIRCUMSTANCES (I.E., NATURAL DISASTERS).

TANF CASH TEMPORARY CASELOAD HISTORY AID CODE: TP STATE FISCAL YEAR 2020

	(13)	(14)	(15)	(16)	(17)	(18)	(19)	(20)	(21)	(22)	(23)	(24)	(25)
	GROSS TOTAL	GROSS TOTAL	GROSS	TOTAL	TOTAL		NET TOTAL	NET TOTAL	NET	AVG	AVG	AVG	AVG
	GRANTS PAID	GRANTS PAID	TOTAL	CANCELLATIONS	CANCELLATIONS		GRANTS PAID	GRANTS PAID	TOTAL	GRANT	GRANT	GRANT	GRANT
	WITH PUBLIC	WITHOUT PUBLIC	GRANTS	WITH	WITHOUT	TOTAL	WITH PUBLIC	WITHOUT PUBLIC	GRANTS	PER RECIP	PER RECIP	PER	PER
MONTH	HOUSING	HOUSING	PAID	PUBLIC HOUSING	PUBLIC HOUSING	CANCELLATIONS	HOUSING	HOUSING	PAID	WITH PH	W/O PH	RECIP	FAMILY
Jul 19	\$0.00	\$0.00	\$0.00	\$0.00	\$0.00	\$0.00	\$0.00	\$0.00	\$0.00	\$0.00	\$0.00	\$0.00	\$0.00
Aug	\$0.00	\$0.00	\$0.00	\$0.00	\$0.00	\$0.00	\$0.00	\$0.00	\$0.00	\$0.00	\$0.00	\$0.00	\$0.00
Sep	\$0.00	\$0.00	\$0.00	\$0.00	\$0.00	\$0.00	\$0.00	\$0.00	\$0.00	\$0.00	\$0.00	\$0.00	\$0.00
Oct	\$0.00	\$0.00	\$0.00	\$0.00	\$0.00	\$0.00	\$0.00	\$0.00	\$0.00	\$0.00	\$0.00	\$0.00	\$0.00
Nov	\$0.00	\$0.00	\$0.00	\$0.00	\$0.00	\$0.00	\$0.00	\$0.00	\$0.00	\$0.00	\$0.00	\$0.00	\$0.00
Dec	\$0.00	\$0.00	\$0.00	\$0.00	\$0.00	\$0.00	\$0.00	\$0.00	\$0.00	\$0.00	\$0.00	\$0.00	\$0.00
Jan 20	\$0.00	\$0.00	\$0.00	\$0.00	\$0.00	\$0.00	\$0.00	\$0.00	\$0.00	\$0.00	\$0.00	\$0.00	\$0.00
Feb													
Mar													
Apr													
May													
Jun													
SFY20 TOTAL	\$0.00	\$0.00	\$0.00	\$0.00	\$0.00	\$0.00	\$0.00	\$0.00	\$0.00	\$0.00	\$0.00	\$0.00	\$0.00
SFY20 AVG	\$0.00	\$0.00	\$0.00	\$0.00	\$0.00	\$0.00	\$0.00	\$0.00	\$0.00	\$0.00	\$0.00	\$0.00	\$0.00

NOTE: ALL NON-CASH AID CODE PAYMENTS ARE ADDED TO COLUMN # 4 & 7 & 14.

SOURCES: AFR18A FOR CASES, RECIPIENTS & EXPENDITURES. AFR10A FOR CANCELLATIONS.

-16-

TANF CASH LOAN CASELOAD HISTORY AID CODE: TL

HAND KEY FROM PERSONS COUNT

STATE FISCAL YEAR 2020

	(1) (2)	(3)				(4)				(5)				(6)				(7)				(8)		
		GROSS G PAID WITH HOUS	I PUBLIC			GROSS G PAID WI PUBLIC H	THOUT			TOTAL O GRANTS				GRA CANCELL WITH P HOUS	ATIONS UBLIC			GRA CANCELL WITHOUT HOUS	ATIONS PUBLIC			TOTAL G CANCELL		
MONTH	CASE	ADULT	CHILD	RECIP	CASE	ADULT	CHILD	RECIP	CASE	ADULT	CHILD	RECIP	CASE	ADULT	CHILD	RECIP	CASE	ADULT	CHILD	RECIP	CASE	ADULT	CHILD	RECIP
Jul 19	0	0	0	0	0	0	0	0	0	0	0	0	0	0	0	0	0	0	0	0	0	0	0	0
Aug	0	0	0	0	0	0	0	0	0	0	0	0	0	0	0	0	0	0	0	0	0	0	0	0
Sep	0	0	0	0	0	0	0	0	0	0	0	0	0	0	0	0	0	0	0	0	0	0	0	0
Oct	0	0	0	0	0	0	0	0	0	0	0	0	0	0	0	0	0	0	0	0	0	0	0	0
Nov	0	0	0	0	0	0	0	0	0	0	0	0	0	0	0	0	0	0	0	0	0	0	0	0
Dec	0	0	0	0	0	0	0	0	0	0	0	0	0	0	0	0	0	0	0	0	0	0	0	0
Jan 20	0	0	0	0	0	0	0	0	0	0	0	0	0	0	0	0	0	0	0	0	0	0	0	0
Feb																								
Mar																								
Apr																								
May																								
Jun																								
SFY20 TOTAL	0	0 0 0 0 0 0						0	0	0	0	0	0	0	0	0	0	0	0	0	0	0	0	0
SFY20 AVG	0	0 0 0 0 0 0							0	0	0	0	0	0	0	0	0	0	0	0	0	0	0	0

		(9)				(10)				(11)			(12)
		NET GRAM WITH P HOUS	UBLIC			NET GRAN WITHOUT HOUS	PUBLIC			NET GRAN	ITS PAID		AVG FAM
MONTH	CASE	ADULT	CHILD	RECIP	CASE	ADULT	CHILD	RECIP	CASE	ADULT	CHILD	RECIP	SIZE
Jul 19	0	0	0	0	0	0	0	0	0	0	0	0	0.00
Aug	0	0	0	0	0	0	0	0	0	0	0	0	0.00
Sep	0	0	0	0	0	0	0	0	0	0	0	0	0.00
Oct	0	0	0	0	0	0	0	0	0	0	0	0	0.00
Nov	0	0	0	0	0	0	0	0	0	0	0	0	0.00
Dec	0	0	0	0	0	0	0	0	0	0	0	0	0.00
Jan 20	0	0	0	0	0	0	0	0	0	0	0	0	0.00
Feb													
Mar													
Apr													
May													
Jun													
SFY20 TOTAL	0	0	0	0	0	0	0	0	0	0	0	0	
SFY20 AVG	0	0	0	0	0	0	0	0	0	0	0	0	0.00

SOURCES: AFR18A FOR CASES, RECIPIENTS & EXPENDITURES. AFR10A FOR CANCELLATIONS.

K:\BUDGET\R&S\Caseload by Aid Code\DWSS Secondary

TANF CASH LOAN CASELOAD HISTORY AID CODE: TL STATE FISCAL YEAR 2020

	(13)	(14)	(15)	(16)	(17)	(18)	(19)	(20)	(21)	(22)	(23)	(24)	(25)
	GROSS TOTAL	GROSS TOTAL	GROSS	TOTAL	TOTAL		NET TOTAL	NET TOTAL	NET	AVG	AVG	AVG	AVG
	GRANTS PAID	GRANTS PAID	TOTAL	CANCELLATIONS	CANCELLATIONS		GRANTS PAID	GRANTS PAID	TOTAL	GRANT	GRANT	GRANT	GRANT
	WITH PUBLIC	WITHOUT PUBLIC	GRANTS	WITH	WITHOUT	TOTAL	WITH PUBLIC	WITHOUT PUBLIC	GRANTS	PER RECIP	PER RECIP	PER	PER
MONTH	HOUSING	HOUSING	PAID	PUBLIC HOUSING	PUBLIC HOUSING	CANCELLATIONS	HOUSING	HOUSING	PAID	WITH PH	W/O PH	RECIP	FAMILY
Jul 19	\$0.00	\$0.00	\$0.00	\$0.00	\$0.00	\$0.00	\$0.00	\$0.00	\$0.00	\$0.00	\$0.00	\$0.00	\$0.00
Aug	\$0.00	\$0.00	\$0.00	\$0.00	\$0.00	\$0.00	\$0.00	\$0.00	\$0.00	\$0.00	\$0.00	\$0.00	\$0.00
Sep	\$0.00	\$0.00	\$0.00	\$0.00	\$0.00	\$0.00	\$0.00	\$0.00	\$0.00	\$0.00	\$0.00	\$0.00	\$0.00
Oct	\$0.00	\$0.00	\$0.00	\$0.00	\$0.00	\$0.00	\$0.00	\$0.00	\$0.00	\$0.00	\$0.00	\$0.00	\$0.00
Nov	\$0.00	\$0.00	\$0.00	\$0.00	\$0.00	\$0.00	\$0.00	\$0.00	\$0.00	\$0.00	\$0.00	\$0.00	\$0.00
Dec	\$0.00	\$0.00	\$0.00	\$0.00	\$0.00	\$0.00	\$0.00	\$0.00	\$0.00	\$0.00	\$0.00	\$0.00	\$0.00
Jan 20	\$0.00	\$0.00	\$0.00	\$0.00	\$0.00	\$0.00	\$0.00	\$0.00	\$0.00	\$0.00	\$0.00	\$0.00	\$0.00
Feb													
Mar													
Apr													
May													
Jun													
SFY20 TOTAL	\$0.00	\$0.00	\$0.00	\$0.00	\$0.00	\$0.00	\$0.00	\$0.00	\$0.00	\$0.00	\$0.00	\$0.00	\$0.00
SFY20 AVG	\$0.00	\$0.00	\$0.00	\$0.00	\$0.00	\$0.00	\$0.00	\$0.00	\$0.00	\$0.00	\$0.00	\$0.00	\$0.00

NOTE: ALL NON-CASH AID CODE PAYMENTS ARE ADDED TO COLUMN # 4 & 7 & 14.

SOURCES: AFR18A FOR CASES, RECIPIENTS & EXPENDITURES. AFR10A FOR CANCELLATIONS.

-18-

TANF CASH SELF SUFFICIENCY GRANT CASELOAD HISTORY AID CODE: SG

HAND KEY FROM PERSONS COUNT

STATE FISCAL YEAR 2020

	(1) (2)	(3)				(4)				(5)				(6)				(7)				(8)		
		GROSS G PAID WITH HOUS	I PUBLIC			GROSS G PAID WI PUBLIC H	THOUT			TOTAL O GRANTS				GRA CANCELL WITH P HOUS	ATIONS UBLIC			GRA CANCELL WITHOUT HOUS	ATIONS PUBLIC			TOTAL G CANCELL		
MONTH	CASE	ADULT	CHILD	RECIP	CASE	ADULT	CHILD	RECIP	CASE	ADULT	CHILD	RECIP	CASE	ADULT	CHILD	RECIP	CASE	ADULT	CHILD	RECIP	CASE	ADULT	CHILD	RECIP
Jul 19	0	0	0	0	6	8	11	19	6	8	11	19	0	0	0	0	0	0	0	0	0	0	0	0
Aug	0	0	0	0	0	0	0	0	0	0	0	0	0	0	0	0	0	0	0	0	0	0	0	0
Sep	0	0	0	0	2	2	4	6	2	2	4	6	0	0	0	0	0	0	0	0	0	0	0	0
Oct	0	0	0	0	2	3	2	5	2	3	2	5	0	0	0	0	0	0	0	0	0	0	0	0
Nov	0	0	0	0	5	7	13	20	5	7	13	20	0	0	0	0	0	0	0	0	0	0	0	0
Dec	0	0	0	0	1	1	3	4	1	1	3	4	0	0	0	0	0	0	0	0	0	0	0	0
Jan 20	0	0	0	0	3	4	6	10	3	4	6	10	0	0	0	0	0	0	0	0	0	0	0	0
Feb																								
Mar																								
Apr																								
May																								
Jun																								
SFY20 TOTAL	0	0 0 0 0 19 25 39						64	19	25	39	64	0	0	0	0	0	0	0	0	0	0	0	0
SFY20 AVG	0	0 0 0 0 3 4 6							3	4	6	9	0	0	0	0	0	0	0	0	0	0	0	0

		(9)				(10)				(11)			(12)
		NET GRAN WITH P HOUS	UBLIC			NET GRAN WITHOUT HOUS	PUBLIC			NET GRAN	TS PAID		AVG FAM
MONTH	CASE	ADULT	CHILD	RECIP	CASE	ADULT	CHILD	RECIP	CASE	ADULT	CHILD	RECIP	SIZE
Jul 19	0	0	0	0	6	8	11	19	6	8	11	19	3.17
Aug	0	0	0	0	0	0	0	0	0	0	0	0	0.00
Sep	0	0	0	0	2	2	4	6	2	2	4	6	3.00
Oct	0	0	0	0	2	3	2	5	2	3	2	5	2.50
Nov	0	0	0	0	5	7	13	20	5	7	13	20	4.00
Dec	0	0	0	0	1	1	3	4	1	1	3	4	4.00
Jan 20	0	0	0	0	3	4	6	10	3	4	6	10	3.33
Feb													
Mar													
Apr													
May													
Jun													
SFY20 TOTAL	0	0	0	0	19	25	39	64	19	25	39	64	
SFY20 AVG	0	0	0	0	3	4	6	9	3	4	6	9	2.86

SOURCES: AFR18A FOR CASES, RECIPIENTS & EXPENDITURES. AFR10A FOR CANCELLATIONS.

** All Averages are based on months of reported casesload, including zeros.

K:\BUDGET\R&S\Caseload by Aid Code\DWSS Secondary

TANF CASH SELF SUFFICIENCY GRANT CASELOAD HISTORY

AID CODE: SG

STATE FISCAL YEAR 2020

	(13)	(14)	(15)	(16)	(17)	(18)	(19)	(20)	(21)	(22)	(23)	(24)	(25)
	GROSS TOTAL	GROSS TOTAL	GROSS	TOTAL	TOTAL		NET TOTAL	NET TOTAL	NET	AVG	AVG	AVG	AVG
	GRANTS PAID	GRANTS PAID	TOTAL	CANCELLATIONS	CANCELLATIONS		GRANTS PAID	GRANTS PAID	TOTAL	GRANT	GRANT	GRANT	GRANT
	WITH PUBLIC	WITHOUT PUBLIC	GRANTS	WITH	WITHOUT	TOTAL	WITH PUBLIC	WITHOUT PUBLIC	GRANTS	PER RECIP	PER RECIP	PER	PER
MONTH	HOUSING	HOUSING	PAID	PUBLIC HOUSING	PUBLIC HOUSING	CANCELLATIONS	HOUSING	HOUSING	PAID	WITH PH	W/O PH	RECIP	FAMILY
Jul 19	\$0.00	\$8,655.00	\$8,655.00	\$0.00	\$0.00	\$0.00	\$0.00	\$8,655.00	\$8,655.00	\$0.00	\$455.53	\$455.53	\$1,442.50
Aug	\$0.00	\$0.00	\$0.00	\$0.00	\$0.00	\$0.00	\$0.00	\$0.00	\$0.00	\$0.00	\$0.00	\$0.00	\$0.00
Sep	\$0.00	\$5,394.00	\$5,394.00	\$0.00	\$0.00	\$0.00	\$0.00	\$5,394.00	\$5,394.00	\$0.00	\$899.00	\$899.00	\$2,697.00
Oct	\$0.00	\$3,602.00	\$3,602.00	\$0.00	\$0.00	\$0.00	\$0.00	\$3,602.00	\$3,602.00	\$0.00	\$720.40	\$720.40	\$1,801.00
Nov	\$0.00	\$8,239.00	\$8,239.00	\$0.00	\$0.00	\$0.00	\$0.00	\$8,239.00	\$8,239.00	\$0.00	\$411.95	\$411.95	\$1,647.80
Dec	\$0.00	\$465.00	\$465.00	\$0.00	\$0.00	\$0.00	\$0.00	\$465.00	\$465.00	\$0.00	\$116.25	\$116.25	\$465.00
Jan 20	\$0.00	\$6,483.00	\$6,483.00	\$0.00	\$0.00	\$0.00	\$0.00	\$6,483.00	\$6,483.00	\$0.00	\$648.30	\$648.30	\$2,161.00
Feb													
Mar													
Apr													
May													
Jun													
SFY20 TOTAL	\$0.00	\$32,838.00	\$32,838.00	\$0.00	\$0.00	\$0.00	\$0.00	\$32,838.00	\$32,838.00	\$0.00	\$3,251.43	\$3,251.43	\$10,214.30
SFY20 AVG	\$0.00	\$4,691.14	\$4,691.14	\$0.00	\$0.00	\$0.00	\$0.00	\$4,691.14	\$4,691.14	\$0.00	\$464.49	\$464.49	\$1,459.19

NOTE: ALL NON-CASH AID CODE PAYMENTS ARE ADDED TO COLUMN # 4 & 7 & 14.

SOURCES: AFR18A FOR CASES, RECIPIENTS & EXPENDITURES. AFR10A FOR CANCELLATIONS.

-20-

ADULT MED ONLY CASELOAD HISTORY AID CODES: TR, PM, CH, AM, SN, EM4, MCB, AO, OBRA "5" STATE FISCAL YEAR 2020

				AID CODE TR		1		AI	D CODE PM	Л			Α	ID CODE CH	Ŧ		1		4	AID CODE AN	AI.	1
		AID	AID	AID	AID	AID	AID	AID	AID	AID	AID	AID	AID	AID	AID	AID		AID	AID	AID	AID	AID
		CODE	CODE	CODE	CODE	CODE	CODE	CODE	CODE	CODE	CODE	CODE	CODE	CODE	CODE	CODE		CODE	CODE	CODE	CODE	CODE
		TR	TR	TR	TR	TR	PM	PM	PM	PM	PM	СН	СН	СН	CH	СН		AM	AM	AM	AM	AM
		TOTAL	ADULT	CHILD	TOTAL	FAMILY	TOTAL	#REF!	CHILD	TOTAL	FAMILY	TOTAL	ADULT	CHILD	TOTAL	FAMILY		TOTAL	ADULT	CHILD	TOTAL	FAMILY
X 1 10		CASES	RECIPS	RECIPS	RECIPS	SIZE	 CASES	RECIPS	RECIPS	RECIPS	SIZE	CASES	RECIPS	RECIPS	RECIPS	SIZE		CASES	RECIPS	RECIPS	RECIPS	SIZE
Jul 19		2,709 2,674	3,654 3,587	4,382 4,342	8,036 7,929	2.97 2.97	0	U	0	0	0.00 0.00	125,824 125,935	19,431 19.686	231,995 231,974	251,426 251,660	2.00 2.00		41,888 41,897	45,358 45,319	0	45,358 45,319	1.08 1.08
Aug Sep		2,683	3,587	4,342	7,929	2.97	0	0	0	0	0.00	125,641	19,080	231,974	251,000	2.00		41,897	45,218	0	45,319	1.08
Oct		2,679	3,605	4,351	7,956	2.90	Ő	ő	Ő	Ő	0.00	125,300		230,731	250,388			41,600	44,970	2	44,972	1.08
Nov		2,632	3,540	4,248	7,788	2.96	0	0	0	0	0.00	124,041	19,190	228,463	247,653	2.00		41,134	44,424	0	44,424	1.08
Dec		2,583	3,478	4,207	7,685	2.98	0	0	0	0	0.00	123,790		228,110	247,184	2.00		41,115	44,401	1	44,402	1.08
Jan 20		2,633	3,534	4,292	7,826	2.97	0	0	0	0	0.00	123,822	19,089	227,805	246,894	1.99		40,994	44,251	1	44,252	1.08
Feb																						
Mar																						
Apr																						
May																						
Jun		18,593	25,010	30,204	55,214		 0	0	0	0		074 252	125.028	1 (10 (11	1 844 401			290,470	212.041		212.045	
SFY20 TOTAL SFY20 AVG		2,656	3,573	30,204 4,315	55,214	3	0	0	0	0	0.00	874,353 124,908		1,610,644 230,092		2.00		290,470	313,941 44,849	4	313,945 44,849	1.08
SF120 AVG		2,030	3,373	4,315	7,000	3	U	U	U	U	0.00	124,900	19,405	230,092	249,497	2.00		41,490	44,049	1	44,049	1.00
				AID CODE SN					EM4				A	D CODE MC	в				1	AID CODE A	0	
		AID	AID	AID	AID	AID	AID	AID	AID	AID	AID	AID	AID	AID	AID	AID		AID	AID	AID	AID	AID
		CODE	CODE	CODE	CODE	CODE	CODE	CODE	CODE	CODE	CODE	CODE	CODE	CODE	CODE	CODE		CODE	CODE	CODE	CODE	CODE
		SN	SN	SN	SN	SN	EM4	EM4	EM4	EM4	EM4	MCB	MCB	MCB	MCB	MCB		AO	AO	AO	AO	AO
		TOTAL	ADULT	CHILD	TOTAL	FAMILY	TOTAL	ADULT	CHILD	TOTAL	FAMILY	TOTAL	ADULT	CHILD	TOTAL	FAMILY		TOTAL	ADULT	CHILD	TOTAL	FAMILY
MONTH		CASES	RECIPS	RECIPS	RECIPS	SIZE	CASES	RECIPS	RECIPS	RECIPS	SIZE	CASES	RECIPS	RECIPS	RECIPS	SIZE		CASES	RECIPS	RECIPS	RECIPS	SIZE
Jul 19		0	0	0	0	0.00	1,614	1,586	32	1,618	1.00	137	137	0	137	1.00		629	629	0	629	1.00
Aug		0	0	0	0	0.00 0.00	1,589 1,548	1,562 1,523	33 31	1,595 1,554	1.00 1.00	131 128		0	131 128	1.00 1.00		634 637	634 637	0	634 637	1.00 1.00
Sep Oct		0	0	0	0	0.00	1,548	1,525	31	1,554	1.00	128		0	128	1.00		644	644	0	644	1.00
Nov		0	0	0	0	0.00	1,310	1,465	34	1,325	1.00	120		0	120	1.00		644	642	0	642	1.00
Dec		0	0	0	0	0.00	1,387	1,301	40	1,333	1.01	120		0	120			649	649	0	649	1.00
Jan 20		U	Ŭ	0	Ŭ	0.00	1,433	1,412	36	1,448	1.01	120	120	0	127	1.00		653	653	ő	653	1.00
Feb							,	,		, .												
Mar																						
Apr																						
May																						
Jun]			-										-								
SFY20 TOTAL		0	0	0	0	0.00	10,497	10,313	244	10,557	1.01	901	901	0	901			4,488	4,488	0	.,	1.00
SFY20 AVG		0	U	0	0	0.00	1,500	1,473	35	1,508	1.01	129	129		129	1		641	641	0	641	1.00
	1			OBRA "5"			TOTA	L MED ONI	Y (INCLUI	DES CHAP &	& PE)		AID C	ODE CH WI	ГН РЕ				AID C	CODE AM WI	TH PE	1
							TOT	TOT	TOT	TOT	TOT	AID	AID	AID	AID	AID		AID	AID	AID	AID	AID
							MED	MED	MED	MED	MED	CODE	CODE	CODE	CODE	CODE		CODE	CODE	CODE	CODE	CODE
		OBRA "5"	OBRA "5"	OBRA "5"	OBRA "5"	OBRA ''5''	ONLY	ONLY	ONLY	ONLY	ONLY	СН	СН	СН	СН	СН		AM	AM	AM	AM	AM
		TOTAL	ADULT	CHILD	TOTAL	FAMILY	TOTAL	ADULT	CHILD	TOTAL	FAMILY	TOTAL	ADULT	CHILD	TOTAL	FAMILY		TOTAL	ADULT	CHILD	TOTAL	FAMILY
MONTH		CASES	RECIPS	RECIPS	RECIPS	SIZE	CASES	RECIPS	RECIPS	RECIPS	SIZE	CASES	RECIPS	RECIPS	RECIPS	SIZE		CASES	RECIPS	RECIPS	RECIPS	SIZE
Jul 19		984	0	992	992	1.01	173,785	70,795	237,401	308,196	1.77	125,824		231,995	251,426	2.00		41,888	45,358	0	45,358	1.08
Aug Sep		1,013 1,037	U	1,024 1,051	1,024 1,051	1.01 1.01	173,873 173,516	70,919 70,828	237,373 237,030	308,292 307,858	1.77 1.77	125,935 125,641	19,686 19,710	231,974 231,566	251,660 251,276	2.00 2.00		41,897 41.842	45,319 45,218	0	45,319 45,218	1.08 1.08
Sep Oct		1,037	0	1,051	1,051	1.01	173,516	70,828	237,030	307,858	1.77	125,641	19,710	231,500	251,276	2.00		41,842	45,218 44,970	0 2	45,218	1.08
Nov		1,085	0	1,101	1,097	1.01	172,948	69,283	233,846	303,129	1.77	123,300	19,037	228,463	230,388	2.00		41,000	44,424		44,424	1.08
Dec		1,113	Ő	1,101	1,101	1.01	170,786	69,112	233,484	302,596	1.77	123,790		228,110	247,184			41,115	44,401	1	44,402	1.08
Jan 20		1,112	0	1,127	1,127	1.01	170,774	69,066	233,261	302,327	1.77	123,822		227,805	246,894	1.99		40,994	44,251	1	44,252	1.08
Feb										·									,			
Mar																						
Apr																						
May																						
Jun			- 1					100.45-	1 (10 (2))			0	100.04-									
SFY20 TOTAL		7,431 1,062	0	7,518 1,074	7,518 1.074	1.01	1,206,733 172,390	490,490 70,070	1,648,614 235,516	2,139,104 305,586	1	874,353 124,908		1,610,644 230,092		2.00		290,470 41,496	313,941 44.849	4	313,945 44,849	1.08
SFY20 AVG		1,062	U	1,0/4	1,074	1.01	112,390	70,070	435,510	303,386	1.77	124,908	19,405	230,092	249,497	2.00		41,490	44,849	1	44,849	1.08

SOURCES: K:\BUDGET\R&S\Caseload by Aid Code\DWSS Secondary 'ADULT MED' PREVIOUSLY KNOWN AS 'TANF MED'

NOTE:

-21-

ACA MED CASELOAD HISTORY AID CODES: CH1, AM1, CA, EM2, EM8 STATE FISCAL YEAR 2020

				AM1 - 13						CH1 - 11			1		CA - 13		1				EM2 - 13		
		AID	AID	AID	AID	AID		AID	AID	AID	AID	AID	AID	AID	AID	AID	AID		AID	AID	AID	AID	AID
		CODE	CODE	CODE	CODE	CODE		CODE	CODE	CODE	CODE	CODE	CODE	CODE	CODE	CODE	CODE		CODE	CODE	CODE	CODE	CODE
					AM1				CH1	CHI	CH1					CA			EM2	EM2	EM2	EM2	EM2
		AM1 TOTAL	AM1	AM1		AM1		CH1	-		TOTAL	CH1	CA	CA	CA	-	CA						
		TOTAL CASES	ADULT RECIPS	CHILD RECIPS	TOTAL RECIPS	FAMILY SIZE		TOTAL CASES	ADULT RECIPS	CHILD RECIPS	RECIPS	FAMILY SIZE	TOTAL CASES	ADULT RECIPS	CHILD RECIPS	TOTAL RECIPS	FAMILY SIZE		TOTAL CASES	ADULT RECIPS	CHILD RECIPS	TOTAL RECIPS	FAMILY SIZE
7.1.10				RECIFS											KECIFS		51ZE 1.04				RECIFS		
Jul 19		49,182	58,988	0	58,988	1.20		7,749	801	12,197	12,998	1.68	144,336	150,737	0	150,737			655	661	0	661	1.01
Aug		49,082	58,837	0	58,837	1.20		7,748	806	12,177	12,983	1.68	144,365	150,729	1	150,730			612	617	0	617	1.01
Sep		48,895	58,611	0	58,611	1.20		7,691	792	12,071	12,863	1.67	144,513	150,862	1	150,863			612	619	0	619	1.01
Oct		48,916	58,588	0	58,588	1.20		7,747	820	12,101	12,921	1.67	144,897	151,183	2	151,185			620	625	0	625	1.01
Nov		48,530	58,090	1	58,091	1.20		7,788	840	12,187	13,027	1.67	144,043	150,301	1	150,302			594	609	0	609	1.03
Dec		48,426	58,000	1	58,001	1.20		7,832	840	12,325	13,165	1.68	144,510	150,793	2	150,795			633	644	0	644	1.02
Jan 20		48,519	58,071	1	58,072	1.20		7,987	864	12,591	13,455	1.68	144,701	150,970	2	150,972	1.04		631	643	0	643	1.02
Feb																							
Mar																							
Apr																							
May																							
Jun																							
SFY20 TOTAL		341,550	409,185	3	409,188			54,542	5,763	85,649	91,412		1,011,365	1,055,575	9	1,055,584			4,357	4,418	0	4,418	
SFY20 AVG		48,793	58,455	0	58,455	1.20		7,792	823	12,236	13,059	2	144,481	150,796	1	150,798	1.04		622	631	0	631	1
					,						,												
				EM8 - 11				TOTAL A	CA MED	ONLY W/PE	- MANDA'	FORY (11)	TOTAL	ACA MED	ONLY W/P	E - OPTION	NAL (13)			TOTAL A	CA W/PE -	(11 & 13)	
		AID	AID	AID	AID	AID		TOT	TOT	TOT	TOT	TOT	TOT	TOT	TOT	TOT	TOT		TOT	TOT	TOT	TOT	TOT
		CODE	CODE	CODE	CODE	CODE		ACA	ACA	ACA	ACA	ACA	ACA	ACA	ACA	ACA	ACA		ACA	ACA	ACA	ACA	ACA
		EM8	EM8	EM8	EM8	EM8		11	11	11	11	11	13	13	13	13	13		11 & 13	11 & 13	11 & 13	11 & 13	11 & 13
		TOTAL	ADULT	CHILD	TOTAL	FAMILY		TOTAL	ADULT	CHILD	TOTAL	FAMILY	TOTAL	ADULT	CHILD	TOTAL	FAMILY		TOTAL	ADULT	CHILD	TOTAL	FAMILY
MONTH		CASES	RECIPS	RECIPS	RECIPS	SIZE		CASES	RECIPS	RECIPS	RECIPS	SIZE	CASES	RECIPS	RECIPS	RECIPS	SIZE		CASES	RECIPS	RECIPS	RECIPS	SIZE
Jul 19		4	2	2	4	1.00	-	7,753	803	12,199	13,002	1.68	194,173	210,386	0	210,386	210,386		201,926	211,189	12,199	223,388	1.11
Aug		4	2	2	4	1.00		7,752	808	12,179	12,987	1.68	194,059	210,183	1	210,184			201,811	210,991	12,180	223,171	1.11
Sep		4	1	4	5	1.25		7.695	793	12,075	12,868	1.67	194,020	210,092	1	210.093			201,715	210,885	12,076	222,961	1.11
Oct		4	1	3	4	1.00		7,751	821	12,075	12,925	1.67	194,433	210,396	2	210,398			201,715	211,217	12,106	223,323	1.10
Nov		2	1	1	2	1.00		7,790	841	12,104	13,029	1.67	194,455	209,000	2	210,398	209,002		202,184	209,841	12,100	222,031	1.10
Dec		2	1	1	2	1.00		7,835	841	12,188	13,168	1.67	193,107	209,000	2	209,002	209,002		200,937	210,278	12,190	222,608	1.10
Jan 20		3	1	2	3	1.00		7,835	865	12,527	13,168	1.68	193,569	209,437	3	209,440 209,687	209,440		201,404 201.842	210,278 210,549	12,550	222,608	1.11
Jan 20 Feb		4	1	3	4	1.00		7,991	605	12,594	13,459	1.08	195,851	209,084	3	209,087	209,087		201,842	210,549	12,597	223,140	1.11
]							
Mar																							
Apr																1							
May																1							
Jun														4 4 4 9 4 9 9		4 4 60 4 00			4 444 0.00				
SFY20 TOTAL		25	9	17	26			54,567	5,772	85,666	91,438		1,357,272	1,469,178	12	1,469,190			1,411,839		85,678	1,560,628	
SFY20 AVG		4	1	2	4	1		7,795	825	12,238	13,063	1.68	193,896	209,883	2	209,884	209,884		201,691	210,707	12,240	222,947	1.11
	1						n											т					
				1 WITH PH						1 WITH PE -					WITH PE -								
		AID	AID	AID	AID	AID		AID	AID	AID	AID	AID	AID	AID	AID	AID	AID						
1		CODE	CODE	CODE	CODE	CODE		CODE	CODE	CODE	CODE	CODE	CODE	CODE	CODE	CODE	CODE						

	AID	AID	AID	AID	AID	AID	AID	AID	AID	AID	AID	AID	AID	AID	AID
	CODE	CODE	CODE	CODE	CODE	CODE	CODE	CODE	CODE	CODE	CODE	CODE	CODE	CODE	CODE
	AM1	AM1	AM1	AM1	AM1	CH1	CH1	CH1	CH1	CH1	CA	CA	CA	CA	CA
	TOTAL	ADULT	CHILD	TOTAL	FAMILY	TOTAL	ADULT	CHILD	TOTAL	FAMILY	TOTAL	ADULT	CHILD	TOTAL	FAMILY
MONTH	CASES	RECIPS	RECIPS	RECIPS	SIZE	CASES	RECIPS	RECIPS	RECIPS	SIZE	CASES	RECIPS	RECIPS	RECIPS	SIZE
Jul 19	49,182	58,988	0	58,988	1.20	7,749	801	12,197	12,998	1.68	144,336	150,737	0	150,737	1.04
Aug	49,082	58,837	0	58,837	1.20	7,748	806	12,177	12,983	1.68	144,365	150,729	1	150,730	1.04
Sep	48,895	58,611	0	58,611	1.20	7,691	792	12,071	12,863	1.67	144,513	150,862	1	150,863	1.04
Oct	48,916	58,588	0	58,588	1.20	7,747	820	12,101	12,921	1.67	144,897	151,183	2	151,185	1.04
Nov	48,530	58,090	1	58,091	1.20	7,788	840	12,187	13,027	1.67	144,043	150,301	1	150,302	1.04
Dec	48,426	58,000	1	58,001	1.20	7,832	840	12,325	13,165	1.68	144,510	150,793	2	150,795	1.04
Jan 20	48,519	58,071	1	58,072	1.20	7,987	864	12,591	13,455	1.68	144,701	150,970	2	150,972	1.04
Feb															
Mar															
Apr															
May															
Jun															
SFY20 TOTAL	341,550	409,185	3	409,188		54,542	5,763	85,649	91,412		1,011,365	1,055,575	9	1,055,584	
SFY20 AVG	48,793	58,455	0	58,455	1.20	7,792	823	12,236	13,059	1.68	144,481	150,796	1	150,798	1

K:\BUDGET\R&S\Caseload by Aid Code\DWSS Secondary PE = PRESUMPTIVE MED-21b SOURCES:

PRESUMPTIVE ELIGIBILITY CASELOAD HISTORY AID CODES: AM, AM1, CH, CH1, CHP*, CA STATE FISCAL YEAR 2020

			AM - 12					AM1 - 13					CH - 12					CH1 - 11		
	AID	AID	AID	AID	AID	AID	AID	AID	AID	AID	AID	AID	AID	AID	AID	AID	AID	AID	AID	AID
	CODE	CODE	CODE	CODE	CODE	CODE	CODE	CODE	CODE	CODE	CODE	CODE	CODE	CODE	CODE	CODE	CODE	CODE	CODE	CODE
	AM	AM	AM	AM	AM	AM1	AM1	AM1	AM1	AM1	СН	СН	СН	СН	СН	CH1	CH1	CH1	CH1	CH1
	TOTAL		CHILD		FAMILY	TOTAL	ADULT	CHILD		FAMILY	TOTAL	ADULT	CHILD		FAMILY	TOTAL	ADULT	CHILD	TOTAL	
	 CASES	RECIPS	RECIPS	RECIPS	SIZE	 CASES	RECIPS	RECIPS	RECIPS	SIZE	CASES	RECIPS	RECIPS	RECIPS	SIZE	 CASES	RECIPS	RECIPS	RECIPS	SIZE
Jul 19																				
Aug																				
Sep																				
Oct																				
Nov																				
Dec																				
Jan 20																				
Feb																				
Mar																				
Apr																				
May																				
Jun																				
SFY20 TOTAL																				
SFY20 AVG																				
			CHD 12			-							CA 12					UMPTIVE		

			CHP - 12				TOTAL	CH (CH + C	HP) - 12				CA - 13			TO	TAL PRES	UMPTIVE	ELIGIBII	ITY
	AID	AID	AID	AID	AID	TOT	TOT	TOT	TOT	TOT	AID	AID	AID	AID	AID					
	CODE	CODE	CODE	CODE	CODE	СН	СН	CHILD	СН	СН	CODE	CODE	CODE	CODE	CODE	TOT	TOT	TOT	TOT	TOT
	CHP	CHP	CHP	CHP	CHP	11	11	11	11	11	CA	CA	CA	CA	CA	PE	PE	PE	PE	PE
MONTH	TOTAL CASES	ADULT RECIPS	CHILD RECIPS	TOTAL RECIPS	FAMILY SIZE	TOTAL	ADULT RECIPS	CHILD RECIPS	TOTAL RECIPS	FAMILY SIZE	TOTAL	ADULT RECIPS	CHILD RECIPS	TOTAL RECIPS	FAMILY SIZE	TOTAL CASES	ADULT RECIPS	CHILD RECIPS	TOTAL RECIPS	
Jul 19	 CASES	RECIFS	RECIFS	RECIFS	SILE	 CASES	RECIFS	RECIFS	RECIFS	SILE	 CASES	RECIPS	KECIFS	RECIFS	SILE	CASES	RECIFS	RECIFS	KECIFS	SIZE
Aug																				
Sep																				
Oct																				
Nov																				
Dec																				
Jan 20																				
Feb																				
Mar																				
Apr																				
May Jun																				
SFY20 TOTAL																				
SFY20 AVG																				

SOURCE:

NOTE: *NOTE:

XXXXXX MONTHLY PE RECIPIENTS REPORT (CASE COUNT IS 1 FOR 1 RECIPIENT). PROGRAM DOES NOT START UNTIL DECEMBER 2014. "CHP" IS NOT AN AID CODE AND INCLUDED FOR TRACKING PURPOSES ONLY; SIGNIFIES PREGNANT WOMEN AND IS ADDED TO "CH"

-21b-

TOTAL TANF CASH CASELOAD HISTORY AID CODES: TN, TN1, TN2, CON, COK, COA, COS, TP, TL, SG STATE FISCAL YEAR 2020

	(1) (2)		(3)				(4)				(5)				(6)				(7)				(8)		
			GROSS G PAID WITH HOUS	PUBLIC			GROSS GI PAID WII PUBLIC HO	HOUT			TOTAL GRANTS				GRA CANCELL WITH PI HOUS	ATIONS UBLIC			GRA CANCELL WITHOUT HOUS	ATIONS PUBLIC			TOTAL G CANCELL		
MONTH		CASE	ADULT	CHILD	RECIP	CASE	ADULT	CHILD	RECIP	CASE	ADULT	CHILD	RECIP	CASE	ADULT	CHILD	RECIP	CASE	ADULT	CHILD	RECIP	CASE	ADULT	CHILD	RECIP
Jul 19		1,043	429	2,008	2,437	7,335	4,733	13,767	18,500	8,378	5,162	15,775	20,937	0	0	0	0	0	0	0	0	0	0	0	0
Aug		1,003	400	1,937	2,337	7,199	4,664	13,534	18,198	8,202	5,064	15,471	20,535	0	0	0	0	0	0	0	0	0	0	0	0
Sep		994	405	1,869	2,274	7,244	4,743	13,686	18,429	8,238	5,148	15,555	20,703	0	0	0	0	0	0	0	0	0	0	0	0
Oct		1,018	419	1,920	2,339	7,492	4,960	14,180	19,140	8,510	5,379	16,100	21,479	0	0	0	0	0	0	0	0	0	0	0	0
Nov		970	378	1,811	2,189	7,137	4,684	13,478	18,162	8,107	5,062	15,289	20,351	0	0	0	0	0	0	0	0	0	0	0	0
Dec		936	368	1,768	2,136	6,953	4,567	13,123	17,690	7,889	4,935	14,891	19,826	0	0	0	0	0	0	0	0	0	0	0	0
Jan 20		960	393	1,807	2,200	7,264	4,805	13,598	18,403	8,224	5,198	15,405	20,603	0	0	0	0	0	0	0	0	0	0	0	0
Feb																									
Mar																									
Apr																									
May																									
Jun																									
SFY20 TOTAL	-	6,924	2,792	13,120	15,912	50,624	33,156	95,366	128,522	57,548	35,948	108,486	144,434	0	0	0	0	0	0	0	0	0	0	0	0
SFY20 AVG		989	399	1,874	2,273	7,232	4,737	13,624	18,360	8,221	5,135	15,498	20,633	0	0	0	0	0	0	0	0	0	0	0	0

		(9)				(10)				(11)			(12)
		NET GRAN WITH PU HOUS	UBLIC			NET GRAN WITHOUT HOUS	PUBLIC			NET GRAN	TS PAID		AVG FAM
MONTH	CASE	ADULT	CHILD	RECIP	CASE	ADULT	CHILD	RECIP	CASE	ADULT	CHILD	RECIP	SIZE
Jul 19	1,043	429	2,008	2,437	7,335	4,733	13,767	18,500	8,378	5,162	15,775	20,937	2.50
Aug	1,003	400	1,937	2,337	7,199	4,664	13,534	18,198	8,202	5,064	15,471	20,535	2.50
Sep	994	405	1,869	2,274	7,244	4,743	13,686	18,429	8,238	5,148	15,555	20,703	2.51
Oct	1,018	419	1,920	2,339	7,492	4,960	14,180	19,140	8,510	5,379	16,100	21,479	2.52
Nov	970	378	1,811	2,189	7,137	4,684	13,478	18,162	8,107	5,062	15,289	20,351	2.51
Dec	936	368	1,768	2,136	6,953	4,567	13,123	17,690	7,889	4,935	14,891	19,826	2.51
Jan 20	960	393	1,807	2,200	7,264	4,805	13,598	18,403	8,224	5,198	15,405	20,603	2.51
Feb													
Mar													
Apr													
May													
Jun													
SFY20 TOTAL	6,924	2,792	13,120	15,912	50,624	33,156	95,366	128,522	57,548	35,948	108,486	144,434	
SFY20 AVG	989	399	1,874	2,273	7,232	4,737	13,624	18,360	8,221	5,135	15,498	20,633	2.51

SOURCES: INDIVIDUAL PAGES FOR EACH TANF CASH AID CODE.

-22-

TOTAL TANF CASH CASELOAD HISTORY AID CODES: TN, TN1, TN2, CON, COK, COA, COS, TP, TL, SG STATE FISCAL YEAR 2020

	(13)	(14)	(15)	(16)	(17)	(18)	(19)	(20)	(21)	(22)	(23)	(24)	(25)
	GROSS TOTAL	GROSS TOTAL	GROSS	TOTAL	TOTAL		NET TOTAL	NET TOTAL	NET	AVG	AVG	AVG	AVG
	GRANTS PAID	GRANTS PAID	TOTAL	CANCELLATIONS	CANCELLATIONS		GRANTS PAID	GRANTS PAID	TOTAL	GRANT	GRANT	GRANT	GRANT
	WITH PUBLIC	WITHOUT PUBLIC	GRANTS	WITH	WITHOUT	TOTAL	WITH PUBLIC	WITHOUT PUBLIC	GRANTS	PER RECIP	PER RECIP	PER	PER
MONTH	HOUSING	HOUSING	PAID	PUBLIC HOUSING	PUBLIC HOUSING	CANCELLATIONS	HOUSING	HOUSING	PAID	WITH PH	W/O PH	RECIP	FAMILY
Jul 19	\$353,410.00	\$2,379,193.00	\$2,732,603.00	\$0.00	\$0.00	\$0.00	\$353,410.00	\$2,379,193.00	\$2,732,603.00	\$145.02	\$128.61	\$130.52	\$326.16
Aug	\$343,267.00	\$2,385,600.00	\$2,728,867.00	\$0.00	\$0.00	\$0.00	\$343,267.00	\$2,385,600.00	\$2,728,867.00	\$146.88	\$131.09	\$132.89	\$332.71
Sep	\$334,501.00	\$2,418,575.00	\$2,753,076.00	\$0.00	\$0.00	\$0.00	\$334,501.00	\$2,418,575.00	\$2,753,076.00	\$147.10	\$131.24	\$132.98	\$334.19
Oct	\$337,092.00	\$2,441,619.00	\$2,778,711.00	\$0.00	\$0.00	\$0.00	\$337,092.00	\$2,441,619.00	\$2,778,711.00	\$144.12	\$127.57	\$129.37	\$326.52
Nov	\$331,236.00	\$2,381,974.00	\$2,713,210.00	\$0.00	\$0.00	\$0.00	\$331,236.00	\$2,381,974.00	\$2,713,210.00	\$151.32	\$131.15	\$133.32	\$334.67
Dec	\$323,669.00	\$2,340,513.00	\$2,664,182.00	\$0.00	\$0.00	\$0.00	\$323,669.00	\$2,340,513.00	\$2,664,182.00	\$151.53	\$132.31	\$134.38	\$337.71
Jan 20	\$322,329.00	\$2,355,869.00	\$2,678,198.00	\$0.00	\$0.00	\$0.00	\$322,329.00	\$2,355,869.00	\$2,678,198.00	\$146.51	\$128.02	\$129.99	\$325.66
Feb													
Mar													
Apr													
May													
Jun													
SFY20 TOTAL	\$2,345,504.00	\$16,703,343.00	\$19,048,847.00	\$0.00	\$0.00	\$0.00	\$2,345,504.00	\$16,703,343.00	\$19,048,847.00	\$1,032.48	\$909.97	\$923.44	\$2,317.63
SFY20 AVG	\$335,072.00	\$2,386,191.86	\$2,721,263.86	\$0.00	\$0.00	\$0.00	\$335,072.00	\$2,386,191.86	\$2,721,263.86	\$147.50	\$130.00	\$131.92	\$331.09

NOTE: ALL NON-CASH AID CODE PAYMENTS ARE ADDED TO COLUMN #4 & 7 & 14.

SOURCES: AFR18A FOR CASES, RECIPIENTS & EXPENDITURES. AFR10A FOR CANCELLATIONS.

K:\BUDGET\R&S\Caseload by Aid Code\DWSS Secondary

-23-

TOTAL TANF CASH, ADULT MED (PREVIOUSLY TANF MED), ACA & PRESUMPTIVE MED CASELOAD HISTORY TANF CASH AID CODES: COA, COK, CON, COS, SG, TL, TN, TN1, TN2, TP - NOT MED ELIGIBLE STATE FISCAL YEAR 2020

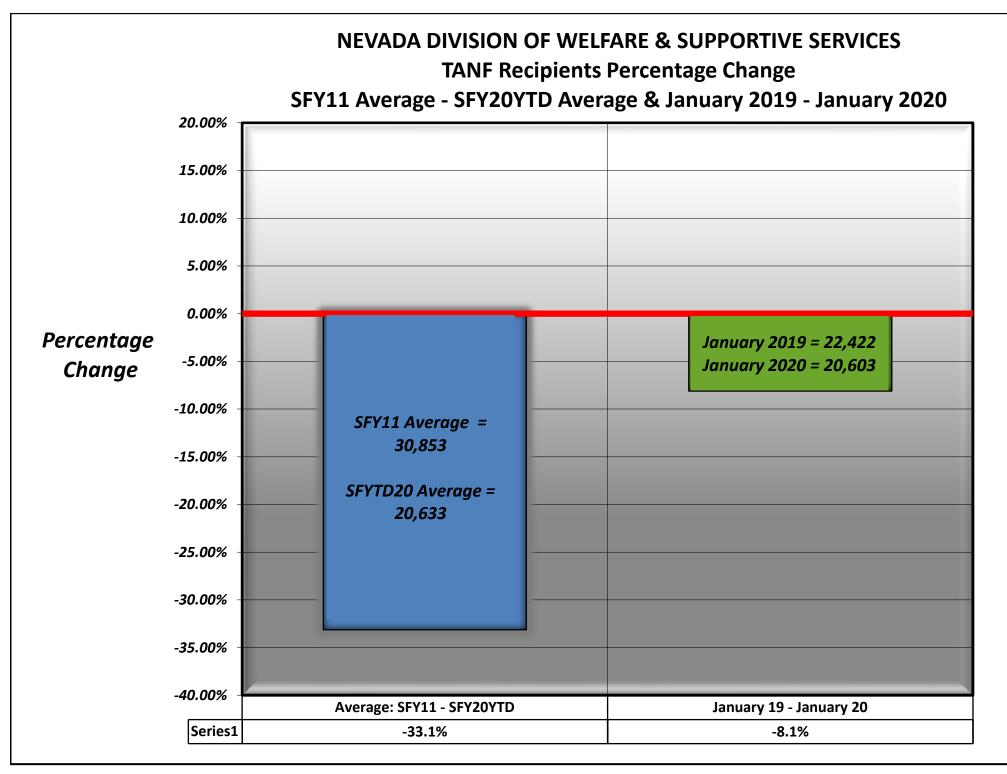
			(1)				(2)				(3)				(4)				(5)					
	TOTAL		(1) CASH CA	SES &	тот		(2)	CAID	то	TAL ACA		п	TOTAL	ADULT M	(4)	MED	TOTAI	. OF ADUI		AID &				ADULT
		RECIP	IENTS		1012	AL ADUI			10	TAL ACA	MEDICAI	D	IOIAL	ADULI M	ED WAC		ACA MED	ICAID WI	TH PWC (w/o Retro)	TANF	ADULT	ACA	MED
	(NOT M	AEDICA	ID ELIG	(IBLE)														(R&S USI	E ONLY)		CASH	MED	MED	& ACA
	CASE /	ADULT	CHILD	RECIP	CASE	ADULT	CHILD	RECIP	CASE	ADULT	CHILD	RECIP	CASE	ADULT	CHILD	RECIP	CASE	ADULT	CHILD	RECIP	AFS	AFS	AFS	AFS
Jul 19	8,378	5,162	15,775	20,937	47,961	51,364	5,406	56,770	201,926	211,189	12,199	223,388	249,887	262,553	17,605	280,158	375,711	281,984	249,600	531,584	2.50	1.18	1.11	1.12
Aug	8,202	5,064	15,471	20,535	47,938	51,233	5,399	56,632	201,811	210,991	12,180	223,171	249,749	262,224	17,579	279,803	375,684	281,910	249,553	531,463	2.50	1.18	1.11	1.12
Sep	8,238	5,148	15,555	20,703	47,875	51,118	5,464	56,582	201,715	210,885	12,076	222,961	249,590	262,003	17,540	279,543	375,231	281,713	249,106	530,819	2.51	1.18	1.11	1.12
Oct	8,510	5,379	16,100	21,479	47,648	50,830	5,488	56,318	202,184	211,217	12,106	223,323	249,832	262,047	17,594	279,641	375,132	281,704	248,325	530,029	2.52	1.18	1.10	1.12
Nov	8,107	5,062	15,289	20,351	47,010	50,093	5,383	55,476	200,957	209,841	12,190	222,031	247,967	259,934	17,573	277,507	372,008	279,124	246,036	525,160	2.51	1.18	1.10	1.12
Dec	7,889	4,935	14,891	19,826	46,996	50,038	5,374	55,412	201,404	210,278	12,330	222,608	248,400	260,316	17,704	278,020	372,190	279,390	245,814	525,204	2.51	1.18	1.11	1.12
Jan 20	8,224	5,198	15,405	20,603	46,952	49,977	5,456	55,433	201,842	210,549	12,597	223,146	248,794	260,526	18,053	278,579	372,616	279,615	245,858	525,473	2.51	1.18	1.11	1.12
Feb																								
Mar																								
Apr																								
May																								
Jun																								
SFY20 AVG	57,548	35,948	108,486	144,434	332,380	354,653	37,970	392,623	1,411,839	1,474,950	85,678	1,560,628	1,744,219	1,829,603	123,648	1,953,251	2,618,572	1,965,440	1,734,292	3,699,732				
SFY20 AVG	8,221	5,135	15,498	20,633	47,483	50,665	5,424	56,089	201,691	210,707	12,240	222,947	249,174	261,372	17,664	279,036	374,082	280,777	247,756	528,533	2.51	1.18	1.11	1.12

SOURCES: INDIVIDUAL PAGES FOR EACH TANF CASH AND MEDICAID ONLY AID CODE.

*NOTE: CASH AID CODES HAVE A DUAL AID CODE FOR TANF MED.

TANF MED RENAMED "ADULT MED" DUE TO CHANGES MADE BY THE AFFORDABLE HEALTH CARE ACT (ACA).

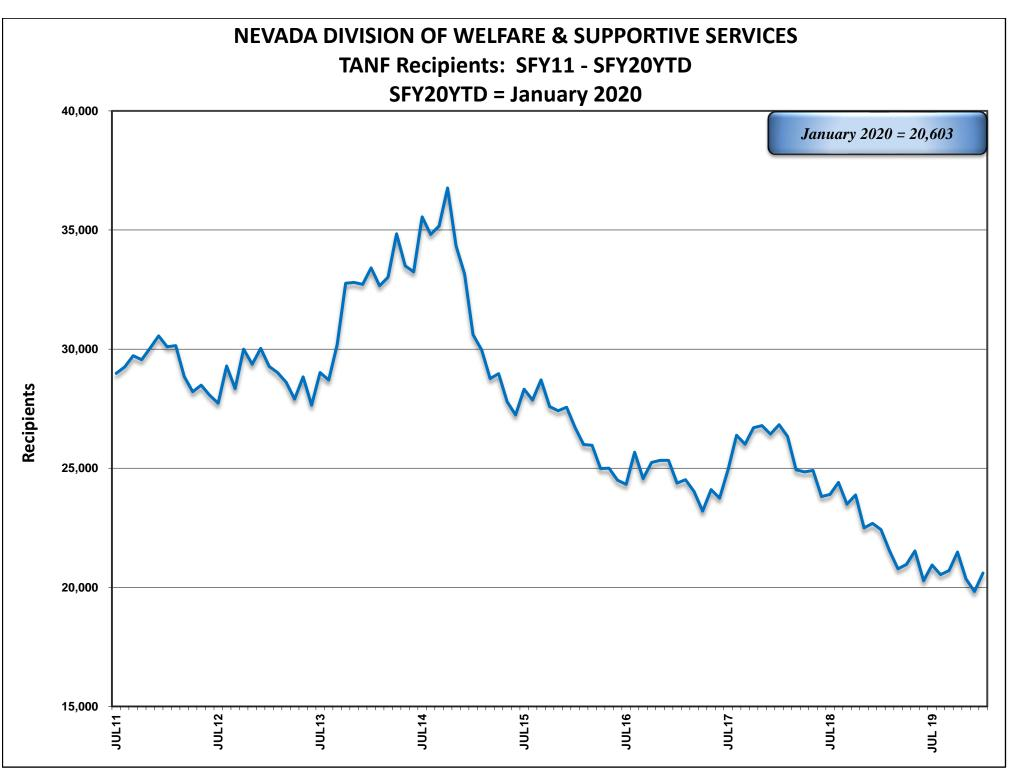
"Presumptive Eligibility" aid codes are a combination of Adult Med and ACA Med aid codes. See page 21b for breakout.

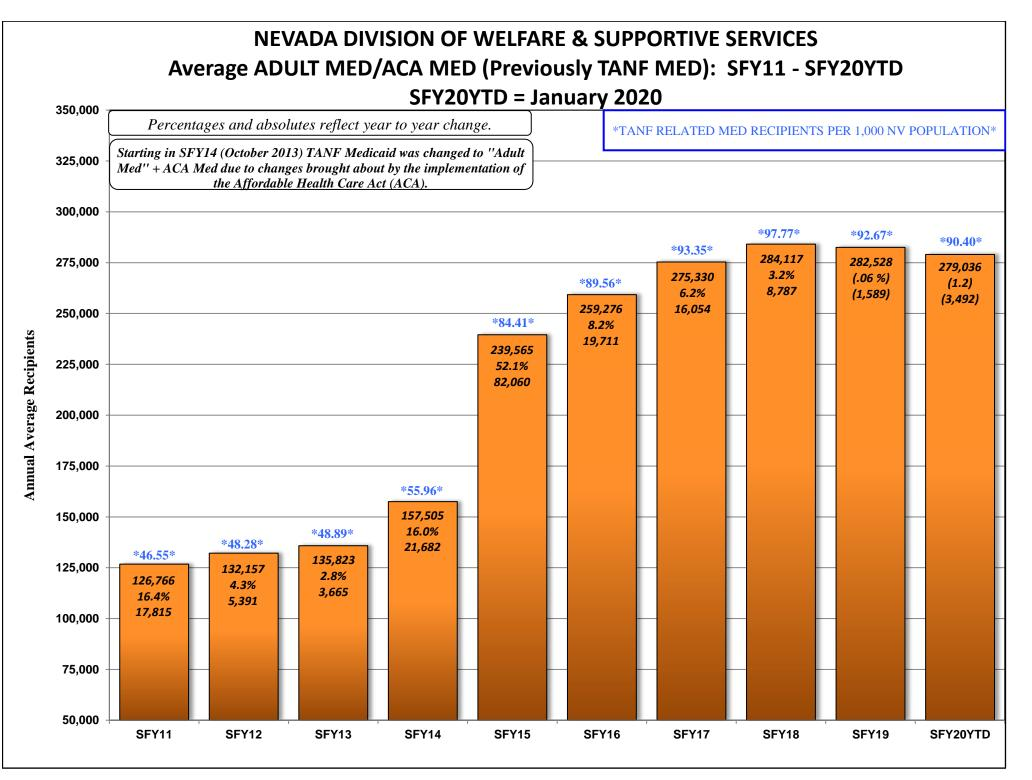


NEVADA DIVISION OF WELFARE & SUPPORTIVE SERVICES Average TANF Recipients: SFY11 - SFY20YTD SFY20YTD = January 2020



-24b-





PREGNANT WOMAN AND CHILDREN (PWC) CASELOAD HISTORY

AID CODE: CH

STATE FISCAL YEAR 2020

	(1)	(2)	(3)	(4)	(5)
					AVERAGE
				TOTAL	FAMILY
MONTH	CASES	ADULTS	CHILDREN	RECIPIENTS	SIZE
Jul 19	125,824	19,431	231,995	251,426	2.00
Aug	125,935	19,686	231,974	251,660	2.00
Sep	125,641	19,710	231,566	251,276	2.00
Oct	125,300	19,657	230,731	250,388	2.00
Nov	124,041	19,190	228,463	247,653	2.00
Dec	123,790	19,074	228,110	247,184	2.00
Jan 20	123,822	19,089	227,805	246,894	1.99
Feb					
Mar					
Apr					
May					
Jun					
SFY20 TOT	874,353	135,837	1,610,644	1,746,481	
SFY20 AVG	124,908	19,405	230,092	249,497	2.00

Note:

Pregnant Women and Children (PWC) previously known as CHAP.

Sources:

(1) DWSS Secondary spreadsheet, Cases Tab - Aid Code CH Cases.

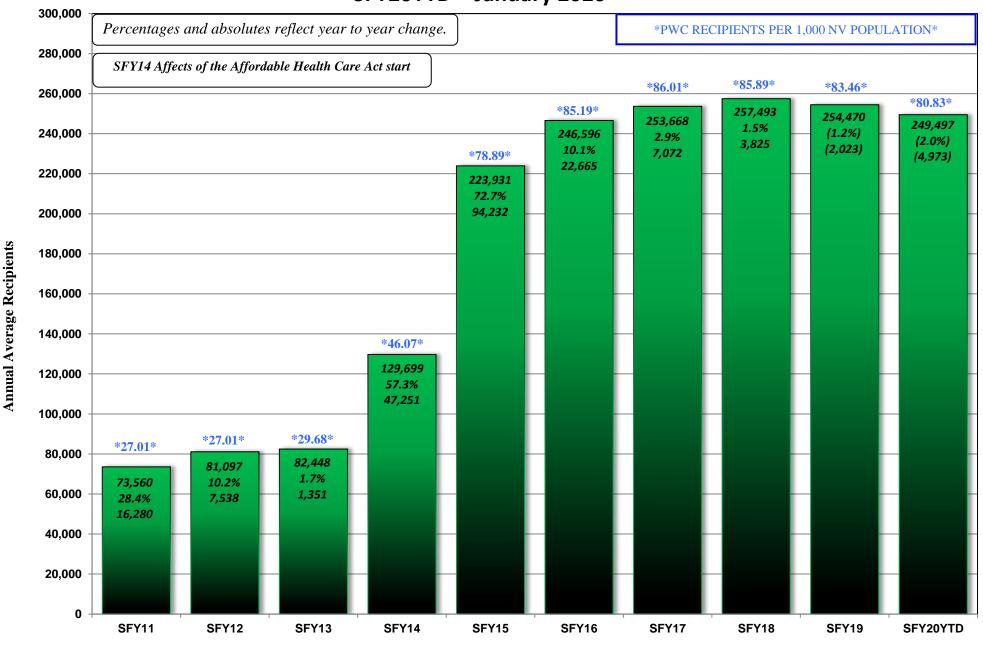
(2) DWSS Secondary spreadsheet, Adults Tab - Aid Code CH Adults.

(3) DWSS Secondary spreadsheet, Children Tab - Aid Code CH Children.

(4) Column (2) + Column (3).

(5) Column 4/Column 1.

NEVADA DIVISION OF WELFARE & SUPPORTIVE SERVICES Average PWC Recipients: SFY11 - SFY20YTD SFY20YTD = January 2020



AGED CASELOAD HISTORY

AID CODES: EM1, SI1, WB1, SS1, IN1, AD1, PK1, SU1, GC1, WS1, WW1

	(1)	(2)	(3)	(4)	(5)	(6)*
					Total	DWSS
	Tot XIX	Inst	Non-Inst	AGCF	Non-Inst	HCBW
Month	Cases	Cases	Cases	Cases	Cases	Cases
Jul 19	14,030	1,345	12,668	17	12,685	2,617
Aug	14,075	1,346	12,712	17	12,729	2,614
Sep	14,169	1,338	12,815	16	12,831	2,608
Oct	14,366	1,368	12,982	16	12,998	2,593
Nov	14,441	1,366	13,060	15	13,075	2,565
Dec	14,517	1,363	13,140	14	13,154	2,581
Jan 20	14,552	1,358	13,181	13	13,194	2,567
Feb						
Mar						
Apr						
May						
Jun						
SFY20 TOT	100,150	9,484	90,558	108	90,666	18,145
SFY20 AVG	14,307	1,355	12,937	15	12,952	2,592

STATE FISCAL YEAR 2020

Sources:

(1) DWSS Secondary spreadsheet, Cases tab: Total Cases for Aid codes EM1, SI1, WB1, SS1, IN1, AD1, PK1, SU1, GC1, WS1.

-Total of Columns 2, 3 & 4.

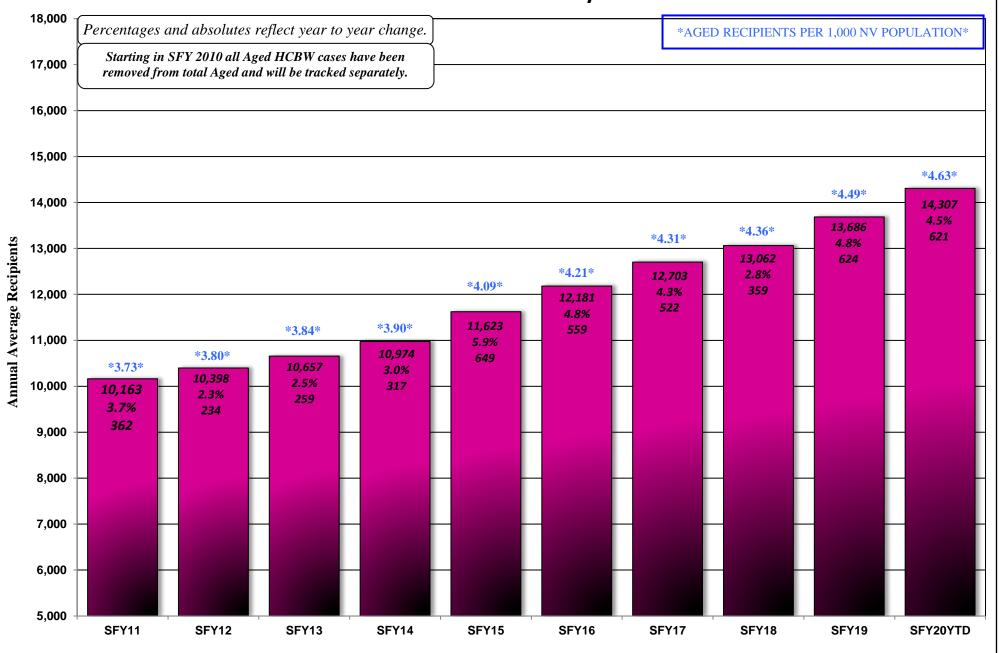
- (2) DWSS Secondary spreadsheet, Cases tab: Aid Codes SI1, SS1, WB1
- (3) DWSS Secondary spreadsheet, Cases tab: Total Cases for Aid codes AD1, EM1, IN1, PK1, SU1, WS1.
- (4) DWSS Secondary spreadsheet, Cases tab: Total Cases for Aid codes GC1.

(5) Total of Columns 3 & 4.

(6) DWSS Secondary spreadsheet, Cases tab: Aid codes AL1, HC1, HD1, HG1, HR1.

HCBW cases are included for information purposes only and are NOT included in Total XIX Cases

NEVADA DIVISION OF WELFARE & SUPPORTIVE SERVICES Average Aged Recipients: SFY11 - SFY20YTD SFY20YTD = January 2020



BLIND CASELOAD HISTORY

AID CODES: EM3, SI3, WB3, SS3, IN3, AD3, KB3, PK3, SU3, GC3, WW3, WS3

	(1)	(2)	(3)	(4)	(5)	(6)*
					Total	DWSS
	Total XIX	Inst	Non-Inst	AGCF	Non-Inst	HCBW
Month	Cases	Cases	Cases	Cases	Cases	Cases
Jul 19	347	10	337	0	337	43
Aug	339	10	329	0	329	46
Sep	348	10	338	0	338	48
Oct	355	10	345	0	345	51
Nov	351	11	340	0	340	53
Dec	352	10	342	0	342	54
Jan 20	351	11	340	0	340	54
Feb						
Mar						
Apr						
May						
Jun					<u> </u>	
SFY20 TOT	2,443	72	2,371	0	2,371	349
SFY20 AVG	349	10	339	0	339	50

STATE FISCAL YEAR 2020

Sources:

(1) DWSS Secondary spreadsheet, Cases tab: Total Cases for Aid Codes EM3, SI3, WB3, SS3, IN3, AD3, KB3, PK3, SU3, GC3.

-Total of columns 2, 3 & 4.

- (2) DWSS Secondary spreadsheet, Cases tab: Total Cases for Aid Codes SI3, SS3, WB3
- (3) DWSS Secondary spreadsheet, Cases tab: Total Cases for Aid codes AD3, EM3, IN3, KB3, PK3, SU3, WS3, WW3.
- (4) DWSS Secondary spreadsheet, Cases tab: Total Cases for Aid codes GC3.

(5) Total of Columns 3 & 4.

(6) DWSS Secondary spreadsheet, Cases tab: Total Cases for Aid codes HD3, HG3, HR3.

HCBW cases are included for information purposes only and are NOT included in Total XIX Cases

DISABLED CASELOAD HISTORY

AID CODES: EM9, QD9, SI9, WB9, SS9, IN9, AD9, KB9, PR9, PK9, SU9, WS9, WW9

	(1)	(2)	(3)	(4)	(5)	(6)*
					Total	DWSS
	Total XIX	Inst	Non-Inst	AGCF	Non-Inst	HCBW
Month	Cases	Cases	Cases	Cases	Cases	Cases
Jul 19	41,509	806	40,694	9	40,703	2,903
Aug	41,420	800	40,612	8	40,620	2,917
Sep	41,511	804	40,698	9	40,707	2,957
Oct	41,545	810	40,727	8	40,735	2,968
Nov	41,502	815	40,678	9	40,687	2,980
Dec	41,530	831	40,692	7	40,699	2,989
Jan 20	41,359	847	40,505	7	40,512	3,025
Feb						
Mar						
Apr						
May						
Jun						
SFY20 TOT	290,376	5,713	284,606	57	284,663	20,739
SFY20 AVG	41,482	816	40,658	8	40,666	2,963

STATE FISCAL YEAR 2020

Sources:

(1) DWSS Secondary spreadsheet, Cases tab: Total Cases for Aid Codes EM9, QD9, S19, WB9, SS9, IN9, AD9, KB9, PK9, PR9, SU9, WS9, WW9

-(includes OBRAS). Total of columns 2, 3 & 4

(2) DWSS Secondary spreadsheet, Cases tab: Total Cases for Aid Codes SI9, SS9, WB9

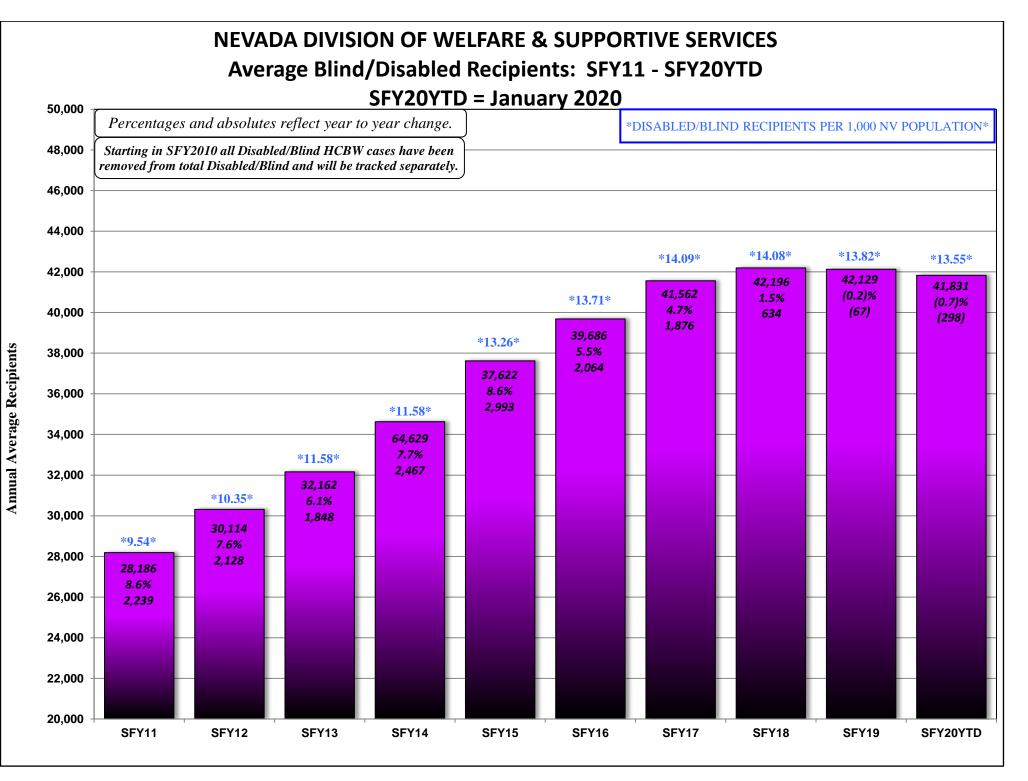
(3) DWSS Secondary spreadsheet, Cases tab: Total Cases for Aid codes AD9, EM9, IN9, KB9, PK9, PR9, QD9, SU9, WS9, WW9.

(4) DWSS Secondary spreadsheet, Cases tab: Total Cases for Aid codes GC9.

(5) Total of Columns 3 & 4.

(6) DWSS Secondary spreadsheet, Cases tab: Total Cases for Aid codes HD9, HR9.

HCBW cases are included for information purposes only and are NOT included in Total XIX Cases



MAABD CASELOAD HISTORY

INCLUDES ALL AGED, BLIND, DISABLED AID CODES

STATE FISCAL YEAR 2020

	(1)	(2)	(3)	(4)	(5)	(6)*
					Total	DWSS
	Total XIX	Inst	Non-Inst	AGCF	Non-Inst	HCBW
Month	Cases	Cases	Cases	Cases	Cases	Cases
Jul 19	55,886	2,161	53,699	26	53,725	5,563
Aug	55,834	2,156	53,653	25	53,678	5,577
Sep	56,028	2,152	53,851	25	53,876	5,613
Oct	56,266	2,188	54,054	24	54,078	5,612
Nov	56,294	2,192	54,078	24	54,102	5,598
Dec	56,399	2,204	54,174	21	54,195	5,624
Jan 20	56,262	2,216	54,026	20	54,046	5,646
Feb						
Mar						
Apr						
May						
Jun						
SFY20 TOT	392,969	15,269	377,535	165	377,700	39,233
SFY20 AVG	56,138	2,181	53,934	24	53,957	5,605

Sources: Sum of Aged, Blind & Disabled Reports

*Note: HCBW cases are included for information purposes only and are NOT included in Total XIX Cases.

HOME & COMMUNITY BASED WAIVER (HCBW) CASELOAD HISTORY AID CODES: HD1, HD3, HD9, HC1, HG1, HG3, AL1, HR1, HR3, HR9

	DWSS WIN	DHCFP WIN	DWSS HCBW - FE	DHCFP HCBW - FE	DWSS IID	DHCFP IID	DWSS	DHCFP
				(Formerly CHIP)	(Formerly MR/RC)	(Formerly	HCBW	HCBW
	HD1, HD3, HD9		AL1, HC1, HG1, HG3		HR1, HR3, HR9	MR/RC)	TOTAL	TOTAL
Month	Cases	Cases	Cases	Cases	Cases	Cases	Cases	Cases
Jul 19	859	854	2,366	2,279	2,338	2,330	5,563	5,463
Aug	864	869	2,360	2,295	2,353	2,346	5,577	5,510
Sep	881	876	2,353	2,286	2,379	2,346	5,613	5,508
Oct	888	879	2,334	2,249	2,390	2,363	5,612	<i>5,491</i>
Nov	891	885	2,303	2,248	2,404	2,384	5,598	5,517
Dec	898	890	2,319	2,237	2,407	2,386	5,624	5,513
Jan 20	913	900	2,304	2,261	2,429	2,396	5,646	5,557
Feb		0		0		0		0
Mar		0		0		0		0
Apr		0		0		0		0
Мау		0		0		0		0
Jun		0		0		0		0
SFY20 TOT	6,194	6,153	16,339	15,855	16,700	16,551	39,233	38,559
SFY20 AVG	885	<i>879</i>	2,334	2,265	2,386	2,364	5,605	5,508

STATE FISCAL YEAR 2020

NOTE: DHCFP HCBW CASES ARE PROVIDED BY DHCFP AND MAY HAVE UP TO A 2 TO 3 MONTH LAG.

NOTE: EFFECTIVE AUGUST 2014, THE AL WAIVER IS COMBINED WITH THE CHIP WAIVER

NOTE: EFFECTIVE MAY 2016 CHIP WAIVER WAS RENAMED TO HCBW-FE (HOME AND COMMUNITY BASED WAIVER FOR THE FRAIL ELDERLY)

NOTE: DWSS HCBW CASES ARE FROM AFR56A MONTHLY AID CODE REPORT FOR THE CURRENT MONTH.

DWSS SOURCE: AFR56A, Total Cases for Aid Codes HD1, HD3, HD9, HC1, HG1, HG3, AL1, HR1, HR3, HR9.

DHCFP SOURCE: Monthly HCBW report from DHCFP.

WIN = Persons with Physical Disabilities

HCBW-FE (Formerly CHIP) = Home and Community Based Waiver for the Frail Elderly

IID (Formerly MR/RC) = Individuals with Intellectual Disabilities

QUALIFIED MEDICARE BENEFICIARY (QMB) CASELOAD HISTORY

AID CODES: QM1, QM3 & QM9

STATE FISCAL YEAR 2020

	Aged	Blind	Disabled	MAABD
Month	Cases (QM1)	Cases (QM3)	Cases (QM9)	Cases
Jul 19	15,152	48	10,742	25,942
Aug	15,122	52	10,683	25,857
Sep	15,338	50	10,591	25,979
Oct	15,423	46	10,474	25,943
Nov	15,698	42	10,414	26,154
Dec	15,746	41	10,318	26,105
Jan 20	15,890	43	10,274	26,207
Feb				
Mar				
Apr				
May				
Jun				
SFY20 TOT	108,369	322	73,496	182,187
SFY20 AVG	15,481	46	10,499	26,027

SOURCES: DWSS Secondary spreadsheet, Cases tab - Total Cases for Aid Codes QM1, QM3, QM9.

NOTES: 1. QMB income level is 100% of poverty.

SPECIAL LOW-INCOME MEDICARE BENEFICIARY (SLMB) CASELOAD HISTORY AID CODES: Q11, Q13, Q19, SL1, SL3, SL9 STATE FISCAL YEAR 2020

	QI1	QI3	QI9	QI	SLMB	SLMB	SLMB	SLMB	
	Aged	Blind	Disabled	MAABD	Aged (SL1)	Blind (SL3)	Disabled (SL9)	MAABD	
Month	Cases	Cases	Cases	Cases	Cases	Cases	Cases	Cases	
Jul 19	3,665	12	2,746	6,423	6,018	27	5,133	11,178	
Aug	3,681	14	2,703	6,398	6,045	27	5,116	11,188	
Sep	3,676	14	2,688	6,378	6,102	27	5,114	11,243	
Oct	3,685	14	2,680	6,379	6,174	29	5,099	11,302	
Nov	3,732	15	2,664	6,411	6,229	30	5,066	11,325	
Dec	3,790	15	2,657	6,462	6,319	32	5,036	11,387	
Jan 20	3,832	14	2,682	6,528	6,409	32	5,047	11,488	
Feb									
Mar									
Apr									
May									
Jun									
SFY20 TOT	26,061	98	18,820	44,979	43,296	204	35,611	79,111	
SFY20 AVG	3,723	14	2,689	6,426	6,185	29	5,087	11,302	

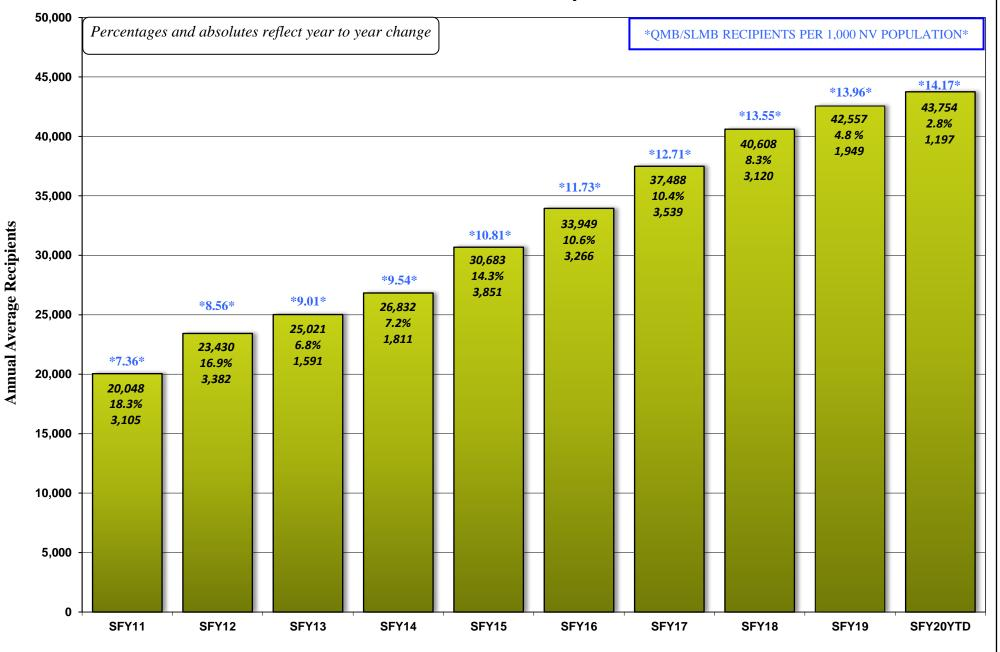
	SLMB/QI	SLMB/QI	SLMB/QI	SLMB/QI
	Aged	Blind	Disabled	MAABD
Month	Cases	Cases	Cases	Cases
Jul 19	9,683	39	7,879	17,601
Aug	9,726	41	7,819	17,586
Sep	9,778	41	7,802	17,621
Oct	9,859	43	7,779	17,681
Nov	9,961	45	7,730	17,736
Dec	10,109	47	7,693	17,849
Jan 20	10,241	46	7,729	18,016
Feb				
Mar				
Apr				
May				
Jun				
SFY20 TOT	69,357	302	54,431	124,090
SFY20 AVG	9,908	43	7,776	17,727

QI Source: DWSS Secondary spreadsheet, Cases tab - Total cases for Aid Codes QI1, QI3, QI9 NOTE: QI income level is 120% - 135% of poverty. Part B Premium only.

SLMB Source: DWSS Secondary spreadsheet, Cases Tab - Total Cases for Aid Codes SL1, SL3,SL9 (OBRA counted in Disabled)

NOTE: SLMB income level is 100% - 120% of poverty. Part B

NEVADA DIVISION OF WELFARE & SUPPORTIVE SERVICES Average QMB & SLMB Recipients: SFY11 - SFY20YTD SFY20YTD = January 2020



HEALTH INSURANCE WORK ADVANCEMENT PROGRAM (HIWA) CASELOAD HISTORY

AID CODE: WY9

STATE FISCAL YEAR 2020

	HIWA (WY9)
Month	Cases
Jul 19	4
Aug	4
Sep	4
Oct	4
Nov	4
Dec	3
Jan 20	3
Feb	
Mar	
Apr	
May	
Jun	
SFY20 TOT	26
SFY20 AVG	4

SOURCES: DWSS Secondary spreadsheet, Cases tab - Total Cases for Aid Code WY9.

COUNTY MATCH CASELOAD HISTORY

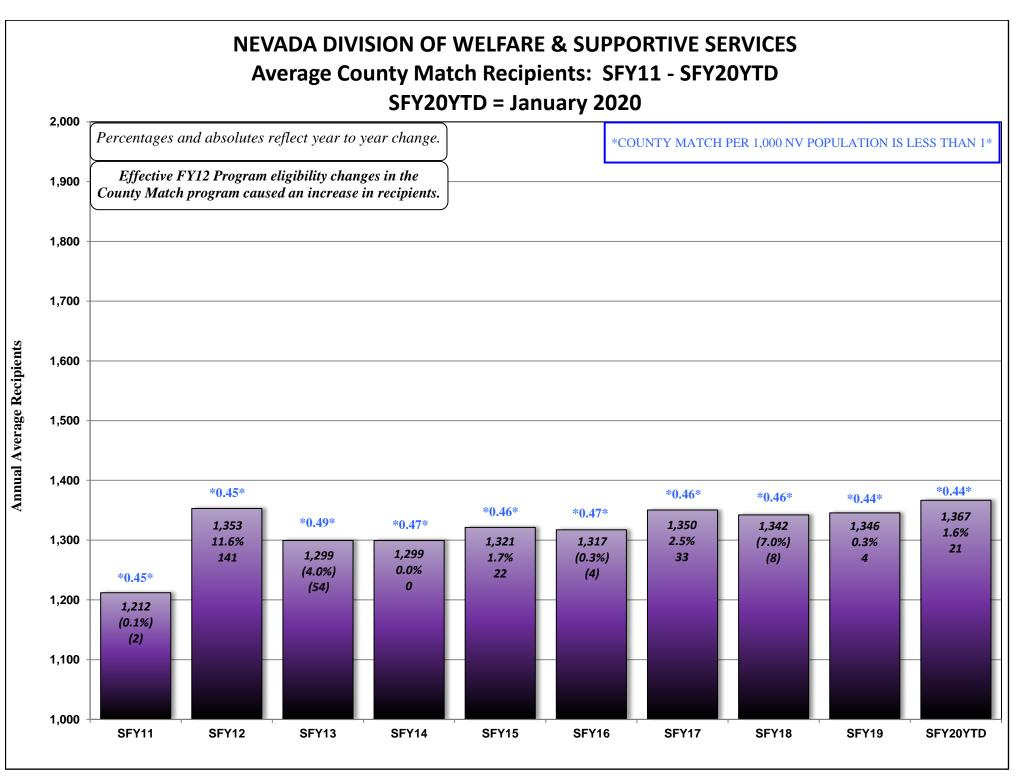
AID CODES: CM1, CM3 & CM9

STATE FISCAL YEAR 2020

	Aged	Blind	Disabled	MAABD	
Month	Cases (CM1)	Cases (CM3)	Cases (CM9)	Cases	
Jul 19	1,094	2	250	1,346	
Aug	1,098	2	250	1,350	
Sep	1,114	2	247	1,363	
Oct	1,137	2	241	1,380	
Nov	1,120	2	241	1,363	
Dec	1,126	2	245	1,373	
Jan 20	1,147	2	243	1,392	
Feb					
Mar					
Apr					
May					
Jun					
SFY20 TOT	7,836	14	1,717	9,567	
SFY20 AVG	1,119	2	245	1,367	

Sources:

DWSS Secondary spreadsheet, Cases tab: Total Cases for Aid Codes CM1, CM3, CM9.



-34a-

CHILD WELFARE CASELOAD HISTORY

AID CODES: 22, 26, 27, 52-59, 69, 60-68, 70, 72, 73, 75, 85

STATE FISCAL YEAR 2020

					Title XIX Recipients				Non-XIX Recipients]
	Aid Code	Aid Code	Aid Code	Total Aid Code	DWSS Aid	ROP	Tot Aid Code 61	Tot CW	Aid Codes	Total Title XIX
Month	20s	50s	60s (not 61)	20s, 50s & 60s (No 61)	Code 61 (No ROP)	85	(Includes ROP)	XIX	66, 68 + 70s	& Non-XIX
Jul 19	25	7,962	3,700	11,687	183	95	278	11,965	46	12,011
Aug	25	7,967	3,711	11,703	179	88	267	11,970	48	12,018
Sep	27	8,085	3,632	11,744	173	90	263	12,007	46	12,053
Oct	37	8,086	3,646	11,769	164	94	258	12,027	51	12,078
Nov	32	8,181	3,635	11,848	158	93	251	12,099	53	12,152
Dec	26	8,202	3,615	11,843	159	93	252	12,095	48	12,143
Jan 20	47	8,210	3,690	11,947	168	96	264	12,211	50	12,261
Feb										0
Mar										0
Apr										0
May										0
Jun										0
SFY20 TOT	219	56,693	25,629	82,541	1,184	649	1,833	84,374	342	84,716
SFY20 AVG	31	8,099	3,661	11,792	169	93	262	12,053	49	12,102

Aid Code 20s = 22, 26, 27: Emergency

Aid Code 50s = 52 - 59, 69: IVE Eligibles

Aid Code 60s = 60, 62 - 65, 67: Foster Institutional Care

Aid Code 61 = Children Placed with Other Agencies

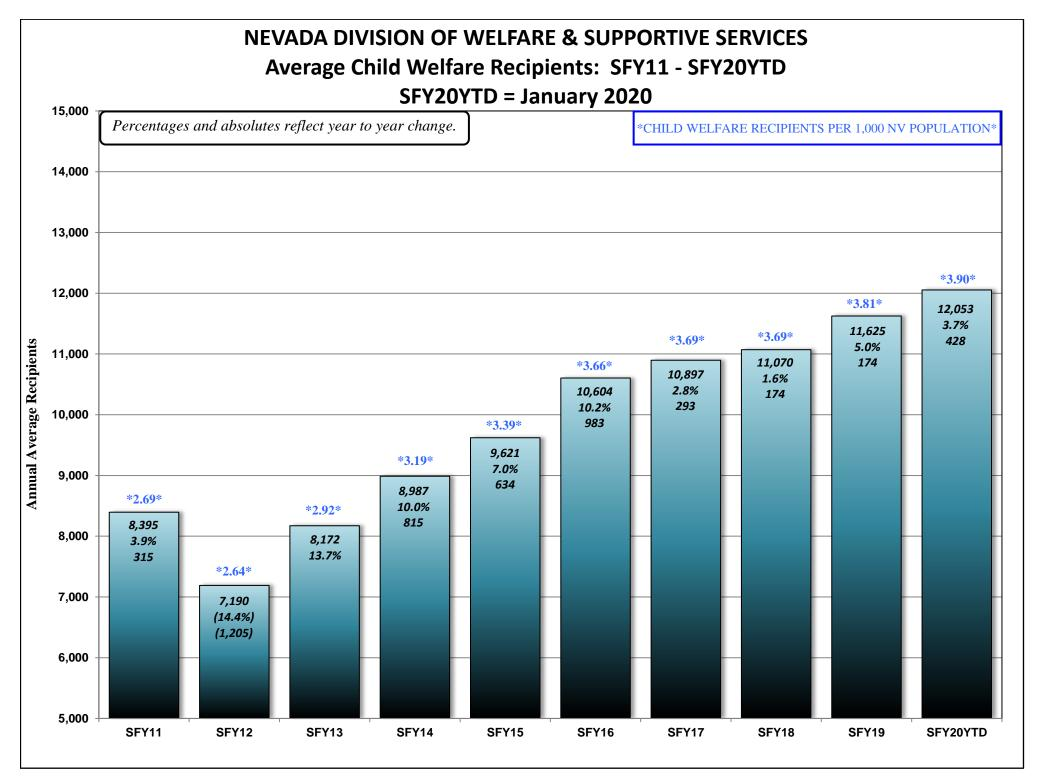
Aid Code 70s = 66, 68, 70, 72, 73, 75: Non-XIX

Rite of Passage (ROP 85) = AME96A Monthly Report

SOURCES:DHCFP Monthly Report WL80183A for all Aid Codes except 61 & ROP 85.NOMADS AME96A (WNM00M30) for Aid Code 61 and ROP 85 (Rite-of-Passage).

DWSS Secondary spreadsheet, Total tab

NOTE: Total Title XIX & Non-XIX is for informational purposes only.



SUPPLEMENTAL NUTRITION ASSISTANCE PROGRAM (SNAP) CASELOAD HISTORY

STATE FISCAL YEAR 2020

	AUT	(1) HORIZED CAS	SEC	PAD	(2) PARTICIPATING CASES			(3) IPATING REC	IDIENTS	(4) AVG FAMILY SIZE			(5) DOLLAR	(6) AVG PER	(7) AVG PER
Month	PA	NA	TOTAL	PA	NA	TOTAL	PA	NA	TOTAL	PA	NA	TOTAL	VALUE	CASE	RECIPIENT
Jul 19	29,345	191,511	220,856	29,525	192,294	221,819	39,017	381,726	420,743	1.32	1.99	1.90	\$48,871,375	\$220.32	\$116.15
Aug	29,476	191,862	221,338	29,557	192,855	222,412	39,103	382,378	421,481	1.32	1.98	1.90	\$48,943,550	\$220.06	\$116.12
Sep	29,656	191,248	220,904	29,720	192,496	222,216	39,516	381,499	421,015	1.33	1.98	1.89	\$48,900,180	\$220.06	\$116.15
Oct	29,789	190,817	220,606	30,057	191,974	222,031	39,799	380,033	419,832	1.32	1.98	1.89	\$49,109,153	\$221.18	\$116.97
Nov	29,612	189,644	219,256	30,025	190,779	220,804	39,774	377,222	416,996	1.32	1.98	1.89	\$48,785,045	\$220.94	\$116.99
Dec	29,539	188,751	218,290	29,892	190,122	220,014	39,548	375,016	414,564	1.32	1.97	1.88	\$48,340,017	\$219.71	\$116.60
Jan 20															
Feb															
Mar															
Apr															
May															
Jun															
SFY20 TOT	177,417	1,143,833	1,321,250	178,776	1,150,520	1,329,296	236,757	2,277,874	2,514,631				292,949,320		
SFY20 AVG	29,570	190,639	220,208	29,796	191,753	221,549	39,460	379,646	419,105	1.32	1.98	1.89	48,824,887	220.38	\$116.50

(1) AME37A, REVISED CASELOAD FOR PRIOR MONTH (minus revivied caseload from prior month (under suffix) from subtotal on the same line.)-GREEN BAR REPORT - RECEIVED AROUND THE 1ST OF THE MONTH.

(2) FAME - AFE25A, NUMBER OF HOUSEHOLDS - RUN ON THE 15TH FOR PRIOR MONTH

(3) FAME - AFE25A, NUMBER OF PERSONS - RUN ON THE 15TH FOR PRIOR MONTH

(4) Column 3 divided by Column 2

(5) FAME - AFE25A, DOLLAR ISSUANCE, Total Report - RUN ON THE 15TH FOR PRIOR MONTH

(6) Column 5 divided by Column 2 TOTAL

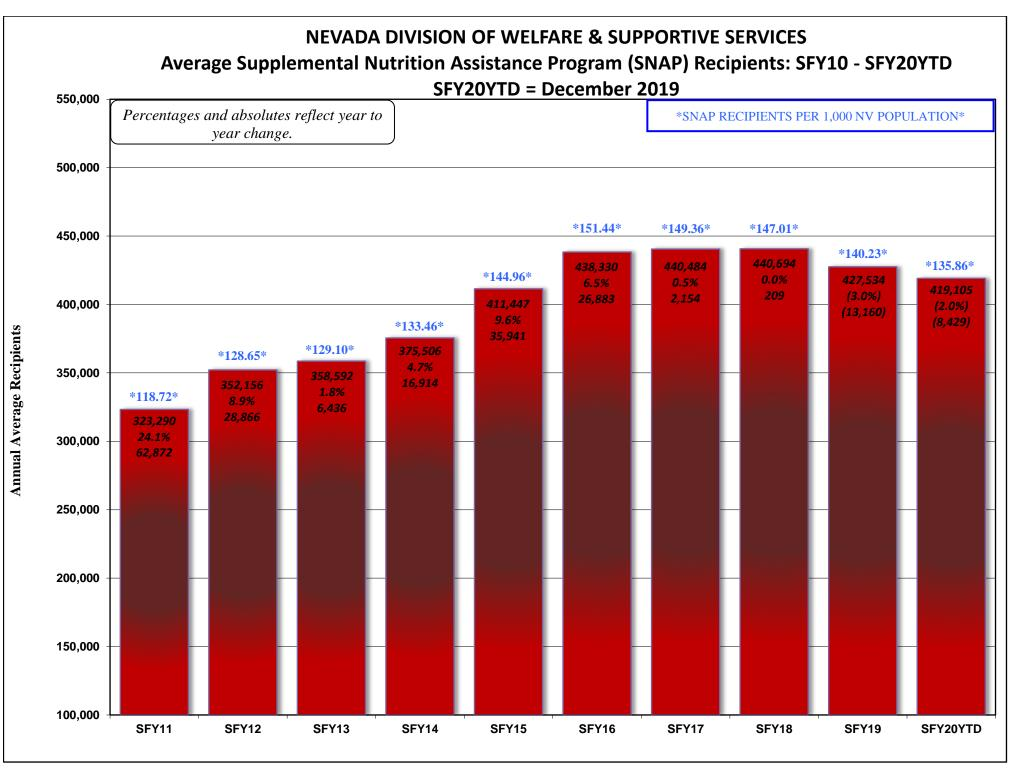
(7) Column 5 divided by Column 3 TOTAL

* SNAP Authorized Cases = cases authorized or found eligible for benefits.

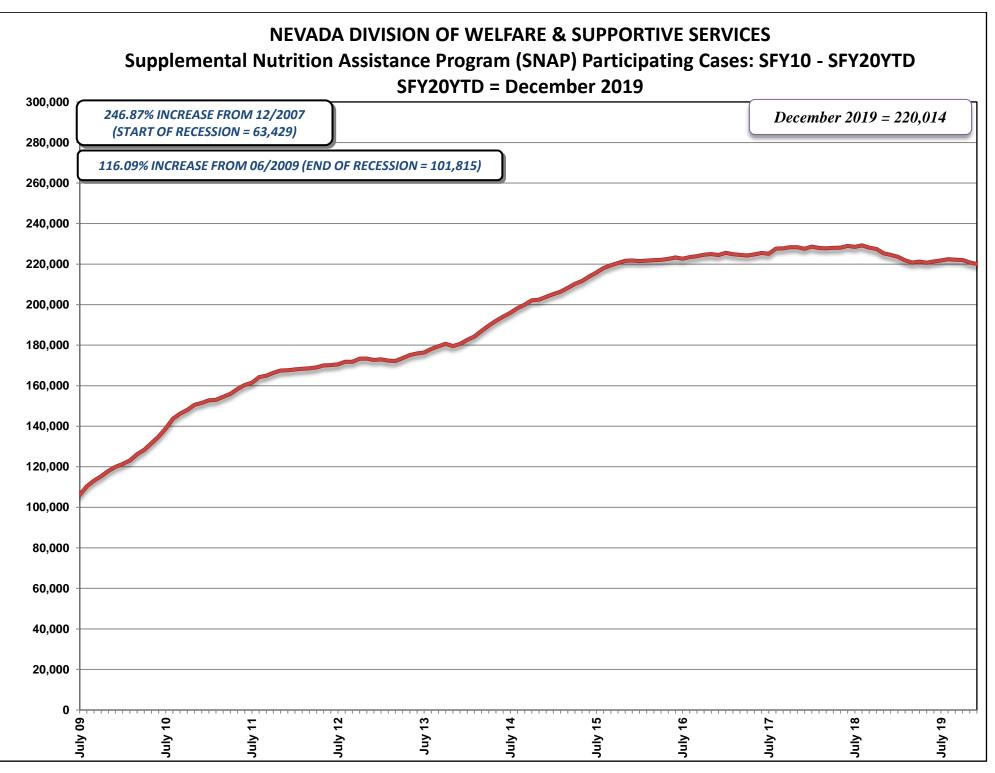
** SNAP Participating Cases = how many authorized cases actually accessed (spent) any of their SNAP benefit.

*** SNAP Authorized/Not Participants receive other services e.g. school lunch, meals on wheels, E&T, EAP, etc. Also, there are some participants who do not spend their benefit within the month.

-36-



-36a-



NEVADA CHECK UP CASELOAD HISTORY

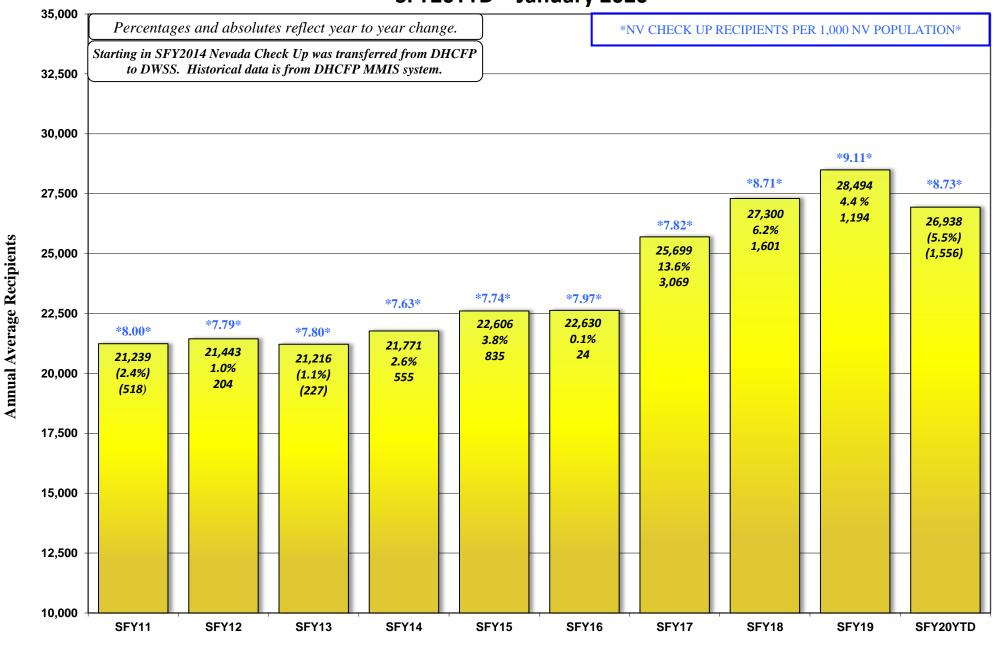
AID CODE: NC

STATE FISCAL YEAR 2020

	CHECK UP (NC)	CHECK UP (NC)	Average
Month	Cases	Recipients	Family Size
Jul 19	14,934	26,523	1.78
Aug	15,366	27,255	1.77
Sep	14,719	26,126	1.77
Oct	15,586	27,526	1.77
Nov	15,511	27,494	1.77
Dec	15,081	26,759	1.77
Jan 20	15,169	26,883	1.77
Feb			
Mar			
Apr			
May			
Jun			
SFY20 TOT	106,366	188,566	
SFY20 AVG	15,195	26,938	1.77

SOURCE: DWSS Secondary spreadsheet, Total Cases & Recipients for Aid Code NC.

NEVADA DIVISION OF WELFARE & SUPPORTIVE SERVICES Average Nevada Check Up: SFY11 - SFY20YTD SFY20YTD = January 2020



NEVADA DIVISION OF WELFARE & SUPPORTIVE SERVICES TOTAL TANF CASH, SNAP, MEDICAID & UNEMPLOYMENT COMPARISON: SFY11 - SFY20YTD SFY20YTD = January 2020

