DEPARTMENT OF HEALTH AND HUMAN SERVICES Division of Welfare and Supportive Services

Helping people. It's who we are and what we do.



Steve H. Fisher Administrator

November 18, 2019

FROM: KELLY NICHOLS, MANAGEMENT ANALYST III, COORDINATOR, RESEARCH & STATISTICS

SUBJECT: OCTOBER 2019 WELFARE CASELOAD SUMMARY

The following is a comparison of the changes in the Division of Welfare and Supportive Services' caseload:

	CHANGE	CHANGE	CHANGE
PROGRAM	FROM PRIOR	FROM SAME MONTH	SFY19 AVE/MO TO
	MONTH	ONE YEAR AGO	SFY20 AVE/MO
OCTOBER 2019			
TANF CASH GRANT	3.75%	-10.04%	-6.48%
RECIPIENTS	776	(2,398)	(1,449)
OCTOBER 2019			
OTHER MAGI/ACA MED ONLY	0.04%	-2.09%	-0.97%
RECIPIENTS. (PREVIOUSLY TANF MED)	98	(5,972)	(2,742)
OCTOBER 2019			
PWC RECIPIENTS (Formally CHAP)	-0.35%	-3.09%	-1.29%
(Without Retro)	(888)	(7,976)	(3,282)
OCTOBER 2019			
AGED CASES	1.39%	5.54%	3.46%
(Without Retro)	197	754	474
OCTOBER 2019			
DISABLED CASES	0.08%	-1.67%	-0.68%
(Without Retro)	34	(704)	(283)
OCTOBER 2019			
MEDICAID ELIGIBLES	-0.07%	-1.75%	-0.66%
(Without Retro)	(432)	(11,581)	(4,300)
OCTOBER 2019			
NV CHECKUP	5.36%	-2.20%	-5.74%
RECIPIENTS	1,400	(618)	(1,636)
SEPTEMBER 2019			
SNAP	-0.11%	-3.69%	-1.51%
PERSONS	(466)	(16,122)	(6,454)



DEPARTMENT OF HEALTH AND HUMAN SERVICES Division of Welfare and Supportive Services



Steve H. Fisher Administrator

Division of Welfare and Supportive Services

Helping people. It's who we are and what we do.

The following is a summary of caseload numbers for current month, last month and one year ago:

MONTH	TANF GRANT	%	SNAP	%	MED ELIGIBLES	%	NV CHECKUP	%
	RECIPS	CHANGE	PART PERSONS	CHANGE	W/O RETRO	CHANGE	RECIPS	CHANGE
October 18	23,877	0.00%	434,898	0.00%	660,477	0.00%	28,144	0.00%
November	22,498	-5.78%	430,141	-1.09%	655,369	-0.77%	28,937	2.82%
December	22,684	0.83%	427,773	-0.55%	651,512	-0.59%	29,122	0.64%
January 19	22,422	-1.15%	425,264	-0.59%	650,494	-0.16%	29,890	2.64%
February	21,535	-3.96%	421,506	-0.88%	648,640	-0.29%	30,588	2.34%
March	20,778	-3.52%	418,397	-0.74%	648,272	-0.06%	29,854	-2.40%
April	20,966	0.90%	419,347	0.23%	649,630	0.21%	27,350	-8.39%
May	21,529	2.69%	418,308	-0.25%	648,627	-0.15%	26,917	-1.58%
June 19	20,278	-5.81%	419,602	0.31%	647,680	-0.15%	26,425	-1.83%
July 19	20,937	3.25%	420,743	0.27%	649,791	0.33%	26,523	0.37%
August	20,535	-1.92%	421,481	0.18%	649,574	-0.03%	27,255	2.76%
September	20,703	0.82%	421,015	-0.11%	649,328	-0.04%	26,126	-4.14%
October 19	21,479	3.75%			648,896	-0.07%	27,526	5.36%
	·		·		·		_	
Oct 18-Oct 19 Avg	21,555	-0.82%	423,206	-0.29%	650,638	-0.15%	28,051	-0.12%

CASELOAD HISTORIES (WITH GRAPHS)

STATE FISCAL YEAR 2020

NOVEMBER 19, 2019 CASELOAD MEETING

<u>PROGRAM</u>			<u>PAGE</u>
TANF NEON Household Stat	istics & Expenditure	es (Aid Code TN)	1-2
TANF NEON Two Parent (On	e or Both Incapacita	ated) Household Statistics & Expenditures (Aid Code TN1)	3-4
TANF NEON Two Parent Hou	usehold Statistics &	Expenditures (Aid Code TN2)	5-6
TANF (Child Only) Non-Need	dy Relative Caregive	rs Household Statistics & Expenditures (Aid Code CON)	7-8
TANF (Child Only) Kinship Ca	are Relative Caregiv	ers Household Statistics & Expenditures (Aid Code COK)	9-10
TANF (Child Only) TANF Chil	dren Household Sta	tistics & Expenditures (Aid Code COA)	11-12
TANF (Child Only) SSI House	hold Statistics & Exp	penditures (Aid Code COS)	13-14
TANF Temporary Household	Statistics & Expend	ditures (Aid Code TP)	15-16
TANF Loan Household Statis	tics & Expenditures	(Aid Code TL)	17-18
TANF Self Sufficiency Grant	Household Statistics	s & Expenditures (Aid Code SG)	19-20
Adult Med (Previously TANF (Aid Codes TR, PM, CH, AM,	• •	Imptive Eligibility Statistics OBRA "5", AM1, CA, CH1, EM2, EM8)	21-21b
Total TANF Cash Statistics (A	Aid Codes CON, COK	, COA, COS, SG, TL, TN, TN1, TN2, TP)	22-23
Total TANF Cash and Medica	aid Statistics (All Aid GRAPHS:	TANF Recipients Percentage Change SFY11 Average - SFY20YTD Average & October 2018 - October 2019 TANF Recipients (Bar Graph) SFY11 - SFY20YTD - October 2019 TANF Recipients (Area Graph) SFY11 - SFY20YTD - October 2019 Adult Med & ACA (Previously TANF Med) SFY11 - SFY20YTD - October 2019	24-24d
PWC (Aid Code CH)	GRAPH:	PWC (Formerly CHAP) Recipients SFY11 - SFY20YTD - October 2019	25-25a

CASELOAD HISTORIES (WITH GRAPHS)

STATE FISCAL YEAR 2020

NOVEMBER 19, 2019 CASELOAD MEETING

<u>PROGRAM</u> Aged (Aid Codes EM1, IN1, SI1, PK1,	AD1. SU1. WE	B1. GC1. SS1. WS1)	<u><i>PAGE</i></u> 26-26a
, ,,, ,	GRAPH:	Aged Recipients SFY11 - SFY20YTD - October 2019	
Blind (Aid Codes EM3, IN3, SI3, PK3,	AD3, WW3, V	WS3, SU3, KB3, WB3, GC3, SS3)	27
Disabled (Aid Codes EM9, IN9, SI9, P	K9, AD9, WW GRAPH:	79, WS9, SU9, KB9, WB9, GC9, SS9) Blind/Disabled Recipients SFY11 - SFY20YTD - October 2019	28-28a
MAABD (Total of Aged, Blind & Disab	bled)		29
HCBW (DWSS & DHCFP) (Aid Codes,	AL1, HC1, HD	1, HG1, HR1, HD3, HG3, HR3, HD9, HR9)	30
QMB (Aid Codes QM1, QM3, QM9)			31
SLMB with QI (Aid codes SL1, QI1, SL	.3, QI3, SL9, Q GRAPH:	QMB & SLMB RECIPIENTS SFY11 - SFY20YTD - October 2019	32-32a
HIWA (Aid Code WY9)			33
County Match (Aid Codes CM1, CM3	3, CM9) GRAPH:	County Match Recipients SFY11 - SFY20YTD - October 2019	34-34a
Child Welfare	GRAPH:	Child Welfare Recipients SFY11 - SFY20YTD - October 2019	35-35a
Supplemental Nutrition Assistance P	Program (SNAI GRAPHS:	P) SNAP RECIPIENTS SFY11 - SFY20YTD - September 2019 SNAP Participating Cases SFY11 - SFY20YTD - September 2019	36-36b
Checkup (Aid Code NC)	GRAPHS:	Checkup Recipients SFY11 - SFY20YTD - October 2019	37-37a
TANF, SNAP, Medicaid Recipients and Une	employment Cor	mparison SFY11 - SFY20YTD - October 2019 Graph	38

AID CODE: TN

STATE FISCAL YEAR 2020

	(1) (2)	(3)				(4)				(5)				(6)				(7)				(8)		
		GROSS O PAID WITH HOUS	H PUBLIC			GROSS G PAID WIT PUBLIC H	THOUT			TOTAL O				GRA CANCELL WITH POUS	ATIONS UBLIC			GRA CANCELL WITHOUT HOUS	ATIONS PUBLIC			TOTAL (
MONTH	CASI	ADULT	CHILD	RECIP	CASE	ADULT	CHILD	RECIP	CASE	ADULT	CHILD	RECIP	CASE	ADULT	CHILD	RECIP	CASE	ADULT	CHILD	RECIP	CASE	ADULT	CHILD	RECIP
Jul 19	37:	374	818	1,192	3,503	3,518	6,230	9,748	3,878	3,892	7,048	10,940	0	0	0	0	0	0	0	0	0	0	0	0
Aug	35.	352	785	1,137	3,421	3,447	6,087	9,534	3,773	3,799	6,872	10,671	0	0	0	0	0	0	0	0	0	0	0	0
Sep	35.	349	754	1,103	3,436	3,447	6,133	9,580	3,788	3,796	6,887	10,683	0	0	0	0	0	0	0	0	0	0	0	0
Oct	35.	357	761	1,118	3,571	3,594	6,413	10,007	3,926	3,951	7,174	11,125	0	0	0	0	0	0	0	0	0	0	0	0
Nov																								
Dec																								
Jan 20																								
Feb																								
Mar																								
Apr																								
May																								
Jun																								
SFY20 TOTAL	1,43	1,432	3,118	4,550	13,931	14,006	24,863	38,869	15,365	15,438	27,981	43,419	0	0	0	0	0	0	0	0	0	0	0	0
SFY20 AVG	35	358	780	1,138	3,483	3,502	6,216	9,717	3,841	3,860	6,995	10,855	0	0	0	0	0	0	0	0	0	0	0	0

		(9)				(10)				(11)			(12)
		NET GRAN WITH PU HOUS	JBLIC			NET GRAN WITHOUT HOUS	PUBLIC			NET GRAN	TS PAID		AVG FAM
MONTH	CASE	ADULT	CHILD	RECIP	CASE	ADULT	CHILD	RECIP	CASE	ADULT	CHILD	RECIP	SIZE
Jul 19	375	374	818	1,192	3,503	3,518	6,230	9,748	3,878	3,892	7,048	10,940	2.82
Aug	352	352	785	1,137	3,421	3,447	6,087	9,534	3,773	3,799	6,872	10,671	2.83
Sep	352	349	754	1,103	3,436	3,447	6,133	9,580	3,788	3,796	6,887	10,683	2.82
Oct	355	357	761	1,118	3,571	3,594	6,413	10,007	3,926	3,951	7,174	11,125	2.83
Nov													
Dec													
Jan 20													
Feb													
Mar													
Apr													
May													
Jun													
SFY20 TOTAL	1,434	1,432	3,118	4,550	13,931	14,006	24,863	38,869	15,365	15,438	27,981	43,419	
SFY20 AVG	359	358	780	1,138	3,483	3,502	6,216	9,717	3,841	3,860	6,995	10,855	2.83

NOTE: ALL NON-CASH AID CODE PAYMENTS ARE ADDED TO COLUMN # 4 & 7.

SOURCES: K:\BUDGET\R&S\Caseload by Aid Code\DWSS Secondary

AID CODE: TN

STATE FISCAL YEAR 2020

				40	(4 m)	(40)	(40)	(40)	(24)			(2.0)	
	(13)	(14)	(15)	(16)	(17)	(18)	(19)	(20)	(21)	(22)	(23)	(24)	(25)
	GROSS TOTAL	GROSS TOTAL	GROSS	TOTAL	TOTAL		NET TOTAL	NET TOTAL	NET	AVG	AVG	AVG	AVG
	GRANTS PAID	GRANTS PAID	TOTAL	CANCELLATIONS	CANCELLATIONS		GRANTS PAID	GRANTS PAID	TOTAL	GRANT	GRANT	GRANT	GRANT
	WITH PUBLIC	WITHOUT PUBLIC	GRANTS	WITH	WITHOUT	TOTAL	WITH PUBLIC	WITHOUT PUBLIC	GRANTS	PER RECIP	PER RECIP	PER	PER
MONTH	HOUSING	HOUSING	PAID	PUBLIC HOUSING	PUBLIC HOUSING	CANCELLATIONS	HOUSING	HOUSING	PAID	WITH PH	W/O PH	RECIP	FAMILY
Jul 19	\$101,624.00	\$948,949.00	\$1,050,573.00	\$0.00	\$0.00	\$0.00	\$101,624.00	\$948,949.00	\$1,050,573.00	\$85.26	\$97.35	\$96.03	\$270.91
Aug	\$98,541.00	\$959,441.00	\$1,057,982.00	\$0.00	\$0.00	\$0.00	\$98,541.00	\$959,441.00	\$1,057,982.00	\$86.67	\$100.63	\$99.15	\$280.41
Sep	\$93,814.00	\$973,475.00	\$1,067,289.00	\$0.00	\$0.00	\$0.00	\$93,814.00	\$973,475.00	\$1,067,289.00	\$85.05	\$101.62	\$99.91	\$281.76
Oct	\$92,361.00	\$979,344.00	\$1,071,705.00	\$0.00	\$0.00	\$0.00	\$92,361.00	\$979,344.00	\$1,071,705.00	\$82.61	\$97.87	\$96.33	\$272.98
Nov													
Dec													
Jan 20													
Feb													
Mar													
Apr													
May													
Jun													
SFY20 TOTAL	\$386,340.00	\$3,861,209.00	\$4,247,549.00	\$0.00	\$0.00	\$0.00	\$386,340.00	\$3,861,209.00	\$4,247,549.00	\$339.59	\$397.46	\$391.41	\$1,106.05
SFY20 AVG	\$96,585.00	\$965,302.25	\$1,061,887.25	\$0.00	\$0.00	\$0.00	\$96,585.00	\$965,302.25	\$1,061,887.25	\$84.90	\$99.37	\$97.85	\$276.51

NOTE: ALL NON-CASH AID CODE PAYMENTS ARE ADDED TO COLUMN # 4 & 7 & 14.

SOURCES: AFR18A FOR CASES, RECIPIENTS & EXPENDITURES. AFR10A FOR CANCELLATIONS.

AID CODE: TN1

STATE FISCAL YEAR 2020

	(1)(2)		(3)				(4)				(5)				(6)				(7)				(8)		
			GROSS G PAID WITH HOUS	I PUBLIC			GROSS G PAID WI PUBLIC H	THOUT			TOTAL GRANTS				GRA CANCELL WITH P HOUS	ATIONS UBLIC			GRA CANCELL WITHOUT HOUS	ATIONS PUBLIC			TOTAL (CANCELL		
MONTH		CASE	ADULT	CHILD	RECIP	CASE	ADULT	CHILD	RECIP	CASE	ADULT	CHILD	RECIP	CASE	ADULT	CHILD	RECIP	CASE	ADULT	CHILD	RECIP	CASE	ADULT	CHILD	RECIP
Jul 19		2	3	5	8	31	59	66	125	33	62	71	133	0	0	0	0	0	0	0	0	0	0	0	0
Aug		1	1	3	4	30	58	51	109	31	59	54	113	0	0	0	0	0	0	0	0	0	0	0	0
Sep		2	4	3	7	32	61	65	126	34	65	68	133	0	0	0	0	0	0	0	0	0	0	0	0
Oct		2	4	3	7	32	63	55	118	34	67	58	125	0	0	0	0	0	0	0	0	0	0	0	0
Nov																									
Dec																									
Jan 20																									
Feb																									
Mar																									
Apr																									
May																									
Jun																									
SFY20 TOTAL		7	12	14	26	125	241	237	478	132	253	251	504	0	0	0	0	0	0	0	0	0	0	0	0
SFY20 AVG		2	3	4	7	31	60	59	120	33	63	63	126	0	0	0	0	0	0	0	0	0	0	0	0

			(9)				(10)				(11)			(12)
			NET GRAN WITH PI HOUS	UBLIC			NET GRAN WITHOUT HOUS	PUBLIC			NET GRAN	TS PAID		AVG FAM
MONTH	C	ASE	ADULT	CHILD	RECIP	CASE	ADULT	CHILD	RECIP	CASE	ADULT	CHILD	RECIP	SIZE
Jul 19		2	3	5	8	31	59	66	125	33	62	71	133	4.03
Aug		1	1	3	4	30	58	51	109	31	59	54	113	3.65
Sep		2	4	3	7	32	61	65	126	34	65	68	133	3.91
Oct		2	4	3	7	32	63	55	118	34	67	58	125	3.68
Nov														
Dec														
Jan 20														
Feb														
Mar														
Apr														
May														
Jun														
SFY20 TOTAL		7	12	14	26	125	241	237	478	132	253	251	504	
SFY20 AVG		2	3	4	7	31	60	59	120	33	63	63	126	3.82

NOTE: ALL NON-CASH AID CODE PAYMENTS ARE ADDED TO COLUMN # 4 & 7.

SOURCES: K:\BUDGET\R&S\Caseload by Aid Code\DWSS Secondary

AID CODE: TN1

STATE FISCAL YEAR 2020

				ı	T	T		1		T			
	(13)	(14)	(15)	(16)	(17)	(18)	(19)	(20)	(21)	(22)	(23)	(24)	(25)
	GROSS TOTAL	GROSS TOTAL	GROSS	TOTAL	TOTAL		NET TOTAL	NET TOTAL	NET	AVG	AVG	AVG	AVG
	GRANTS PAID	GRANTS PAID	TOTAL	CANCELLATIONS	CANCELLATIONS		GRANTS PAID	GRANTS PAID	TOTAL	GRANT	GRANT	GRANT	GRANT
	WITH PUBLIC	WITHOUT PUBLIC	GRANTS	WITH	WITHOUT	TOTAL	WITH PUBLIC	WITHOUT PUBLIC	GRANTS	PER RECIP	PER RECIP	PER	PER
MONTH	HOUSING	HOUSING	PAID	PUBLIC HOUSING	PUBLIC HOUSING	CANCELLATIONS	HOUSING	HOUSING	PAID	WITH PH	W/O PH	RECIP	FAMILY
Jul 19	\$828.00	\$8,960.00	\$9,788.00	\$0.00	\$0.00	\$0.00	\$828.00	\$8,960.00	\$9,788.00	\$103.50	\$71.68	\$73.59	\$296.61
Aug	\$452.00	\$7,599.00	\$8,051.00	\$0.00	\$0.00	\$0.00	\$452.00	\$7,599.00	\$8,051.00	\$113.00	\$69.72	\$71.25	\$259.71
Sep	\$439.00	\$9,264.00	\$9,703.00	\$0.00	\$0.00	\$0.00	\$439.00	\$9,264.00	\$9,703.00	\$62.71	\$73.52	\$72.95	\$285.38
Oct	\$762.00	\$9,015.00	\$9,777.00	\$0.00	\$0.00	\$0.00	\$762.00	\$9,015.00	\$9,777.00	\$108.86	\$76.40	\$78.22	\$287.56
Nov													
Dec													
Jan 20													
Feb													
Mar													
Apr													
May													
Jun													
SFY20 TOTAL	\$2,481.00	\$34,838.00	\$37,319.00	\$0.00	\$0.00	\$0.00	\$2,481.00	\$34,838.00	\$37,319.00	\$388.07	\$291.32	\$296.01	\$1,129.26
SFY20 AVG	\$620.25	\$8,709.50	\$9,329.75	\$0.00	\$0.00	\$0.00	\$620.25	\$8,709.50	\$9,329.75	\$97.02	\$72.83	\$74.00	\$282.31

NOTE: ALL NON-CASH AID CODE PAYMENTS ARE ADDED TO COLUMN # 4 & 7 & 14.

AID CODE: TN2

STATE FISCAL YEAR 2020

	(1) (2)		(3)				(4)				(5)				(6)				(7)				(8)		
		1	GROSS G PAID WITH HOUS	PUBLIC			GROSS G PAID WIT PUBLIC H	THOUT			TOTAL O				GRAI CANCELL WITH PU HOUS	ATIONS JBLIC			GRA CANCELL WITHOUT HOUS	ATIONS PUBLIC			TOTAL (CANCELL		
MONTH		CASE	ADULT	CHILD	RECIP	CASE	ADULT	CHILD	RECIP	CASE	ADULT	CHILD	RECIP	CASE	ADULT	CHILD	RECIP	CASE	ADULT	CHILD	RECIP	CASE	ADULT	CHILD	RECIP
Jul 19		21	42	63	105	568	1,119	1,312	2,431	589	1,161	1,375	2,536	0	0	0	0	0	0	0	0	0	0	0	0
Aug		19	38	56	94	562	1,110	1,306	2,416	581	1,148	1,362	2,510	0	0	0	0	0	0	0	0	0	0	0	0
Sep		21	41	54	95	596	1,171	1,411	2,582	617	1,212	1,465	2,677	0	0	0	0	0	0	0	0	0	0	0	0
Oct		21	42	57	99	620	1,218	1,494	2,712	641	1,260	1,551	2,811	0	0	0	0	0	0	0	0	0	0	0	0
Nov																									
Dec																									
Jan 20																									
Feb																									
Mar																									
Apr																									
May																									
Jun																									
SFY20 TOTAL		82	163	230	393	2,346	4,618	5,523	10,141	2,428	4,781	5,753	10,534	0	0	0	0	0	0	0	0	0	0	0	0
SFY20 AVG		21	41	58	98	587	1,155	1,381	2,535	607	1,195	1,438	2,634	0	0	0	0	0	0	0	0	0	0	0	0

		(9)				(10)				(11)			(12)
		NET GRAN WITH PO HOUS	UBLIC			NET GRAN WITHOUT HOUS	PUBLIC			NET GRAN	TS PAID		AVG FAM
MONTH	CASE	ADULT	CHILD	RECIP	CASE	ADULT	CHILD	RECIP	CASE	ADULT	CHILD	RECIP	SIZE
Jul 19	21	42	63	105	568	1,119	1,312	2,431	589	1,161	1,375	2,536	4.31
Aug	19	38	56	94	562	1,110	1,306	2,416	581	1,148	1,362	2,510	4.32
Sep	21	41	54	95	596	1,171	1,411	2,582	617	1,212	1,465	2,677	4.34
Oct	21	42	57	99	620	1,218	1,494	2,712	641	1,260	1,551	2,811	4.39
Nov													
Dec													
Jan 20													
Feb													
Mar													
Apr													
May													
Jun													
SFY20 TOTAL	82	163	230	393	2,346	4,618	5,523	10,141	2,428	4,781	5,753	10,534	
SFY20 AVG	21	41	58	98	587	1,155	1,381	2,535	607	1,195	1,438	2,634	4.34

NOTE: ALL NON-CASH AID CODE PAYMENTS ARE ADDED TO COLUMN # 4 & 7.

SOURCES: K:\BUDGET\R&S\Caseload by Aid Code\DWSS Secondary

AID CODE: TN2

STATE FISCAL YEAR 2020

	(13)	(14)	(15)	(16)	(17)	(18)	(19)	(20)	(21)	(22)	(23)	(24)	(25)
-	, ,	1 /	1 /	1 1	1 1	(18)	1 1	1 1	1 /		` '	ì î	
	GROSS TOTAL	GROSS TOTAL	GROSS	TOTAL	TOTAL		NET TOTAL	NET TOTAL	NET	AVG	AVG	AVG	AVG
	GRANTS PAID	GRANTS PAID	TOTAL	CANCELLATIONS	CANCELLATIONS		GRANTS PAID	GRANTS PAID	TOTAL	GRANT	GRANT	GRANT	GRANT
	WITH PUBLIC	WITHOUT PUBLIC	GRANTS	WITH	WITHOUT	TOTAL	WITH PUBLIC	WITHOUT PUBLIC	GRANTS	PER RECIP	PER RECIP	PER	PER
MONTH	HOUSING	HOUSING	PAID	PUBLIC HOUSING	PUBLIC HOUSING	CANCELLATIONS	HOUSING	HOUSING	PAID	WITH PH	W/O PH	RECIP	FAMILY
Jul 19	\$7,046.00	\$162,749.00	\$169,795.00	\$0.00	\$0.00	\$0.00	\$7,046.00	\$162,749.00	\$169,795.00	\$67.10	\$66.95	\$66.95	\$288.28
Aug	\$5,698.00	\$169,851.00	\$175,549.00	\$0.00	\$0.00	\$0.00	\$5,698.00	\$169,851.00	\$175,549.00	\$60.62	\$70.30	\$69.94	\$302.15
Sep	\$6,623.00	\$178,209.00	\$184,832.00	\$0.00	\$0.00	\$0.00	\$6,623.00	\$178,209.00	\$184,832.00	\$69.72	\$69.02	\$69.04	\$299.57
Oct	\$6,315.00	\$183,707.00	\$190,022.00	\$0.00	\$0.00	\$0.00	\$6,315.00	\$183,707.00	\$190,022.00	\$63.79	\$67.74	\$67.60	\$296.45
Nov													
Dec													
Jan 20													
Feb													
Mar													
Apr													
May													
Jun													
SFY20 TOTAL	\$25,682.00	\$694,516.00	\$720,198.00	\$0.00	\$0.00	\$0.00	\$25,682.00	\$694,516.00	\$720,198.00	\$261.23	\$274.01	\$273.54	\$1,186.44
SFY20 AVG	\$6,420.50	\$173,629.00	\$180,049.50	\$0.00	\$0.00	\$0.00	\$6,420.50	\$173,629.00	\$180,049.50	\$65.31	\$68.50	\$68.38	\$296.61

NOTE: ALL NON-CASH AID CODE PAYMENTS ARE ADDED TO COLUMN # 4 & 7 & 14.

AID CODE: CON

STATE FISCAL YEAR 2020

	(1) (2)		(3)				(4)				(5)				(6)				(7)				(8)		
		I	GROSS G PAID WITH HOUS	I PUBLIC			GROSS G PAID WI PUBLIC H	THOUT			TOTAL O				GRAI CANCELL WITH PU HOUS	ATIONS JBLIC			GRA CANCELL WITHOUT HOUS	ATIONS PUBLIC			TOTAL (CANCELL		
MONTH		CASE	ADULT	CHILD	RECIP	CASE	ADULT	CHILD	RECIP	CASE	ADULT	CHILD	RECIP	CASE	ADULT	CHILD	RECIP	CASE	ADULT	CHILD	RECIP	CASE	ADULT	CHILD	RECIP
Jul 19		323	4	496	500	1,503	10	2,434	2,444	1,826	14	2,930	2,944	0	0	0	0	0	0	0	0	0	0	0	0
Aug		313	3	472	475	1,521	22	2,468	2,490	1,834	25	2,940	2,965	0	0	0	0	0	0	0	0	0	0	0	0
Sep		313	5	467	472	1,521	30	2,476	2,506	1,834	35	2,943	2,978	0	0	0	0	0	0	0	0	0	0	0	0
Oct		332	9	504	513	1,588	42	2,580	2,622	1,920	51	3,084	3,135	0	0	0	0	0	0	0	0	0	0	0	0
Nov																									
Dec																									
Jan 20																									
Feb																									
Mar																									
Apr																									
May																									
Jun																									
SFY20 TOTAL		1,281	21	1,939	1,960	6,133	104	9,958	10,062	7,414	125	11,897	12,022	0	0	0	0	0	0	0	0	0	0	0	0
SFY20 AVG		320	5	485	490	1,533	26	2,490	2,516	1,854	31	2,974	3,006	0	0	0	0	0	0	0	0	0	0	0	0

		(9)				(10)				(11)			(12)
		NET GRAN WITH PI HOUS	UBLIC			NET GRAN WITHOUT HOUS	PUBLIC			NET GRAN	TS PAID		AVG FAM
MONTH	CASE	ADULT	CHILD	RECIP	CASE	ADULT	CHILD	RECIP	CASE	ADULT	CHILD	RECIP	SIZE
Jul 19	323	4	496	500	1,503	10	2,434	2,444	1,826	14	2,930	2,944	1.61
Aug	313	3	472	475	1,521	22	2,468	2,490	1,834	25	2,940	2,965	1.62
Sep	313	5	467	472	1,521	30	2,476	2,506	1,834	35	2,943	2,978	1.62
Oct	332	9	504	513	1,588	42	2,580	2,622	1,920	3,135	1.63		
Nov													
Dec													
Jan 20													
Feb													
Mar													
Apr													
May													
Jun													
SFY20 TOTAL	1,281	21	1,939	1,960	6,133	104	9,958	10,062	7,414	125	11,897	12,022	
SFY20 AVG	320	5	485	490	1,533	26	2,490	2,516	1,854	31	2,974	3,006	1.62

NOTE: ALL NON-CASH AID CODE PAYMENTS ARE ADDED TO COLUMN # 4 & 7.

SOURCES: K:\BUDGET\R&S\Caseload by Aid Code\DWSS Secondary

AID CODE: CON

STATE FISCAL YEAR 2020

	(13)	(14)	(15)	(16)	(17)	(18)	(19)	(20)	(21)	(22)	(23)	(24)	(25)
	GROSS TOTAL	GROSS TOTAL	GROSS	TOTAL	TOTAL	(10)	NET TOTAL	NET TOTAL	NET	AVG	AVG	AVG	AVG
	GRANTS PAID	GRANTS PAID	TOTAL	CANCELLATIONS	CANCELLATIONS		GRANTS PAID	GRANTS PAID	TOTAL	GRANT	GRANT	GRANT	GRANT
	WITH PUBLIC	WITHOUT PUBLIC	GRANTS	WITH	WITHOUT	TOTAL	WITH PUBLIC	WITHOUT PUBLIC	GRANTS	PER RECIP	PER RECIP	PER	PER
MONTH	HOUSING	HOUSING	PAID	PUBLIC HOUSING	PUBLIC HOUSING	CANCELLATIONS	HOUSING	HOUSING	PAID	WITH PH	W/O PH	RECIP	FAMILY
Jul 19	\$137,430.00	\$639,041.00	\$776,471.00	\$0.00	\$0.00	\$0.00	\$137,430.00	\$639,041.00	\$776,471.00	\$274.86	\$261.47	\$263.75	\$425.23
Aug	\$133,582.00	\$652,058.00	\$785,640.00	\$0.00	\$0.00	\$0.00	\$133,582.00	\$652,058.00	\$785,640.00	\$281.23	\$261.87	\$264.97	\$428.38
Sep	\$131,634.00	\$655,960.00	\$787,594.00	\$0.00	\$0.00	\$0.00	\$131,634.00	\$655,960.00	\$787,594.00	\$278.89	\$261.76	\$264.47	\$429.44
Oct	\$137,038.00	\$668,642.00	\$805,680.00	\$0.00	\$0.00	\$0.00	\$137,038.00	\$668,642.00	\$805,680.00	\$267.13	\$255.01	\$257.00	\$419.63
Nov													
Dec													
Jan 20													
Feb													
Mar													
Apr													
May													
Jun													
SFY20 TOTAL	\$539,684.00	\$2,615,701.00	\$3,155,385.00	\$0.00	\$0.00	\$0.00	\$539,684.00	\$2,615,701.00	\$3,155,385.00				
SFY20 AVG	\$134,921.00	\$653,925.25	\$788,846.25	\$0.00	\$0.00	\$0.00	\$134,921.00	\$653,925.25	\$788,846.25	\$275.53	\$260.03	\$262.55	\$425.67

NOTE: ALL NON-CASH AID CODE PAYMENTS ARE ADDED TO COLUMN # 4 & 7 & 14.

AID CODE: COK

STATE FISCAL YEAR 2020

	(1) (2)		(3)				(4)				(5)				(6)				(7)				(8)		
		1	GROSS G PAID WITH HOUS	PUBLIC			GROSS G PAID WIT PUBLIC H	THOUT			TOTAL O			,	GRAN CANCELLA WITH PU HOUSI	ATIONS BLIC			GRA CANCELL WITHOUT HOUS	ATIONS PUBLIC			TOTAL G		
MONTH		CASE	ADULT	CHILD	RECIP	CASE	ADULT	CHILD	RECIP	CASE	ADULT	CHILD	RECIP	CASE	ADULT	CHILD	RECIP	CASE	ADULT	CHILD	RECIP	CASE	ADULT	CHILD	RECIP
Jul 19		22	0	36	36	159	6	288	294	181	6	324	330	0	0	0	0	0	0	0	0	0	0	0	0
Aug		22	0	37	37	161	5	293	298	183	5	330	335	0	0	0	0	0	0	0	0	0	0	0	0
Sep		22	2	35	37	154	7	275	282	176	9	310	319	0	0	0	0	0	0	0	0	0	0	0	0
Oct		21	0	33	33	160	8	283	291	181	8	316	324	0	0	0	0	0	0	0	0	0	0	0	0
Nov																									
Dec																									
Jan 20																									
Feb																									
Mar																									
Apr																									
May																									
Jun																									
SFY20 TOTAL		87	2	141	143	634	26	1,139	1,165	721	28	1,280	1,308	0	0	0	0	0	0	0	0	0	0	0	0
SFY20 AVG		22	1	35	36	159	7	285	291	180	7	320	327	0	0	0	0	0	0	0	0	0	0	0	0

		(9)				(10)				(11)			(12)
		NET GRAN WITH PO HOUS	UBLIC			NET GRAN WITHOUT HOUS	PUBLIC			NET GRAN	TS PAID		AVG FAM
MONTH	CASE	ADULT	CHILD	RECIP	CASE	ADULT	CHILD	RECIP	CASE	ADULT	CHILD	RECIP	SIZE
Jul 19	22	0	36	36	159	6	288	294	181	6	324	330	1.82
Aug	22	0	37	37	161	5	293	298	183	5	330	335	1.83
Sep	22	2	35	37	154	7	275	282	176	9	310	319	1.81
Oct	21	0	33	33	160	8	283	291	181	8	316	324	1.79
Nov													ı
Dec													ı
Jan 20													ı
Feb													ı
Mar													ı
Apr													ı
May													ı
Jun													1
SFY20 TOTAL	87	2	141	143	634	26	1,139	1,165	721	28	1,280	1,308	· · · · · · · · · · · · · · · · · · ·
SFY20 AVG	22	1	35	36	159	7	285	291	180	7	320	327	1.81

NOTE: ALL NON-CASH AID CODE PAYMENTS ARE ADDED TO COLUMN # 4 & 7.

SOURCES: K:\BUDGET\R&S\Caseload by Aid Code\DWSS Secondary

AID CODE: COK

STATE FISCAL YEAR 2020

	(13)	(14)	(15)	(16)	(17)	(18)	(19)	(20)	(21)	(22)	(23)	(24)	(25)
	GROSS TOTAL	GROSS TOTAL	GROSS	TOTAL	TOTAL		NET TOTAL	NET TOTAL	NET	AVG	AVG	AVG	AVG
	GRANTS PAID	GRANTS PAID	TOTAL	CANCELLATIONS	CANCELLATIONS		GRANTS PAID	GRANTS PAID	TOTAL	GRANT	GRANT	GRANT	GRANT
	WITH PUBLIC	WITHOUT PUBLIC	GRANTS	WITH	WITHOUT	TOTAL	WITH PUBLIC	WITHOUT PUBLIC	GRANTS	PER RECIP	PER RECIP	PER	PER
MONTH	HOUSING	HOUSING	PAID	PUBLIC HOUSING	PUBLIC HOUSING	CANCELLATIONS	HOUSING	HOUSING	PAID	WITH PH	W/O PH	RECIP	FAMILY
Jul 19	\$15,742.00	\$124,938.00	\$140,680.00	\$0.00	\$0.00	\$0.00	\$15,742.00	\$124,938.00	\$140,680.00	\$437.28	\$424.96	\$426.30	\$777.24
Aug	\$15,957.00	\$124,799.00	\$140,756.00	\$0.00	\$0.00	\$0.00	\$15,957.00	\$124,799.00	\$140,756.00	\$431.27	\$418.79	\$420.17	\$769.16
Sep	\$16,277.00	\$122,492.00	\$138,769.00	\$0.00	\$0.00	\$0.00	\$16,277.00	\$122,492.00	\$138,769.00	\$439.92	\$434.37	\$435.01	\$788.46
Oct	\$14,103.00	\$125,120.00	\$139,223.00	\$0.00	\$0.00	\$0.00	\$14,103.00	\$125,120.00	\$139,223.00	\$427.36	\$429.97	\$429.70	\$769.19
Nov													
Dec													
Jan 20													
Feb													
Mar													
Apr													
May													
Jun													
SFY20 TOTAL	\$62,079.00	\$497,349.00	\$559,428.00	\$0.00	\$0.00	\$0.00	\$62,079.00	\$497,349.00	\$559,428.00	\$1,735.83	\$1,708.08	\$1,711.18	\$3,104.04
SFY20 AVG	\$15,519.75	\$124,337.25	\$139,857.00	\$0.00	\$0.00	\$0.00	\$15,519.75	\$124,337.25	\$139,857.00	\$433.96	\$427.02	\$427.80	\$776.01

NOTE: ALL NON-CASH AID CODE PAYMENTS ARE ADDED TO COLUMN # 4 & 7 & 14.

AID CODE: COA

STATE FISCAL YEAR 2020

	(1) (2)		(3)				(4)				(5)				(6)				(7)				(8)		
		1	GROSS G PAID WITH HOUS	I PUBLIC			GROSS G PAID WI PUBLIC H	THOUT			TOTAL O				GRAI CANCELL WITH PU HOUS	ATIONS JBLIC			GRA CANCELL WITHOUT HOUS	ATIONS PUBLIC			TOTAL (CANCELL		
MONTH		CASE	ADULT	CHILD	RECIP	CASE	ADULT	CHILD	RECIP	CASE	ADULT	CHILD	RECIP	CASE	ADULT	CHILD	RECIP	CASE	ADULT	CHILD	RECIP	CASE	ADULT	CHILD	RECIP
Jul 19		32	0	79	79	891	9	2,293	2,302	923	9	2,372	2,381	0	0	0	0	0	0	0	0	0	0	0	0
Aug		30	0	77	77	860	15	2,231	2,246	890	15	2,308	2,323	0	0	0	0	0	0	0	0	0	0	0	0
Sep		29	1	71	72	838	19	2,174	2,193	867	20	2,245	2,265	0	0	0	0	0	0	0	0	0	0	0	0
Oct		30	1	73	74	841	21	2,188	2,209	871	22	2,261	2,283	0	0	0	0	0	0	0	0	0	0	0	0
Nov																									
Dec																									
Jan 20																									
Feb																									
Mar																									
Apr																									
May																									
Jun																									
SFY20 TOTAL		121	2	300	302	3,430	64	8,886	8,950	3,551	66	9,186	9,252	0	0	0	0	0	0	0	0	0	0	0	0
SFY20 AVG		30	1	75	76	858	16	2,222	2,238	888	17	2,297	2,313	0	0	0	0	0	0	0	0	0	0	0	0

		(9)				(10)				(11)			(12)
		NET GRAN WITH PI HOUS	UBLIC			NET GRAN WITHOUT HOUS	PUBLIC			NET GRAN	TS PAID		AVG FAM
MONTH	CASE	ADULT	CHILD	RECIP	CASE	ADULT	CHILD	RECIP	CASE	ADULT	CHILD	RECIP	SIZE
Jul 19	32	0	79	79	891	9	2,293	2,302	923	9	2,372	2,381	2.58
Aug	30	0	77	77	860	15	2,231	2,246	890	15	2,308	2,323	2.61
Sep	29	1	71	72	838	19	2,174	2,193	867	20	2,245	2,265	2.61
Oct	30	1	73	74	841	21	2,188	2,209	871	22	2,261	2,283	2.62
Nov													ı
Dec													ı
Jan 20													ı
Feb													ı
Mar													ı
Apr													ı
May													ı
Jun													1
SFY20 TOTAL	121	2	300	302	3,430	64	8,886	8,950	3,551	66	9,186	9,252	· · · · · · · · · · · · · · · · · · ·
SFY20 AVG	30	1	75	76	858	16	2,222	2,238	888	17	2,297	2,313	2.61

 $\underline{\text{NOTE:}} \hspace{1.5cm} \textbf{ALL NON-CASH AID CODE PAYMENTS ARE ADDED TO COLUMN \#4 \& 7.} \\$

SOURCES: K:\BUDGET\R&S\Caseload by Aid Code\DWSS Secondary

AID CODE: COA

STATE FISCAL YEAR 2020

	(13)	(14)	(15)	(16)	(17)	(18)	(19)	(20)	(21)	(22)	(23)	(24)	(25)
	GROSS TOTAL	GROSS TOTAL	GROSS	TOTAL	TOTAL		NET TOTAL	NET TOTAL	NET	AVG	AVG	AVG	AVG
	GRANTS PAID	GRANTS PAID	TOTAL	CANCELLATIONS	CANCELLATIONS		GRANTS PAID	GRANTS PAID	TOTAL	GRANT	GRANT	GRANT	GRANT
	WITH PUBLIC	WITHOUT PUBLIC	GRANTS	WITH	WITHOUT	TOTAL	WITH PUBLIC	WITHOUT PUBLIC	GRANTS	PER RECIP	PER RECIP	PER	PER
MONTH	HOUSING	HOUSING	PAID	PUBLIC HOUSING	PUBLIC HOUSING	CANCELLATIONS	HOUSING	HOUSING	PAID	WITH PH	W/O PH	RECIP	FAMILY
Jul 19	\$8,540.00	\$292,514.00	\$301,054.00	\$0.00	\$0.00	\$0.00	\$8,540.00	\$292,514.00	\$301,054.00	\$108.10	\$127.07	\$126.44	\$326.17
Aug	\$8,221.00	\$283,102.00	\$291,323.00	\$0.00	\$0.00	\$0.00	\$8,221.00	\$283,102.00	\$291,323.00	\$106.77	\$126.05	\$125.41	\$327.33
Sep	\$7,712.00	\$280,883.00	\$288,595.00	\$0.00	\$0.00	\$0.00	\$7,712.00	\$280,883.00	\$288,595.00	\$107.11	\$128.08	\$127.42	\$332.87
Oct	\$8,032.00	\$275,685.00	\$283,717.00	\$0.00	\$0.00	\$0.00	\$8,032.00	\$275,685.00	\$283,717.00	\$108.54	\$124.80	\$124.27	\$325.74
Nov													
Dec													
Jan 20													
Feb													
Mar													
Apr													
May													
Jun													
SFY20 TOTAL	\$32,505.00	\$1,132,184.00	\$1,164,689.00	\$0.00	\$0.00	\$0.00	\$32,505.00	\$1,132,184.00	\$1,164,689.00	\$430.52	\$506.00	\$503.54	\$1,312.10
SFY20 AVG	\$8,126.25	\$283,046.00	\$291,172.25	\$0.00	\$0.00	\$0.00	\$8,126.25	\$283,046.00	\$291,172.25	\$107.63	\$126.50	\$125.88	\$328.03

NOTE: ALL NON-CASH AID CODE PAYMENTS ARE ADDED TO COLUMN # 4 & 7 & 14.

AID CODE: COS

STATE FISCAL YEAR 2020

(1	(2)		(3)				(4)				(5)				(6)				(7)				(8)		
		ļ	GROSS G PAID WITH HOUS	I PUBLIC			GROSS G PAID WI PUBLIC H	THOUT			TOTAL GRANT				GRA CANCELI WITH P HOUS	ATIONS UBLIC			GRA CANCELL WITHOUT HOUS	ATIONS PUBLIC			TOTAL (CANCELL		
MONTH		CASE	ADULT	CHILD	RECIP	CASE	ADULT	CHILD	RECIP	CASE	ADULT	CHILD	RECIP	CASE	ADULT	CHILD	RECIP	CASE	ADULT	CHILD	RECIP	CASE	ADULT	CHILD	RECIP
Jul 19		268	6	511	517	674	4	1,133	1,137	942	10	1,644	1,654	0	0	0	0	0	0	0	0	0	0	0	0
Aug		266	6	507	513	644	7	1,098	1,105	910	13	1,605	1,618	0	0	0	0	0	0	0	0	0	0	0	0
Sep		255	3	485	488	665	6	1,148	1,154	920	9	1,633	1,642	0	0	0	0	0	0	0	0	0	0	0	0
Oct		257	6	489	495	678	11	1,165	1,176	935	17	1,654	1,671	0	0	0	0	0	0	0	0	0	0	0	0
Nov																									
Dec																									
Jan 20																									
Feb																									
Mar																									
Apr																									
May																									
Jun																									
SFY20 TOTAL		1,046	21	1,992	2,013	2,661	28	4,544	4,572	3,707	49	6,536	6,585	0	0	0	0	0	0	0	0	0	0	0	0
SFY20 AVG		262	5	498	503	665	7	1,136	1,143	927	12	1,634	1,646	0	0	0	0	0	0	0	0	0	0	0	0

		(9)				(10)				(11)			(12)
		NET GRAN WITH PO HOUS	UBLIC			NET GRAN WITHOUT HOUS	PUBLIC			NET GRAN	TS PAID		AVG FAM
MONTH	CASE	ADULT	CHILD	RECIP	CASE	ADULT	CHILD	RECIP	CASE	ADULT	CHILD	RECIP	SIZE
Jul 19	268	6	511	517	674	4	1,133	1,137	942	10	1,644	1,654	1.76
Aug	266	6	507	513	644	7	1,098	1,105	910	13	1,605	1,618	1.78
Sep	255	3	485	488	665	6	1,148	1,154	920	9	1,633	1,642	1.78
Oct	257	6	489	495	678	11	1,165	1,176	935	17	1,671	1.79	
Nov													
Dec													
Jan 20													
Feb													
Mar													
Apr													
May													
Jun													
SFY20 TOTAL	1,046	21	1,992	2,013	2,661	28	4,544	4,572	3,707	49	6,536	6,585	
SFY20 AVG	262	5	498	503	665	7	1,136	1,143	927	12	1,634	1,646	1.78

SOURCES: AFR18A FOR CASES, RECIPIENTS & EXPENDITURES. AFR10A FOR CANCELLATIONS.

K:\BUDGET\R&S\Caseload by Aid Code\DWSS Secondary

AID CODE: COS

STATE FISCAL YEAR 2020

	(13)	(14)	(15)	(16)	(17)	(18)	(19)	(20)	(21)	(22)	(23)	(24)	(25)
		1 /		1 1	1	(10)	1 1	1 1	1 /	1 /	` '	ì î	
	GROSS TOTAL	GROSS TOTAL	GROSS	TOTAL	TOTAL		NET TOTAL	NET TOTAL	NET	AVG	AVG	AVG	AVG
	GRANTS PAID	GRANTS PAID	TOTAL	CANCELLATIONS	CANCELLATIONS		GRANTS PAID	GRANTS PAID	TOTAL	GRANT	GRANT	GRANT	GRANT
	WITH PUBLIC	WITHOUT PUBLIC	GRANTS	WITH	WITHOUT	TOTAL	WITH PUBLIC	WITHOUT PUBLIC	GRANTS	PER RECIP	PER RECIP	PER	PER
MONTH	HOUSING	HOUSING	PAID	PUBLIC HOUSING	PUBLIC HOUSING	CANCELLATIONS	HOUSING	HOUSING	PAID	WITH PH	W/O PH	RECIP	FAMILY
Jul 19	\$82,200.00	\$193,387.00	\$275,587.00	\$0.00	\$0.00	\$0.00	\$82,200.00	\$193,387.00	\$275,587.00	\$158.99	\$170.09	\$166.62	\$292.56
Aug	\$80,816.00	\$188,750.00	\$269,566.00	\$0.00	\$0.00	\$0.00	\$80,816.00	\$188,750.00	\$269,566.00	\$157.54	\$170.81	\$166.60	\$296.23
Sep	\$78,002.00	\$192,898.00	\$270,900.00	\$0.00	\$0.00	\$0.00	\$78,002.00	\$192,898.00	\$270,900.00	\$159.84	\$167.16	\$164.98	\$294.46
Oct	\$78,481.00	\$196,504.00	\$274,985.00	\$0.00	\$0.00	\$0.00	\$78,481.00	\$196,504.00	\$274,985.00	\$158.55	\$167.10	\$164.56	\$294.10
Nov													
Dec													
Jan 20													
Feb													
Mar													
Apr													
May													
Jun													
SFY20 TOTAL	\$319,499.00	\$771,539.00	\$1,091,038.00	\$0.00	\$0.00	\$0.00	\$319,499.00	\$771,539.00	\$1,091,038.00	\$634.92	\$675.15	\$662.77	\$1,177.34
SFY20 AVG	\$79,874.75	\$192,884.75	\$272,759.50	\$0.00	\$0.00	\$0.00	\$79,874.75	\$192,884.75	\$272,759.50	\$158.73	\$168.79	\$165.69	\$294.33

NOTE: ALL NON-CASH AID CODE PAYMENTS ARE ADDED TO COLUMN # 4 & 7 & 14.

TANF CASH TEMPORARY CASELOAD HISTORY

HAND KEY FROM PERSONS COUNT

AID CODE: TP

STATE FISCAL YEAR 2020

(1)	(2)		(3)				(4)				(5)				(6)				(7)				(8)		
		ļ	GROSS G PAID WITH HOUS	I PUBLIC			GROSS G PAID WI PUBLIC H	THOUT			TOTAL GRANT				GRA CANCELL WITH P HOUS	ATIONS UBLIC			GRA CANCELI WITHOUT HOUS	ATIONS PUBLIC			TOTAL (CANCELL		
MONTH		CASE	ADULT	CHILD	RECIP	CASE	ADULT	CHILD	RECIP	CASE	ADULT	CHILD	RECIP	CASE	ADULT	CHILD	RECIP	CASE	ADULT	CHILD	RECIP	CASE	ADULT	CHILD	RECIP
Jul 19		0	0	0	0	0	0	0	0	0	0	0	0	0	0	0	0	0	0	0	0	0	0	0	0
Aug		0	0	0	0	0	0	0	0	0	0	0	0	0	0	0	0	0	0	0	0	0	0	0	0
Sep		0	0	0	0	0	0	0	0	0	0	0	0	0	0	0	0	0	0	0	0	0	0	0	0
Oct		0	0	0	0	0	0	0	0	0	0	0	0	0	0	0	0	0	0	0	0	0	0	0	0
Nov																									
Dec																									
Jan 20																									
Feb																									
Mar																									
Apr																									
May																									
Jun																									
SFY20 TOTAL		0	0	0	0	0	0	0	0	0	0	0	0	0	0	0	0	0	0	0	0	0	0	0	0
SFY20 AVG		0	0	0	0	0	0	0	0	0	0	0	0	0	0	0	0	0	0	0	0	0	0	0	0

		(9)				(10)				(11)			(12)
		NET GRAN WITH PI HOUS	UBLIC			NET GRAN WITHOUT HOUS	PUBLIC			NET GRAN	ITS PAID		AVG FAM
MONTH	CASE	ADULT	CHILD	RECIP	CASE	ADULT	CHILD	RECIP	CASE	ADULT	CHILD	RECIP	SIZE
Jul 19	0	0	0	0	0	0	0	0	0	0	0	0	0.00
Aug	0	0	0	0	0	0	0	0	0	0	0	0	0.00
Sep	0	0	0	0	0	0	0	0	0	0	0	0	0.00
Oct	0	0	0	0	0	0	0	0	0	0	0	0	0.00
Nov													
Dec													
Jan 20													
Feb													
Mar													
Apr													
May													
Jun													
SFY20 TOTAL	0	0	0	0	0	0	0	0	0	0	0	0	
SFY20 AVG	0	0	0	0	0	0	0	0	0	0	0	0	0.00

SOURCES: AFR18A FOR CASES, RECIPIENTS & EXPENDITURES. AFR10A FOR CANCELLATIONS.

K:\BUDGET\R&S\Caseload by Aid Code\DWSS Secondary

*NOTE: TP DISCONTINUED AS ORIGINALLY IMPLEMENTED. VALID AID CODE BUT ONLY TO BE USED AS A RESULT OF UNFORESEEN CIRCUMSTANCES (I.E., NATURAL DISASTERS).

TANF CASH TEMPORARY CASELOAD HISTORY

AID CODE: TP

STATE FISCAL YEAR 2020

	(13)	(14)	(15)	(16)	(17)	(18)	(19)	(20)	(21)	(22)	(23)	(24)	(25)
	GROSS TOTAL	GROSS TOTAL	GROSS	TOTAL	TOTAL		NET TOTAL	NET TOTAL	NET	AVG	AVG	AVG	AVG
	GRANTS PAID	GRANTS PAID	TOTAL	CANCELLATIONS	CANCELLATIONS		GRANTS PAID	GRANTS PAID	TOTAL	GRANT	GRANT	GRANT	GRANT
	WITH PUBLIC	WITHOUT PUBLIC	GRANTS	WITH	WITHOUT	TOTAL	WITH PUBLIC	WITHOUT PUBLIC	GRANTS	PER RECIP	PER RECIP	PER	PER
MONTH	HOUSING	HOUSING	PAID	PUBLIC HOUSING	PUBLIC HOUSING	CANCELLATIONS	HOUSING	HOUSING	PAID	WITH PH	W/O PH	RECIP	FAMILY
Jul 19	\$0.00	\$0.00	\$0.00	\$0.00	\$0.00	\$0.00	\$0.00	\$0.00	\$0.00	\$0.00	\$0.00	\$0.00	\$0.00
Aug	\$0.00	\$0.00	\$0.00	\$0.00	\$0.00	\$0.00	\$0.00	\$0.00	\$0.00	\$0.00	\$0.00	\$0.00	\$0.00
Sep	\$0.00	\$0.00	\$0.00	\$0.00	\$0.00	\$0.00	\$0.00	\$0.00	\$0.00	\$0.00	\$0.00	\$0.00	\$0.00
Oct	\$0.00	\$0.00	\$0.00	\$0.00	\$0.00	\$0.00	\$0.00	\$0.00	\$0.00	\$0.00	\$0.00	\$0.00	\$0.00
Nov													
Dec													
Jan 20													
Feb													ĺ
Mar													
Apr													ĺ
May													
Jun													
SFY20 TOTAL	\$0.00	\$0.00	\$0.00	\$0.00	\$0.00	\$0.00	\$0.00	\$0.00	\$0.00	\$0.00	\$0.00	\$0.00	\$0.00
SFY20 AVG	\$0.00	\$0.00	\$0.00	\$0.00	\$0.00	\$0.00	\$0.00	\$0.00	\$0.00	\$0.00	\$0.00	\$0.00	\$0.00

NOTE: ALL NON-CASH AID CODE PAYMENTS ARE ADDED TO COLUMN # 4 & 7 & 14.

HAND KEY FROM PERSONS COUNT

AID CODE: TL

STATE FISCAL YEAR 2020

	(1) (2)		(3)				(4)				(5)				(6)				(7)				(8)		
		I	GROSS G PAID WITH HOUS	I PUBLIC			GROSS G PAID WI PUBLIC H	THOUT			TOTAL GRANT				GRAI CANCELL WITH PU HOUS	ATIONS JBLIC			GRA CANCELL WITHOUT HOUS	ATIONS PUBLIC			TOTAL (CANCELI		
MONTH		CASE	ADULT	CHILD	RECIP	CASE	ADULT	CHILD	RECIP	CASE	ADULT	CHILD	RECIP	CASE	ADULT	CHILD	RECIP	CASE	ADULT	CHILD	RECIP	CASE	ADULT	CHILD	RECIP
Jul 19		0	0	0	0	0	0	0	0	0	0	0	0	0	0	0	0	0	0	0	0	0	0	0	0
Aug		0	0	0	0	0	0	0	0	0	0	0	0	0	0	0	0	0	0	0	0	0	0	0	0
Sep		0	0	0	0	0	0	0	0	0	0	0	0	0	0	0	0	0	0	0	0	0	0	0	0
Oct		0	0	0	0	0	0	0	0	0	0	0	0	0	0	0	0	0	0	0	0	0	0	0	0
Nov																									
Dec																									
Jan 20																									
Feb																									
Mar																									
Apr																									
May																									
Jun																									
SFY20 TOTAL		0	0	0	0	0	0	0	0	0	0	0	0	0	0	0	0	0	0	0	0	0	0	0	0
SFY20 AVG		0	0	0	0	0	0	0	0	0	0	0	0	0	0	0	0	0	0	0	0	0	0	0	0

		(9)				(10)				(11)			(12)
		NET GRAN WITH PO HOUS	UBLIC			NET GRAN WITHOUT HOUS	PUBLIC			NET GRAN	TS PAID		AVG FAM
MONTH	CASE	ADULT	CHILD	RECIP	CASE	ADULT	CHILD	RECIP	CASE	ADULT	CHILD	RECIP	SIZE
Jul 19	0	0	0	0	0	0	0	0	0	0	0	0	0.00
Aug	0	0	0	0	0	0	0	0	0	0	0	0	0.00
Sep	0	0	0	0	0	0	0	0	0	0	0	0	0.00
Oct	0	0	0	0	0	0	0	0	0	0	0	0	0.00
Nov													
Dec													
Jan 20													
Feb													
Mar													
Apr													
May													
Jun													
SFY20 TOTAL	0	0	0	0	0	0	0	0	0	0	0	0	
SFY20 AVG	0	0	0	0	0	0	0	0	0	0	0	0	0.00

SOURCES: AFR18A FOR CASES, RECIPIENTS & EXPENDITURES. AFR10A FOR CANCELLATIONS.

K:\BUDGET\R&S\Caseload by Aid Code\DWSS Secondary

AID CODE: TL

STATE FISCAL YEAR 2020

	(13)	(14)	(15)	(16)	(17)	(18)	(19)	(20)	(21)	(22)	(23)	(24)	(25)
	GROSS TOTAL	GROSS TOTAL	GROSS	TOTAL	TOTAL	(10)	NET TOTAL	NET TOTAL	NET	AVG	AVG	AVG	AVG
	GRANTS PAID	GRANTS PAID	TOTAL	CANCELLATIONS	CANCELLATIONS		GRANTS PAID	GRANTS PAID	TOTAL	GRANT	GRANT	GRANT	GRANT
	WITH PUBLIC	WITHOUT PUBLIC	GRANTS	WITH	WITHOUT	TOTAL	WITH PUBLIC	WITHOUT PUBLIC	GRANTS	PER RECIP	PER RECIP	PER	PER
MONTH	HOUSING	HOUSING	PAID	PUBLIC HOUSING	PUBLIC HOUSING	CANCELLATIONS	HOUSING	HOUSING	PAID	WITH PH	W/O PH	RECIP	FAMILY
Jul 19	\$0.00	\$0.00	\$0.00	\$0.00	\$0.00	\$0.00	\$0.00	\$0.00	\$0.00	\$0.00	\$0.00	\$0.00	\$0.00
Aug	\$0.00	\$0.00	\$0.00	\$0.00	\$0.00	\$0.00	\$0.00	\$0.00	\$0.00	\$0.00	\$0.00	\$0.00	\$0.00
Sep	\$0.00	\$0.00	\$0.00	\$0.00	\$0.00	\$0.00	\$0.00	\$0.00	\$0.00	\$0.00	\$0.00	\$0.00	\$0.00
Oct	\$0.00	\$0.00	\$0.00	\$0.00	\$0.00	\$0.00	\$0.00	\$0.00	\$0.00	\$0.00	\$0.00	\$0.00	\$0.00
Nov													
Dec													
Jan 20													
Feb													
Mar													
Apr													
May													
Jun													
SFY20 TOTAL	\$0.00	\$0.00	\$0.00	\$0.00	\$0.00	\$0.00	\$0.00	\$0.00	\$0.00	\$0.00	\$0.00	\$0.00	\$0.00
SFY20 AVG	\$0.00	\$0.00	\$0.00	\$0.00	\$0.00	\$0.00	\$0.00	\$0.00	\$0.00	\$0.00	\$0.00	\$0.00	\$0.00

NOTE: ALL NON-CASH AID CODE PAYMENTS ARE ADDED TO COLUMN # 4 & 7 & 14.

TANF CASH SELF SUFFICIENCY GRANT CASELOAD HISTORY

HAND KEY FROM PERSONS COUNT

AID CODE: SG

STATE FISCAL YEAR 2020

	(1) (2)		(3)				(4)				(5)				(6)				(7)				(8)		
			GROSS G PAID WITH HOUS	PUBLIC			GROSS G PAID WI' PUBLIC H	THOUT			TOTAL GRANTS				GRAI CANCELL WITH PU HOUS	ATIONS JBLIC			GRA CANCELL WITHOUT HOUS	ATIONS PUBLIC			TOTAL (
MONTH		CASE	ADULT	CHILD	RECIP	CASE	ADULT	CHILD	RECIP	CASE	ADULT	CHILD	RECIP	CASE	ADULT	CHILD	RECIP	CASE	ADULT	CHILD	RECIP	CASE	ADULT	CHILD	RECIP
Jul 19		0	0	0	0	6	8	11	19	6	8	11	19	0	0	0	0	0	0	0	0	0	0	0	0
Aug		0	0	0	0	0	0	0	0	0	0	0	0	0	0	0	0	0	0	0	0	0	0	0	0
Sep		0	0	0	0	2	2	4	6	2	2	4	6	0	0	0	0	0	0	0	0	0	0	0	0
Oct		0	0	0	0	2	3	2	5	2	3	2	5	0	0	0	0	0	0	0	0	0	0	0	0
Nov																									
Dec																									
Jan 20																									
Feb																									
Mar																									
Apr																									
May																									
Jun																									
SFY20 TOTAL		0	0	0	0	10	13	17	30	10	13	17	30	0	0	0	0	0	0	0	0	0	0	0	0
SFY20 AVG		0	0	0	0	3	3	4	8	3	3	4	8	0	0	0	0	0	0	0	0	0	0	0	0

		(9)				(10)				(11)			(12)
		NET GRAN WITH PI HOUS	UBLIC			NET GRAN WITHOUT HOUS	PUBLIC			NET GRAN	TS PAID		AVG FAM
MONTH	CASE	ADULT	CHILD	RECIP	CASE	ADULT	CHILD	RECIP	CASE	ADULT	CHILD	RECIP	SIZE
Jul 19	0	0	0	0	6	8	11	19	6	8	11	19	3.17
Aug	0	0	0	0	0	0	0	0	0	0	0	0	0.00
Sep	0	0	0	0	2	2	4	6	2	2	4	6	3.00
Oct	0	0	0	0	2	3	2	5	2	3	2	5	2.50
Nov													
Dec													
Jan 20													
Feb													
Mar													
Apr													
May													
Jun													
SFY20 TOTAL	0	0	0	0	10	13	17	30	10	13	17	30	
SFY20 AVG	0	0	0	0	3	3	4	8	3	3	4	8	2.17

OURCES: AFR18A FOR CASES, RECIPIENTS & EXPENDITURES. AFR10A FOR CANCELLATIONS.

 $\ensuremath{^{**}}$ All Averages are based on months of reported cases load, including zeros.

K:\BUDGET\R&S\Caseload by Aid Code\DWSS Secondary

TANF CASH SELF SUFFICIENCY GRANT CASELOAD HISTORY

AID CODE: SG

STATE FISCAL YEAR 2020

	(4.8)	(4.6)					(40)	(80)	(84)				
	(13)	(14)	(15)	(16)	(17)	(18)	(19)	(20)	(21)	(22)	(23)	(24)	(25)
	GROSS TOTAL	GROSS TOTAL	GROSS	TOTAL	TOTAL		NET TOTAL	NET TOTAL	NET	AVG	AVG	AVG	AVG
	GRANTS PAID	GRANTS PAID	TOTAL	CANCELLATIONS	CANCELLATIONS		GRANTS PAID	GRANTS PAID	TOTAL	GRANT	GRANT	GRANT	GRANT
	WITH PUBLIC	WITHOUT PUBLIC	GRANTS	WITH	WITHOUT	TOTAL	WITH PUBLIC	WITHOUT PUBLIC	GRANTS	PER RECIP	PER RECIP	PER	PER
MONTH	HOUSING	HOUSING	PAID	PUBLIC HOUSING	PUBLIC HOUSING	CANCELLATIONS	HOUSING	HOUSING	PAID	WITH PH	W/O PH	RECIP	FAMILY
Jul 19	\$0.00	\$8,655.00	\$8,655.00	\$0.00	\$0.00	\$0.00	\$0.00	\$8,655.00	\$8,655.00	\$0.00	\$455.53	\$455.53	\$1,442.50
Aug	\$0.00	\$0.00	\$0.00	\$0.00	\$0.00	\$0.00	\$0.00	\$0.00	\$0.00	\$0.00	\$0.00	\$0.00	\$0.00
Sep	\$0.00	\$5,394.00	\$5,394.00	\$0.00	\$0.00	\$0.00	\$0.00	\$5,394.00	\$5,394.00	\$0.00	\$899.00	\$899.00	\$2,697.00
Oct	\$0.00	\$3,602.00	\$3,602.00	\$0.00	\$0.00	\$0.00	\$0.00	\$3,602.00	\$3,602.00	\$0.00	\$720.40	\$720.40	\$1,801.00
Nov													
Dec													
Jan 20													
Feb													
Mar													
Apr													
May													
Jun													
SFY20 TOTAL	\$0.00	\$17,651.00	\$17,651.00	\$0.00	\$0.00	\$0.00	\$0.00	\$17,651.00	\$17,651.00	\$0.00	\$2,074.93	\$2,074.93	\$5,940.50
SFY20 AVG	\$0.00	\$4,412.75	\$4,412.75	\$0.00	\$0.00	\$0.00	\$0.00	\$4,412.75	\$4,412.75	\$0.00	\$518.73	\$518.73	\$1,485.13

NOTE: ALL NON-CASH AID CODE PAYMENTS ARE ADDED TO COLUMN # 4 & 7 & 14.

ADULT MED ONLY CASELOAD HISTORY AID CODES: TR, PM, CH, AM, SN, EM4, MCB, AO, OBRA "5" STATE FISCAL YEAR 2020

			ID CODE TO			1		ID CODE D					ID CODE OF					D CODE 13		- 1
			AID CODE TR					ID CODE P					ID CODE CH					ID CODE AN		
	AID	AID	AID	AID	AID	AID	AID	AID	AID	AID	AID	AID	AID	AID	AID	AID	AID	AID	AID	AID
	CODE	CODE	CODE	CODE	CODE	CODE	CODE	CODE	CODE	CODE	CODE	CODE	CODE	CODE	CODE	CODE	CODE	CODE	CODE	CODE
	TR	TR	TR	TR	TR	PM	PM	PM	PM	PM	CH	CH	CH	CH	CH	AM	AM	AM	AM	AM
	TOTAL	ADULT	CHILD	TOTAL	FAMILY	TOTAL	#REF!	CHILD	TOTAL	FAMILY	TOTAL	ADULT	CHILD	TOTAL	FAMILY	TOTAL	ADULT	CHILD	TOTAL	FAMILY
	CASES	RECIPS	RECIPS	RECIPS	SIZE	CASES	RECIPS	RECIPS	RECIPS	SIZE	CASES	RECIPS	RECIPS	RECIPS	SIZE	CASES	RECIPS	RECIPS	RECIPS	
Jul 19	2,709	3,654	4,382	8,036	2.97	0	0	0	0	0.00	125,824	19,431	231,995	251,426	2.00	41,888	45,358	0	45,358	1.08
Aug	2,674	3,587	4,342	7,929	2.97	0	0	0	0	0.00	125,935	19,686	231,974	251,660	2.00	41,897	45,319	0	45,319	1.08
Sep	2,683	3,612	4,382	7,994	2.98	0	0	0	0	0.00	125,641	19,710	231,566	251,276	2.00	41,842	45,218	0	45,218	1.08
Oct	2,679	3,605	4,351	7,956	2.97	0	0	0	0	0.00	125,300	19,657	230,731	250,388	2.00	41,600	44,970	2	44,972	1.08
Nov	· ·	· ·									ĺ		· ·	ĺ		· ·	· 1			
Dec																				
Jan 20																				
Feb																				
Mar																				
Apr																				
May																				
Jun																				
SFY20 TOTAL	10,745	14,458	17,457	31,915		0	0	0	0		502,700	78,484	926,266	1,004,750		167,227	180,865	2	180,867	
SFY20 AVG	2,686	3,615	4,364	7,979	3	0	0	0	0	0.00	125,675	19,621	231,567	251,188	2.00	41,807	45,216	1	45,217	1.08

			AID CODE SN					EM4				Al	D CODE MO	СВ			A	ID CODE A	0	
	AID	AID	AID	AID	AID	AID	AID	AID	AID	AID	AID	AID	AID	AID	AID	AID	AID	AID	AID	AID
	CODE	CODE	CODE	CODE	CODE	CODE	CODE	CODE	CODE	CODE	CODE	CODE	CODE	CODE	CODE	CODE	CODE	CODE	CODE	CODE
	SN	SN	SN	SN	SN	EM4	EM4	EM4	EM4	EM4	MCB	MCB	MCB	MCB	MCB	AO	AO	AO	AO	AO
	TOTAL	ADULT	CHILD	TOTAL	FAMILY	TOTAL	ADULT	CHILD	TOTAL	FAMILY	TOTAL	ADULT	CHILD	TOTAL	FAMILY		ADULT	CHILD	TOTAL	FAMILY
MONTH	CASES	RECIPS	RECIPS	RECIPS	SIZE	CASES	RECIPS	RECIPS	RECIPS	SIZE	CASES	RECIPS	RECIPS	RECIPS	SIZE	CASES	RECIPS	RECIPS	RECIPS	SIZE
Jul 19	0	0	0	0	0.00	1,614	1,586	32	1,618	1.00	137	137	0	137	1.00	629	629	0	629	1.00
Aug	0	0	0	0	0.00	1,589	1,562	33	1,595	1.00	131	131	0	131	1.00	634	634	0	634	1.00
Sep	0	0	0	0	0.00	1,548	1,523	31	1,554	1.00	128	128	0	128	1.00	637	637	0	637	1.00
Oct	0	0	0	0	0.00	1,516	1,485	38	1,523	1.00	126	126	0	126	1.00	644	644	0	644	1.00
Nov																				
Dec																				
Jan 20																				
Feb																				
Mar																				
Apr																				
May																				
Jun																				
SFY20 TOTAL	0	0	0	0		6,267	6,156	134	6,290		522	522	0	522		2,544	2,544	0	2,544	
SFY20 AVG	0	0	0	0	0.00	1,567	1,539	34	1,573	1.00	131	131	0	131	1.00	636	636	0	636	1.00

			OBRA "5"			TOTA	L MED ONI	LY (INCLUI	DES CHAP	& PE)		AID C	ODE CH WIT	H PE			AID C	ODE AM WI	TH PE	
						TOT	TOT	TOT	TOT	TOT	AID	AID	AID	AID	AID	AID	AID	AID	AID	AID
						MED	MED	MED	MED	MED	CODE	CODE	CODE	CODE	CODE	CODE	CODE	CODE	CODE	CODE
	OBRA "5"	ONLY	ONLY	ONLY	ONLY	ONLY	CH	CH	СН	CH	CH	AM	AM	AM	AM	AM				
	TOTAL	ADULT	CHILD	TOTAL	FAMILY	TOTAL	ADULT	CHILD	TOTAL	FAMILY	TOTAL	ADULT	CHILD	TOTAL	FAMILY	TOTAL	ADULT	CHILD	TOTAL	FAMILY
MONTH	CASES	RECIPS	RECIPS	RECIPS	SIZE	CASES	RECIPS	RECIPS	RECIPS	SIZE	CASES	RECIPS	RECIPS	RECIPS	SIZE		RECIPS	RECIPS	RECIPS	SIZE
Jul 19	984	0	992	992	1.01	173,785	70,795	237,401	308,196	1.77	125,824	19,431	231,995	251,426		41,888	45,358	0	45,358	1.08
Aug	1,013	0	1,024	1,024	1.01	173,873	70,919	237,373	308,292	1.77	125,935	19,686	231,974	251,660		41,897	45,319	0	45,319	1.08
Sep	1,037	0	1,051	1,051	1.01	173,516	70,828	237,030	307,858	1.77	125,641		231,566	251,276		41,842	45,218	0	45,218	1.08
Oct	1,083	0	1,097	1,097	1.01	172,948	70,487	236,219	306,706	1.77	125,300	19,657	230,731	250,388	2.00	41,600	44,970	2	44,972	1.08
Nov																				
Dec																				
Jan 20																				
Feb																				
Mar																				
Apr																				
May																				
Jun																				
SFY20 TOTAL	4,117	0	4,164	4,164		694,122	283,029	948,023	1,231,052		502,700	78,484	926,266	1,004,750		167,227	180,865	2	180,867	
SFY20 AVG	1,029	0	1,041	1,041	1.01	173,531	70,757	237,006	307,763	1.77	125,675	19,621	231,567	251,188	2.00	41,807	45,216	1	45,217	1.08

SOURCES: K:\BUDGET\R&S\Caseload by Aid Code\DWSS Secondary
'ADULT MED' PREVIOUSLY KNOWN AS 'TANF MED'

NOTE:

ACA MED CASELOAD HISTORY AID CODES: CH1, AM1, CA, EM2, EM8 STATE FISCAL YEAR 2020

			AM1 - 13					CH1 - 11					CA - 13					EM2 - 13		
	AID	AID	AID	AID	AID	AID	AID	AID	AID	AID	AID	AID	AID	AID	AID	AID	AID	AID	AID	AID
	CODE	CODE	CODE	CODE	CODE	CODE	CODE	CODE	CODE	CODE	CODE	CODE	CODE	CODE	CODE	CODE	CODE	CODE	CODE	CODE
	AM1	AM1	AM1	AM1	AM1	CH1	CH1	CH1	CH1	CH1	CA	CA	CA	CA	CA	EM2	EM2	EM2	EM2	EM2
	TOTAL	ADULT	CHILD	TOTAL	FAMILY	TOTAL	ADULT	CHILD	TOTAL	FAMILY	TOTAL	ADULT	CHILD		FAMILY	TOTAL	ADULT	CHILD	TOTAL	FAMILY
	CASES	RECIPS	RECIPS	RECIPS	SIZE	CASES	RECIPS	RECIPS	RECIPS	SIZE	CASES	RECIPS	RECIPS	RECIPS	SIZE	CASES	RECIPS	RECIPS	RECIPS	SIZE
Jul 19	49,182	58,988	0	58,988	1.20	7,749	801	12,197	12,998	1.68	144,336	150,737	0	150,737	1.04	655	661	0	661	1.01
Aug	49,082	58,837	0	58,837	1.20	7,748	806	12,177	12,983		144,365	150,729	1	150,730	1.04	612	617	0	617	
Sep	48,895	58,611	0	58,611	1.20	7,691	792	12,071	12,863	1.67	144,513	150,862	1	150,863	1.04	612	619	0	619	
Oct	48,916	58,588	0	58,588	1.20	7,747	820	12,101	12,921	1.67	144,897	151,183	2	151,185	1.04	620	625	0	625	1.01
Nov																				
Dec																				
Jan 20																				
Feb																				
Mar																				
Apr																				
May																				
Jun																				
SFY20 TOTAL	196,075	235,024	0	235,024		30,935	3,219	48,546	51,765		578,111	603,511	4	603,515		2,499	2,522	0	2,522	
SFY20 AVG	49,019	58,756	0	58,756	1.20	7,734	805	12,137	12,941	1.67	144,528	150,878	1	150,879	1.04	625	631	0	631	1.01

			EM8 - 11			TOTAL A	CA MED	ONLY W/PE	- MANDA	TORY (11)	TOTAL	ACA MED	ONLY W/PI	E - OPTION	AL (13)		TOTAL A	CA W/PE -	(11 & 13)	
	AID	AID	AID	AID	AID	TOT	TOT	TOT	TOT	TOT	TOT	TOT	TOT	TOT	TOT	TOT	TOT	TOT	TOT	TOT
	CODE	CODE	CODE	CODE	CODE	ACA	ACA	ACA	ACA	ACA	ACA	ACA	ACA	ACA	ACA	ACA	ACA	ACA	ACA	ACA
	EM8	EM8	EM8	EM8	EM8	11	11	11	11	11	13	13	13	13	13	11 & 13	11 & 13	11 & 13	11 & 13	11 & 13
	TOTAL	ADULT	CHILD	TOTAL	FAMILY	TOTAL	ADULT	CHILD	TOTAL	FAMILY	TOTAL	ADULT	CHILD	TOTAL	FAMILY	TOTAL	ADULT	CHILD	TOTAL	FAMILY
MONTH	CASES	RECIPS	RECIPS	RECIPS	SIZE	CASES	RECIPS	RECIPS	RECIPS	SIZE	CASES	RECIPS	RECIPS	RECIPS	SIZE	CASES	RECIPS	RECIPS	RECIPS	SIZE
Jul 19	4	2	2	4	1.00	7,753	803	12,199	13,002	1.68	194,173	210,386	0	210,386	210,386	201,926	211,189	12,199	223,388	1.11
Aug	4	2	2	4	1.00	7,752	808	12,179	12,987	1.68	194,059	210,183	1	210,184	210,184	201,811	210,991	12,180	223,171	1.11
Sep	4	1	4	5	1.25	7,695	793	12,075	12,868	1.67	194,020	210,092	1	210,093	210,093	201,715	210,885	12,076	222,961	1.11
Oct	4	1	3	4	1.00	7,751	821	12,104	12,925	1.67	194,433	210,396	2	210,398	210,398	202,184	211,217	12,106	223,323	1.10
Nov								-									·			
Dec																				
Jan 20																				
Feb																				
Mar																				
Apr																				
May																				
Jun																				
SFY20 TOTAL	16	6	11	17		30,951	3,225	48,557	51,782		776,685	841,057	4	841,061		807,636	844,282	48,561	892,843	
SFY20 AVG	4	2	3	4	1.06	7,738	806	12,139	12,946	1.67	194,171	210,264	1	210,265	210,265	201,909	211,071	12,140	223,211	1.11

		AM	1 WITH PI	E- 13			СН	1 WITH PE	- 11			CA	WITH PE -	13	
	AID	AID	AID	AID	AID	AID	AID	AID	AID	AID	AID	AID	AID	AID	AID
	CODE	CODE	CODE	CODE	CODE	CODE	CODE	CODE	CODE	CODE	CODE	CODE	CODE	CODE	CODE
	AM1	AM1	AM1	AM1	AM1	CH1	CH1	CH1	CH1	CH1	CA	CA	CA	CA	CA
	TOTAL	ADULT	CHILD	TOTAL	FAMILY	TOTAL	ADULT	CHILD	TOTAL	FAMILY	TOTAL	ADULT	CHILD	TOTAL	FAMILY
MONTH	CASES	RECIPS	RECIPS	RECIPS	SIZE	CASES	RECIPS	RECIPS	RECIPS	SIZE	CASES	RECIPS	RECIPS	RECIPS	SIZE
Jul 19	49,182	58,988	0	58,988	1.20	7,749	801	12,197	12,998	1.68	144,336	150,737	0	150,737	1.04
Aug	49,082	58,837	0	58,837	1.20	7,748	806	12,177	12,983	1.68	144,365	150,729	1	150,730	1.04
Sep	48,895	58,611	0	58,611	1.20	7,691	792	12,071	12,863	1.67	144,513	150,862	1	150,863	1.04
Oct	48,916	58,588	0	58,588	1.20	7,747	820	12,101	12,921	1.67	144,897	151,183	2	151,185	1.04
Nov															
Dec															
Jan 20															
Feb															
Mar															
Apr															
May															
Jun															
SFY20 TOTAL	196,075	235,024	0	235,024		30,935	3,219	48,546	51,765		 578,111	603,511	4	603,515	
SFY20 AVG	49,019	58,756	0	58,756	1.20	7,734	805	12,137	12,941	1.67	144,528	150,878	1	150,879	1

K:\BUDGET\R&S\Caseload by Aid Code\DWSS Secondary
PE = PRESUMPTIVE MED-21b SOURCES:

PRESUMPTIVE ELIGIBILITY CASELOAD HISTORY AID CODES; AM, AMI, CH, CHI, CHP*, CA STATE FISCAL YEAR 2020

			AM - 12					AM1 - 13					CH - 12					CH1 - 11		
	AID	AID	AID	AID	AID	AID	AID	AID	AID	AID	AID	AID	AID	AID	AID	AID	AID	AID	AID	AID
	CODE	CODE	CODE	CODE	CODE	CODE	CODE	CODE	CODE	CODE	CODE	CODE	CODE	CODE	CODE	CODE	CODE	CODE	CODE	CODE
	AM	AM	AM	AM	AM	AM1	AM1	AM1	AM1	AM1	СН	СН	СН	СН	CH	CH1	CH1	CH1	CH1	CH1
	TOTAL	ADULT RECIPS	CHILD RECIPS	TOTAL RECIPS	FAMILY SIZE	TOTAL	ADULT RECIPS	CHILD RECIPS	TOTAL RECIPS	FAMILY SIZE		ADULT RECIPS	CHILD RECIPS	TOTAL RECIPS	FAMILY SIZE	TOTAL	ADULT RECIPS	CHILD RECIPS	TOTAL RECIPS	FAMILY SIZE
Jul 19	CASES	RECIFS	RECIFS	KECIFS	SIZE	CASES	RECIFS	RECIFS	RECIFS	SIZE	CASES	RECIFS	RECIFS	RECIFS	SIZE	CASES	KECIFS	RECIFS	KECIFS	SIZE
Aug																				
Sep																				
Oct																				
Nov																				
Dec																				
Jan 20																				
Feb																				
Mar																				
Apr May																				
Jun																				
SFY20 TOTAL																				
SFY20 AVG																				

			CHP - 12				TOTAL	CH (CH + C	(HP) - 12				CA - 13			TO	TAL PRES	UMPTIVE	ELIGIBIL	ITY
	AID	AID	AID	AID	AID	TOT	TOT	TOT	TOT	TOT	AID	AID	AID	AID	AID					
	CODE	CODE	CODE	CODE	CODE	CH	CH	CHILD	CH	CH	CODE	CODE	CODE	CODE	CODE	TOT	TOT	TOT	TOT	TOT
	CHP	CHP	CHP	CHP	CHP	11	11	11	11	11	CA	CA	CA	CA	CA	PE	PE	PE	PE	PE
	TOTAL	ADULT	CHILD		FAMILY	TOTAL	ADULT	CHILD	TOTAL	FAMILY	TOTAL	ADULT	CHILD	TOTAL	FAMILY	TOTAL	ADULT	CHILD		FAMILY
MONTH	CASES	RECIPS	RECIPS	RECIPS	SIZE	CASES	RECIPS	RECIPS	RECIPS	SIZE	CASES	RECIPS	RECIPS	RECIPS	SIZE	CASES	RECIPS	RECIPS	RECIPS	SIZE
Jul 19																				
Aug																				
Sep																				
Oct																				
Nov																				
Dec																				
Jan 20																				
Feb																				
Mar																				
Apr																				
May																				
Jun																				
SFY20 TOTAL																				
SFY20 AVG																				

SOURCE:

NOTE: *NOTE:

XXXXXX MONTHLY PE RECIPIENTS REPORT (CASE COUNT IS 1 FOR 1 RECIPIENT).
PROGRAM DOES NOT START UNTIL DECEMBER 2014.
"CHP" IS NOT AN AID CODE AND INCLUDED FOR TRACKING PURPOSES ONLY; SIGNIFIES PREGNANT WOMEN AND IS ADDED TO "CH"

TOTAL TANF CASH CASELOAD HISTORY

AID CODES: TN, TN1, TN2, CON, COK, COA, COS, TP, TL, SG

STATE FISCAL YEAR 2020

(1) (2)		(3)				(4)				(5)				(6)				(7)				(8)		
	1	GROSS G PAID WITH HOUS	PUBLIC			GROSS G PAID WIT PUBLIC H	THOUT			TOTAL O				GRA CANCELI WITH P HOUS	LATIONS UBLIC			GRA CANCELL WITHOUT HOUS	ATIONS PUBLIC			TOTAL (CANCELL		
MONTH	CASE	ADULT	CHILD	RECIP	CASE	ADULT	CHILD	RECIP	CASE	ADULT	CHILD	RECIP	CASE	ADULT	CHILD	RECIP	CASE	ADULT	CHILD	RECIP	CASE	ADULT	CHILD	RECIP
Jul 19	1,043	429	2,008	2,437	7,335	4,733	13,767	18,500	8,378	5,162	15,775	20,937	0	0	0	0	0	0	0	0	0	0	0	0
Aug	1,003	400	1,937	2,337	7,199	4,664	13,534	18,198	8,202	5,064	15,471	20,535	0	0	0	0	0	0	0	0	0	0	0	0
Sep	994	405	1,869	2,274	7,244	4,743	13,686	18,429	8,238	5,148	15,555	20,703	0	0	0	0	0	0	0	0	0	0	0	0
Oct	1,018	419	1,920	2,339	7,492	4,960	14,180	19,140	8,510	5,379	16,100	21,479	0	0	0	0	0	0	0	0	0	0	0	0
Nov																								
Dec																								
Jan 20																								
Feb																								
Mar																								
Apr																								
May																								
Jun																								
SFY20 TOTAL	4,058	1,653	7,734	9,387	29,270	19,100	55,167	74,267	33,328	20,753	62,901	83,654	0	0	0	0	0	0	0	0	0	0	0	0
SFY20 AVG	1,015	413	1,934	2,347	7,318	4,775	13,792	18,567	8,332	5,188	15,725	20,914	0	0	0	0	0	0	0	0	0	0	0	0

		(9)				(10)				(11)			(12)
		NET GRAN WITH PO HOUS	UBLIC			NET GRAN WITHOUT HOUS	PUBLIC			NET GRAN	ITS PAID		AVG
MONTH	CASE	ADULT	CHILD	RECIP	CASE	ADULT	CHILD	RECIP	CASE	ADULT	CHILD	RECIP	FAM SIZE
Jul 19	1,043	429	2,008	2,437	7,335	4,733	13,767	18,500	8,378	5,162	15,775	20,937	2.50
Aug	1,003	400	1,937	2,337	7,199	4,664	13,534	18,198	8,202	5,064	15,471	20,535	2.50
Sep	994	405	1,869	2,274	7,244	4,743	13,686	18,429	8,238	5,148	15,555	20,703	2.51
Oct	1,018	419	1,920	2,339	7,492	4,960	14,180	19,140	8,510	5,379	16,100	21,479	2.52
Nov													
Dec													
Jan 20													
Feb													
Mar													
Apr													
May													
Jun													
SFY20 TOTAL	4,058	1,653	7,734	9,387	29,270	19,100	55,167	74,267	33,328	20,753	62,901	83,654	
SFY20 AVG	1,015	413	1,934	2,347	7,318	4,775	13,792	18,567	8,332	5,188	15,725	20,914	2.51

SOURCES: INDIVIDUAL PAGES FOR EACH TANF CASH AID CODE.

TOTAL TANF CASH CASELOAD HISTORY

AID CODES: TN, TN1, TN2, CON, COK, COA, COS, TP, TL, SG

STATE FISCAL YEAR 2020

	(13)	(14)	(15)	(16)	(17)	(18)	(19)	(20)	(21)	(22)	(23)	(24)	(25)
	(13)	(14)	(15)			(18)	(19)	(20)	1 1	(22)	1 /	(24)	1 1
	GROSS TOTAL	GROSS TOTAL	GROSS	TOTAL	TOTAL		NET TOTAL	NET TOTAL	NET	AVG	AVG	AVG	AVG
	GRANTS PAID	GRANTS PAID	TOTAL	CANCELLATIONS	CANCELLATIONS		GRANTS PAID	GRANTS PAID	TOTAL	GRANT	GRANT	GRANT	GRANT
	WITH PUBLIC	WITHOUT PUBLIC	GRANTS	WITH	WITHOUT	TOTAL	WITH PUBLIC	WITHOUT PUBLIC	GRANTS	PER RECIP	PER RECIP	PER	PER
MONTH	HOUSING	HOUSING	PAID	PUBLIC HOUSING	PUBLIC HOUSING	CANCELLATIONS	HOUSING	HOUSING	PAID	WITH PH	W/O PH	RECIP	FAMILY
Jul 19	\$353,410.00	\$2,379,193.00	\$2,732,603.00	\$0.00	\$0.00	\$0.00	\$353,410.00	\$2,379,193.00	\$2,732,603.00	\$145.02	\$128.61	\$130.52	\$326.16
Aug	\$343,267.00	\$2,385,600.00	\$2,728,867.00	\$0.00	\$0.00	\$0.00	\$343,267.00	\$2,385,600.00	\$2,728,867.00	\$146.88	\$131.09	\$132.89	\$332.71
Sep	\$334,501.00	\$2,418,575.00	\$2,753,076.00	\$0.00	\$0.00	\$0.00	\$334,501.00	\$2,418,575.00	\$2,753,076.00	\$147.10	\$131.24	\$132.98	\$334.19
Oct	\$337,092.00	\$2,441,619.00	\$2,778,711.00	\$0.00	\$0.00	\$0.00	\$337,092.00	\$2,441,619.00	\$2,778,711.00	\$144.12	\$127.57	\$129.37	\$326.52
Nov													
Dec													
Jan 20													
Feb													
Mar													
Apr													
May													
Jun													
SFY20 TOTAL	\$1,368,270.00	\$9,624,987.00	\$10,993,257.00	\$0.00	\$0.00	\$0.00	\$1,368,270.00	\$9,624,987.00	\$10,993,257.00				
SFY20 AVG	\$342,067.50	\$2,406,246.75	\$2,748,314.25	\$0.00	\$0.00	\$0.00	\$342,067.50	\$2,406,246.75	\$2,748,314.25	\$145.78	\$129.63	\$131.44	\$329.90

NOTE: ALL NON-CASH AID CODE PAYMENTS ARE ADDED TO COLUMN # 4 & 7 & 14.

SOURCES: AFR18A FOR CASES, RECIPIENTS & EXPENDITURES. AFR10A FOR CANCELLATIONS.

K:\BUDGET\R&S\Caseload by Aid Code\DWSS Secondary

TOTAL TANF CASH, ADULT MED (PREVIOUSLY TANF MED), ACA & PRESUMPTIVE MED CASELOAD HISTORY

TANF CASH AID CODES: COA, COK, CON, COS, SG, TL, TN, TN1, TN2, TP - NOT MED ELIGIBLE STATE FISCAL YEAR 2020

			(1)				(2)				(3)				(4)				(5)					
	TOTAL	TANF (CASH CA	SES &	тот	AL ADUI	LT MEDI	CAID	то	TAL ACA		D	TOTAL	ADULT M		A MED	TOTAL		T MEDIC	AID &				ADULT
		RECIP	IENTS														ACA MED	ICAID WI	TH PWC (w/o Retro)	TANF	ADULT	ACA	MED
	(NOT N	MEDICA	ID ELIG	IBLE)														R&S US	E ONLY)		CASH	MED	MED	& ACA
	CASE	ADULT	CHILD	RECIP	CASE	ADULT	CHILD	RECIP	CASE	ADULT	CHILD	RECIP	CASE	ADULT	CHILD	RECIP	CASE	ADULT	CHILD	RECIP	AFS	AFS	AFS	AFS
Jul 19	8,378	5,162	15,775	20,937	47,961	51,364	5,406	56,770	201,926	211,189	12,199	223,388	249,887	262,553	17,605	280,158	375,711	281,984	249,600	531,584	2.50	1.18	1.11	1.12
Aug	8,202	5,064	15,471	20,535	47,938	51,233	5,399	56,632	201,811	210,991	12,180	223,171	249,749	262,224	17,579	279,803	375,684	281,910	249,553	531,463	2.50	1.18	1.11	1.12
Sep	8,238	5,148	15,555	20,703	47,875	51,118	5,464	56,582	201,715	210,885	12,076	222,961	249,590	262,003	17,540	279,543	375,231	281,713	249,106	530,819	2.51	1.18	1.11	1.12
Oct	8,510	5,379	16,100	21,479	47,648	50,830	5,488	56,318	202,184	211,217	12,106	223,323	249,832	262,047	17,594	279,641	375,132	281,704	248,325	530,029	2.52	1.18	1.10	1.12
Nov																								
Dec																								
Jan 20																								
Feb																								
Mar																								
Apr																								
May																								
Jun																								
SFY20 AVG	33,328	20,753	62,901	83,654	191,422	204,545	21,757	226,302	807,636	844,282	48,561	892,843	999,058	1,048,827	70,318	1,119,145	1,501,758	1,127,311	996,584	2,123,895				
SFY20 AVG	8,332	5,188	15,725	20,914	47,856	51,136	5,439	56,576	201,909	211,071	12,140	223,211	249,765	262,207	17,580	279,786	375,440	281,828	249,146	530,974	2.51	1.18	1.11	1.12

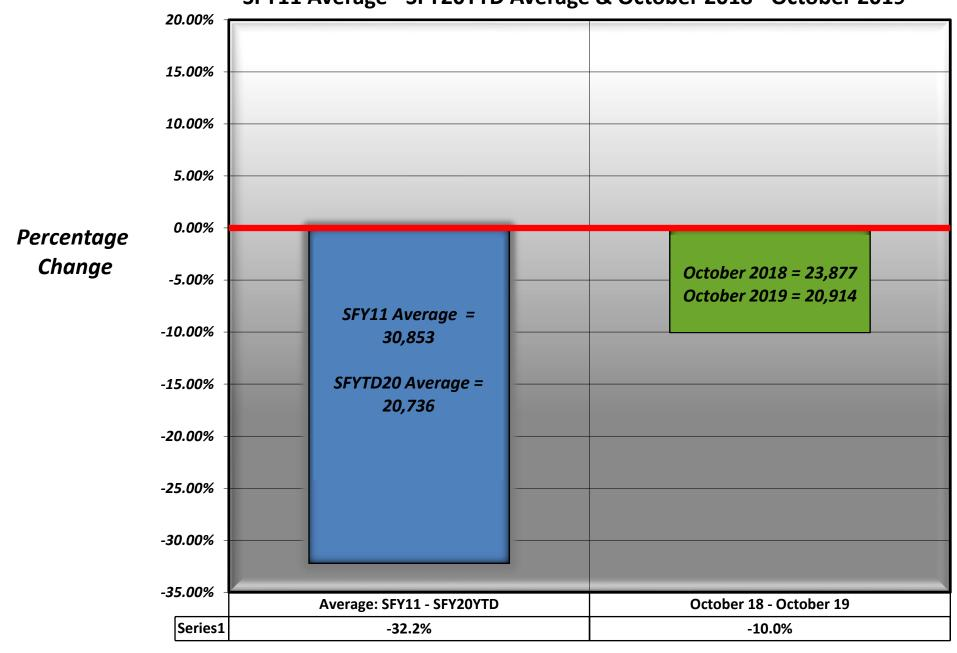
SOURCES: INDIVIDUAL PAGES FOR EACH TANF CASH AND MEDICAID ONLY AID CODE.

*NOTE: CASH AID CODES HAVE A DUAL AID CODE FOR TANF MED.

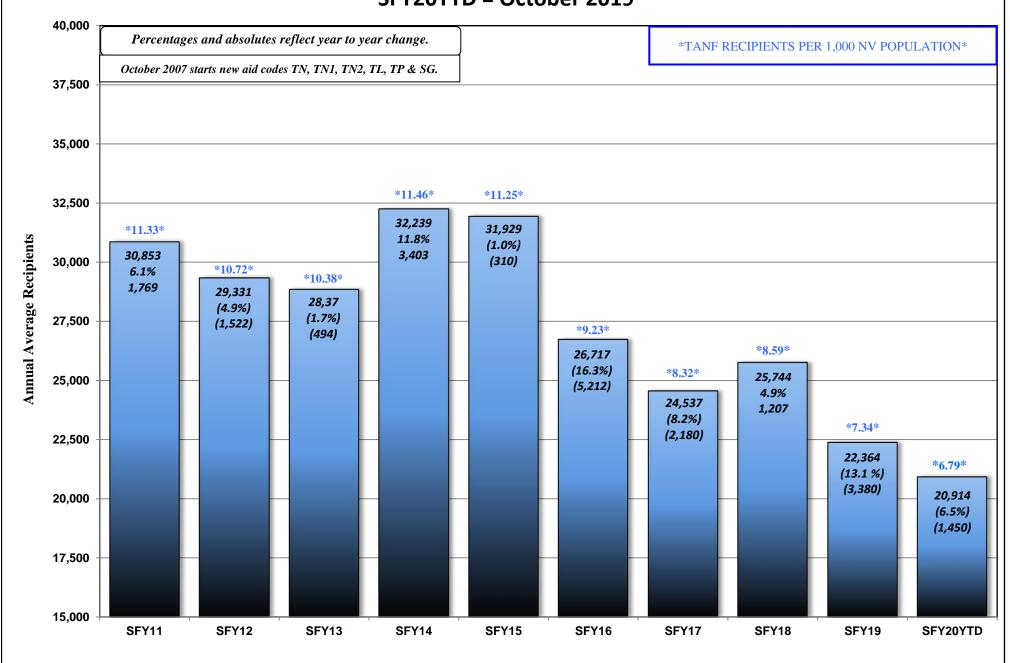
TANF MED RENAMED "ADULT MED" DUE TO CHANGES MADE BY THE AFFORDABLE HEALTH CARE ACT (ACA).

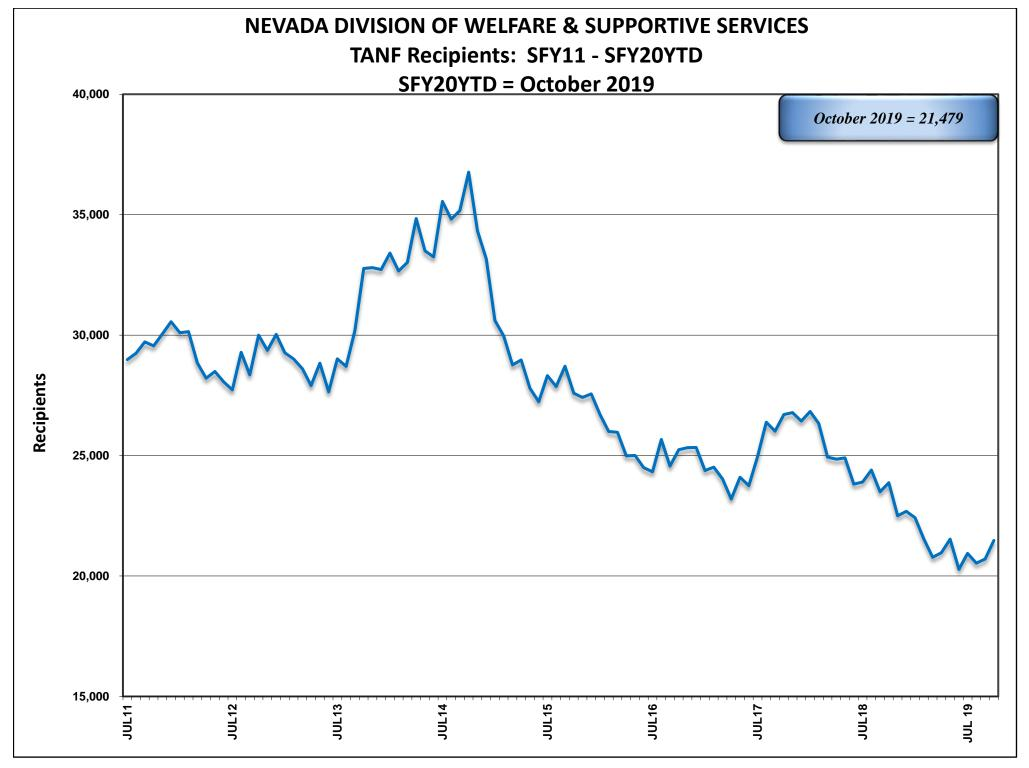
[&]quot;Presumptive Eligibility" aid codes are a combination of Adult Med and ACA Med aid codes. See page 21b for breakout.

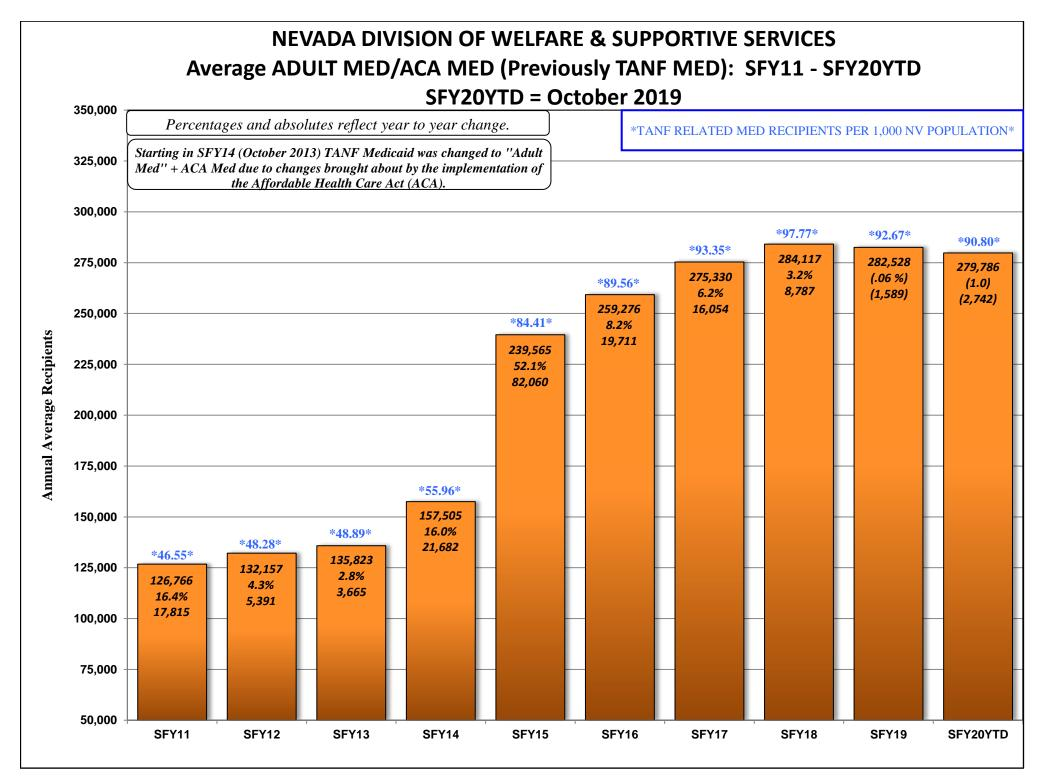
NEVADA DIVISION OF WELFARE & SUPPORTIVE SERVICES TANF Recipients Percentage Change SFY11 Average - SFY20YTD Average & October 2018 - October 2019



NEVADA DIVISION OF WELFARE & SUPPORTIVE SERVICES Average TANF Recipients: SFY11 - SFY20YTD SFY20YTD = October 2019







PREGNANT WOMAN AND CHILDREN (PWC) CASELOAD HISTORY

AID CODE: CH

STATE FISCAL YEAR 2020

	(1)	(2)	(3)	(4)	(5) AVERAGE
				TOTAL	FAMILY
MONTH	CASES	ADULTS	CHILDREN	RECIPIENTS	SIZE
Jul 19	125,824	19,431	231,995	251,426	2.00
Aug	125,935	19,686	231,974	251,660	2.00
Sep	125,641	19,710	231,566	251,276	2.00
Oct	125,300	19,657	230,731	250,388	2.00
Nov					
Dec					
Jan 20					
Feb					
Mar					
Apr					
May					
Jun					
SFY20 TOT	502,700	78,484	926,266	1,004,750	
SFY20 AVG	125,675	19,621	231,567	251,188	2.00

Note: Pregnant Women and Children (PWC) previously known as CHAP.

Sources: (1) DWSS Secondary spreadsheet, Cases Tab - Aid Code CH Cases.

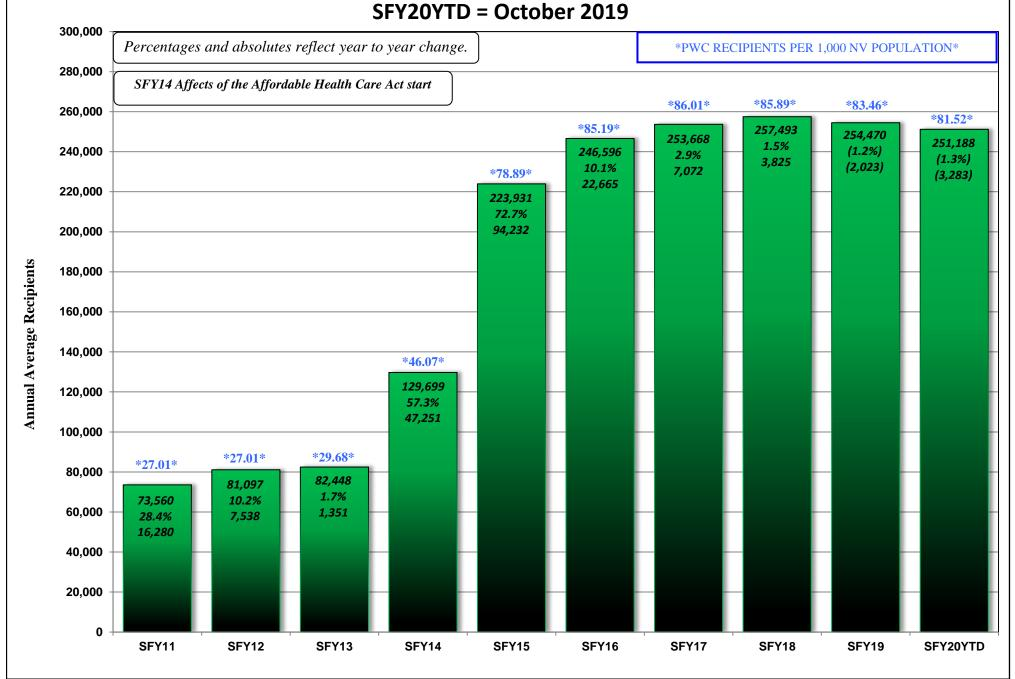
(2) DWSS Secondary spreadsheet, Adults Tab - Aid Code CH Adults.

(3) DWSS Secondary spreadsheet, Children Tab - Aid Code CH Children.

(4) Column (2) + Column (3).

(5) Column 4/Column 1.

NEVADA DIVISION OF WELFARE & SUPPORTIVE SERVICES Average PWC Recipients: SFY11 - SFY20YTD SFY20YTD = October 2019



AGED CASELOAD HISTORY

AID CODES: EM1, SI1, WB1, SS1, IN1, AD1, PK1, SU1, GC1, WS1, WW1

STATE FISCAL YEAR 2020

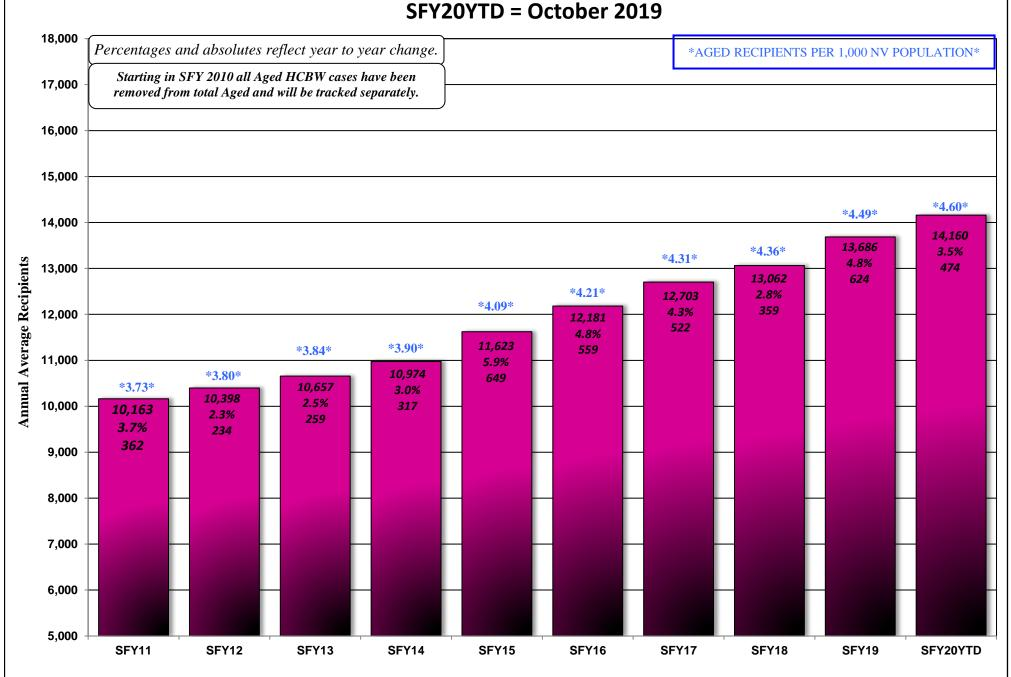
	(1)	(2)	(3)	(4)	(5)	(6)*	
					Total	DWSS	
	Tot XIX	Inst	Non-Inst	AGCF	Non-Inst	HCBW	
Month	Cases	Cases	Cases	Cases	Cases	Cases	
Jul 19	14,030	1,345	12,668	17	12,685	2,617	
Aug	14,075	1,346	12,712	17	12,729	2,614	
Sep	14,169	1,338	12,815	16	12,831	2,608	
Oct	14,366	1,368	12,982	16	12,998	2,593	
Nov							
Dec							
Jan 20							
Feb							
Mar							
Apr							
May							
Jun							
SFY20 TOT	56,640	5,397	51,177	66	51,243	10,432	
SFY20 AVG	14,160	1,349	12,794	17	12,811	2,608	

Sources:

- (1) DWSS Secondary spreadsheet, Cases tab: Total Cases for Aid codes EM1, SI1, WB1, SS1, IN1, AD1, PK1, SU1, GC1, WS1.
 - -Total of Columns 2, 3 & 4.
- (2) DWSS Secondary spreadsheet, Cases tab: Aid Codes SI1, SS1, WB1
- (3) DWSS Secondary spreadsheet, Cases tab: Total Cases for Aid codes AD1, EM1, IN1, PK1, SU1, WS1.
- (4) DWSS Secondary spreadsheet, Cases tab: Total Cases for Aid codes GC1.
- (5) Total of Columns 3 & 4.
- (6) DWSS Secondary spreadsheet, Cases tab: Aid codes AL1, HC1, HD1, HG1, HR1.

*Note: HCBW cases are included for information purposes only and are NOT included in Total XIX Cases

NEVADA DIVISION OF WELFARE & SUPPORTIVE SERVICES Average Aged Recipients: SFY11 - SFY20YTD SFY20YTD = October 2019



BLIND CASELOAD HISTORY

AID CODES: EM3, SI3, WB3, SS3, IN3, AD3, KB3, PK3, SU3, GC3, WW3, WS3

STATE FISCAL YEAR 2020

	(1)	(2)	(3)	(4)	(5)	(6)*
					Total	DWSS
	Total XIX	Inst	Non-Inst	AGCF	Non-Inst	HCBW
Month	Cases	Cases	Cases	Cases	Cases	Cases
Jul 19	347	10	337	0	337	43
Aug	339	10	329	0	329	46
Sep	348	10	338	0	338	48
Oct	355	10	345	0	345	51
Nov						
Dec						
Jan 20						
Feb						
Mar						
Apr						
May						
Jun						
SFY20 TOT	1,389	40	1,349	0	1,349	188
SFY20 AVG	347	10	337	0	337	47

Sources:

- (1) DWSS Secondary spreadsheet, Cases tab: Total Cases for Aid Codes EM3, SI3, WB3, SS3, IN3, AD3, KB3, PK3, SU3, GC3.
 - -Total of columns 2, 3 & 4.
- (2) DWSS Secondary spreadsheet, Cases tab: Total Cases for Aid Codes SI3, SS3, WB3
- (3) DWSS Secondary spreadsheet, Cases tab: Total Cases for Aid codes AD3, EM3, IN3, KB3, PK3, SU3, WS3, WW3.
- (4) DWSS Secondary spreadsheet, Cases tab: Total Cases for Aid codes GC3.
- (5) Total of Columns 3 & 4.
- (6) DWSS Secondary spreadsheet, Cases tab: Total Cases for Aid codes HD3, HG3, HR3.

*Note: HCBW cases are included for information purposes only and are NOT included in Total XIX Cases

DISABLED CASELOAD HISTORY

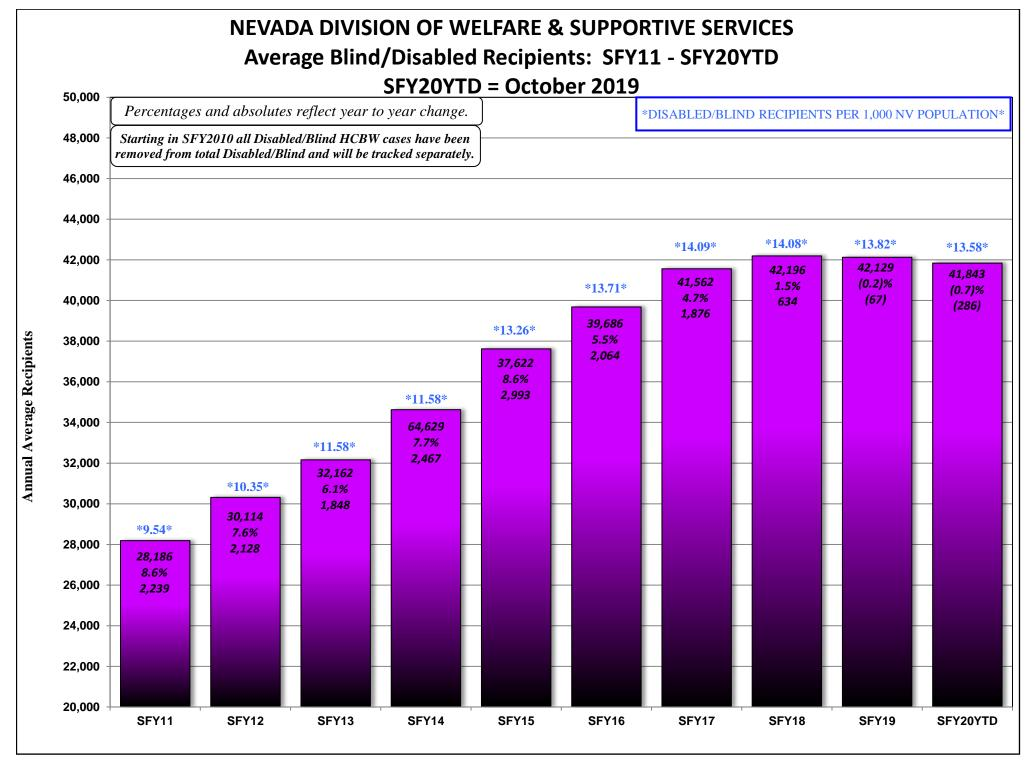
AID CODES: EM9, QD9, SI9, WB9, SS9, IN9, AD9, KB9, PR9, PK9, SU9, WS9, WW9 STATE FISCAL YEAR 2020

	(1)	(2)	(3)	(4)	(5)	(6)*
					Total	DWSS
	Total XIX	Inst	Non-Inst	AGCF	Non-Inst	HCBW
Month	Cases	Cases	Cases	Cases	Cases	Cases
Jul 19	41,509	806	40,694	9	40,703	2,903
Aug	41,420	800	40,612	8	40,620	2,917
Sep	41,510	804	40,697	9	40,706	2,957
Oct	41,544	810	40,726	8	40,734	2,968
Nov						
Dec						
Jan 20						
Feb						
Mar						
Apr						
May						
Jun						
SFY20 TOT	165,983	3,220	162,729	34	162,763	11,745
SFY20 AVG	41,496	805	40,682	9	40,691	2,936

Sources:

- (1) DWSS Secondary spreadsheet, Cases tab: Total Cases for Aid Codes EM9, QD9, SI9, WB9, SS9, IN9, AD9, KB9, PK9, PR9, SU9, WS9, WW9 -(includes OBRAS). Total of columns 2, 3 & 4
- (2) DWSS Secondary spreadsheet, Cases tab: Total Cases for Aid Codes SI9, SS9, WB9
- (3) DWSS Secondary spreadsheet, Cases tab: Total Cases for Aid codes AD9, EM9, IN9, KB9, PK9, PR9, QD9, SU9, WS9, WW9.
- (4) DWSS Secondary spreadsheet, Cases tab: Total Cases for Aid codes GC9.
- (5) Total of Columns 3 & 4.
- (6) DWSS Secondary spreadsheet, Cases tab:Total Cases for Aid codes HD9, HR9.

*Note: HCBW cases are included for information purposes only and are NOT included in Total XIX Cases



MAABD CASELOAD HISTORY

INCLUDES ALL AGED, BLIND, DISABLED AID CODES

STATE FISCAL YEAR 2020

	(1)	(2)	(3)	(4)	(5)	(6)*
					Total	DWSS
	Total XIX	Inst	Non-Inst	AGCF	Non-Inst	HCBW
Month	Cases	Cases	Cases	Cases	Cases	Cases
Jul 19	55,886	2,161	53,699	26	53,725	5,563
Aug	55,834	2,156	53,653	25	53,678	5,577
Sep	56,027	2,152	53,850	25	53,875	5,613
Oct	56,265	2,188	54,053	24	54,077	5,612
Nov						
Dec						
Jan 20						
Feb						
Mar						
Apr						
May						
Jun						
SFY20 TOT	224,012	8,657	215,255	100	215,355	22,365
SFY20 AVG	56,003	2,164	53,814	25	53,839	5,591

Sources: Sum of Aged, Blind & Disabled Reports

*Note: HCBW cases are included for information purposes only and are NOT included in Total XIX Cases.

HOME & COMMUNITY BASED WAIVER (HCBW) CASELOAD HISTORY

AID CODES: HD1, HD3, HD9, HC1, HG1, HG3, AL1, HR1, HR3, HR9

STATE FISCAL YEAR 2020

	DWSS	DHCFP	DWSS	DHCFP	DWSS	DHCFP	DWSS	DHCFP
	WIN	WIN	HCBW - FE (Formerly CHIP)	HCBW - FE (Formerly CHIP)	IID (Formerly MR/RC)	IID (Formerly	HCBW	HCBW
	HD1, HD3, HD9		AL1, HC1, HG1, HG3		HR1, HR3, HR9	MR/RC)	TOTAL	TOTAL
Month	Cases	Cases	Cases	Cases	Cases	Cases	Cases	Cases
Jul 19	859	854	2,366	2,279	2,338	2,330	5,563	5,463
Aug	864	869	2,360	2,295	2,353	2,346	5,577	5,510
Sep	881	876	2,353	2,286	2,379	2,346	5,613	5,508
Oct	888	877	2,334	2,331	2,390	2,359	5,612	5,567
Nov		0		0		0		0
Dec		0		0		0		0
Jan 20		0		0		0		0
Feb		0		0		0		0
Mar		0		0		0		0
Apr		0		0		0		0
May		0		0		0		0
Jun		0		0		0		0
SFY20 TOT	3,492	3,476	9,413	9,191	9,460	9,381	22,365	22,048
SFY20 AVG	873	869	2,353	2,298	2,365	2,345	5,591	5,512

NOTE: DHCFP HCBW CASES ARE PROVIDED BY DHCFP AND MAY HAVE UP TO A 2 TO 3 MONTH LAG.

NOTE: EFFECTIVE AUGUST 2014, THE AL WAIVER IS COMBINED WITH THE CHIP WAIVER

NOTE: EFFECTIVE MAY 2016 CHIP WAIVER WAS RENAMED TO HCBW-FE (HOME AND COMMUNITY BASED WAIVER FOR THE FRAIL ELDERLY)

NOTE: DWSS HCBW CASES ARE FROM AFR56A MONTHLY AID CODE REPORT FOR THE CURRENT MONTH.

DWSS SOURCE: AFR56A, Total Cases for Aid Codes HD1, HD3, HD9, HC1, HG1, HG3, AL1, HR1, HR3, HR9.

DHCFP SOURCE: Monthly HCBW report from DHCFP.

WIN = Persons with Physical Disabilities

HCBW-FE (Formerly CHIP) = Home and Community Based Waiver for the Frail Elderly

IID (Formerly MR/RC) = Individuals with Intellectual Disabilities

QUALIFIED MEDICARE BENEFICIARY (QMB) CASELOAD HISTORY

AID CODES: QM1, QM3 & QM9

STATE FISCAL YEAR 2020

	Aged	Blind	Disabled	MAABD
Month	Cases (QM1)	Cases (QM3)	Cases (QM9)	Cases
Jul 19	15,152	48	10,742	25,942
Aug	15,122	52	10,683	25,857
Sep	15,338	50	10,591	25,979
Oct	15,423	46	10,474	25,943
Nov				
Dec				
Jan 20				
Feb				
Mar				
Apr				
May				
Jun				
SFY20 TOT	61,035	196	42,490	103,721
SFY20 AVG	15,259	49	10,623	25,930

SOURCES: DWSS Secondary spreadsheet, Cases tab - Total Cases for Aid Codes QM1, QM3, QM9.

NOTES: 1. QMB income level is 100% of poverty.

SPECIAL LOW-INCOME MEDICARE BENEFICIARY (SLMB) CASELOAD HISTORY

$AID\ CODES:\ QI1,\ QI3,\ QI9,\ SL1,\ SL3,\ SL9$

STATE FISCAL YEAR 2020

	QII	QI3	Q19	QI	SLMB	SLMB	SLMB	SLMB
	Aged	Blind	Disabled	MAABD	Aged (SL1)	Blind (SL3)	Disabled (SL9)	MAABD
Month	Cases	Cases	Cases	Cases	Cases	Cases	Cases	Cases
Jul 19	3,665	12	2,746	6,423	6,018	27	5,133	11,178
Aug	3,681	14	2,703	6,398	6,045	27	5,116	11,188
Sep	3,676	14	2,688	6,378	6,102	27	5,114	11,24
Oct	3,685	14	2,680	6,379	6,174	29	5,099	11,302
Nov								
Dec								
Jan 20								
Feb								
Mar								
Apr								
May								
Jun								
SFY20 TOT	14,707	54	10,817	25,578	24,339	110	20,462	44,911
SFY20 AVG	3.677	14	2,704	6,395	6.085	28	5,116	11.22

	SLMB/QI	SLMB/QI	SLMB/QI	SLMB/QI
	Aged	Blind	Disabled	MAABD
Month	Cases	Cases	Cases	Cases
Jul 19	9,683	39	7,879	17,601
Aug	9,726	41	7,819	17,586
Sep	9,778	41	7,802	17,621
Oct	9,859	43	7,779	17,681
Nov				
Dec				
Jan 20				
Feb				
Mar				
Apr				
May				
Jun				
SFY20 TOT	39,046	164	31,279	70,489
SFY20 AVG	9,762	41	7,820	17,622

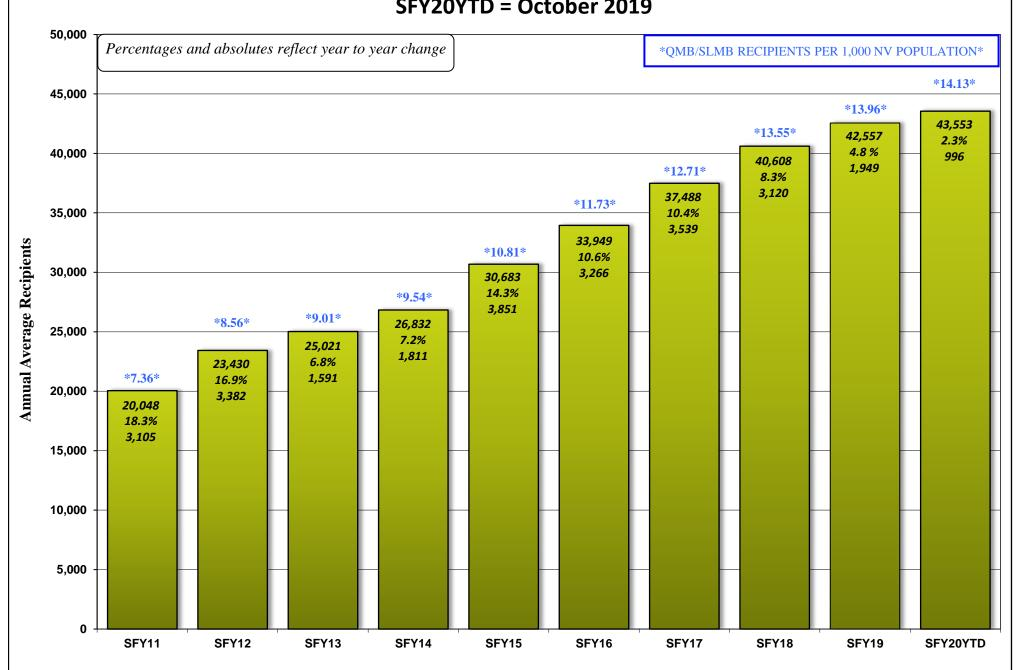
QI Source: DWSS Secondary spreadsheet, Cases tab - Total cases for Aid Codes QI1, QI3, QI9 NOTE: QI income level is 120% - 135% of poverty. Part B Premium only.

SLMB Source: DWSS Secondary spreadsheet, Cases Tab - Total Cases for Aid Codes SL1, SL3,SL9
(OBRA counted in Disabled)

NOTE: SLMB income level is 100% - 120% of poverty. Part B

Premium only.

NEVADA DIVISION OF WELFARE & SUPPORTIVE SERVICES Average QMB & SLMB Recipients: SFY11 - SFY20YTD SFY20YTD = October 2019



HEALTH INSURANCE WORK ADVANCEMENT PROGRAM (HIWA) CASELOAD HISTORY AID CODE: WY9

STATE FISCAL YEAR 2020

	HIWA (WY9)
Month	Cases
Jul 19	4
Aug	4
Sep	4
Oct	4
Nov	
Dec	
Jan 20	
Feb	
Mar	
Apr	
May	
Jun	
SFY20 TOT	16
SFY20 AVG	4

SOURCES: DWSS Secondary spreadsheet, Cases tab - Total Cases for Aid Code WY9.

COUNTY MATCH CASELOAD HISTORY

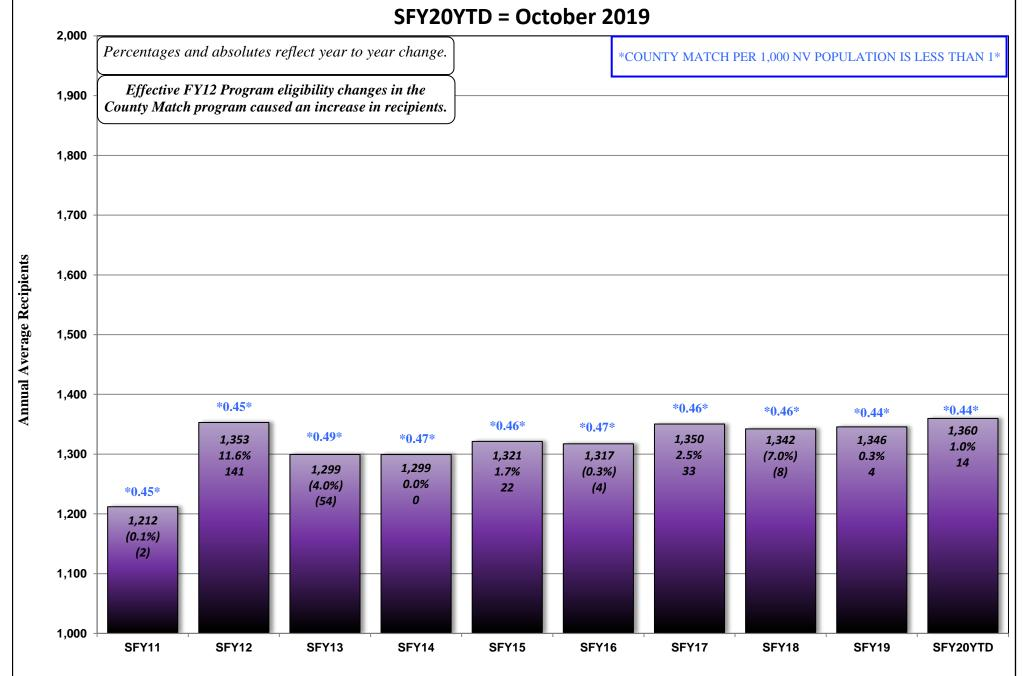
AID CODES: CM1, CM3 & CM9

STATE FISCAL YEAR 2020

	Aged	Blind	Disabled	MAABD
Month	Cases (CM1)	Cases (CM3)	Cases (CM9)	Cases
Jul 19	1,094	2	250	1,346
Aug	1,098	2	250	1,350
Sep	1,114	2	247	1,363
Oct	1,137	2	241	1,380
Nov				
Dec				
Jan 20				
Feb				
Mar				
Apr				
May				
Jun				
SFY20 TOT	4,443	8	988	5,439
SFY20 AVG	1,111	2	247	1,360

Sources: DWSS Secondary spreadsheet, Cases tab: Total Cases for Aid Codes CM1, CM3, CM9.

NEVADA DIVISION OF WELFARE & SUPPORTIVE SERVICES Average County Match Recipients: SFY11 - SFY20YTD SFY20YTD = October 2019



CHILD WELFARE CASELOAD HISTORY

AID CODES: 22, 26, 27, 52-59, 69, 60-68, 70, 72, 73, 75, 85 STATE FISCAL YEAR 2020

									Non-XIX	
					Title XIX Recipients		1		Recipients	
	Aid Code	Aid Code	Aid Code	Total Aid Code	DWSS Aid	ROP	Tot Aid Code 61	Tot CW	Aid Codes	Total Title XIX
Month	20s	50s	60s (not 61)	20s, 50s & 60s (No 61)	Code 61 (No ROP)	85	(Includes ROP)	XIX	66, 68 + 70s	& Non-XIX
Jul 19	25	7,962	3,700	11,687	183	95	278	11,965	46	12,011
Aug	25	7,967	3,711	11,703	179	88	267	11,970	48	12,018
Sep	27	8,085	3,632	11,744	173	90	263	12,007	46	12,053
Oct	37	8,086	3,646	11,769	164	94	258	12,027	51	12,078
Nov										- 0
Dec										- 0
Jan 20										- 0
Feb										0
Mar										0
Apr										- 1
May										0
Jun										0
SFY20 TOT	114	32,100	14,689	46,903	699	367	1,066	47,969	191	48,160
SFY20 AVG	29	8,025	3,672	11,726	175	92	267	11,992	48	12,040

Aid Code 20s = 22, 26, 27: Emergency

Aid Code 50s = 52 - 59, 69: IVE Eligibles

Aid Code 60s = 60, 62 - 65, 67: Foster Institutional Care

Aid Code 61 = Children Placed with Other Agencies

Aid Code 70s = 66, 68, 70, 72, 73, 75: Non-XIX

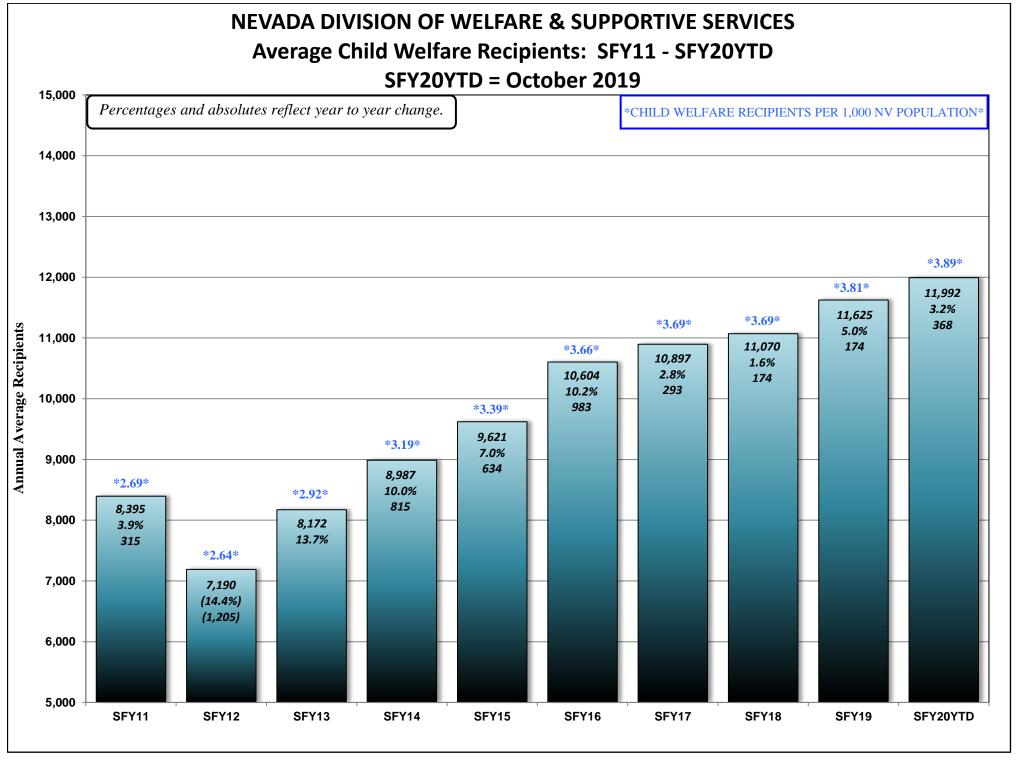
Rite of Passage (ROP 85) = AME96A Monthly Report

SOURCES: DHCFP Monthly Report WL80183A for all Aid Codes except 61 & ROP 85.

NOMADS AME96A (WNM00M30) for Aid Code 61 and ROP 85 (Rite-of-Passage).

DWSS Secondary spreadsheet, Total tab

NOTE: Total Title XIX & Non-XIX is for informational purposes only.



SUPPLEMENTAL NUTRITION ASSISTANCE PROGRAM (SNAP) CASELOAD HISTORY

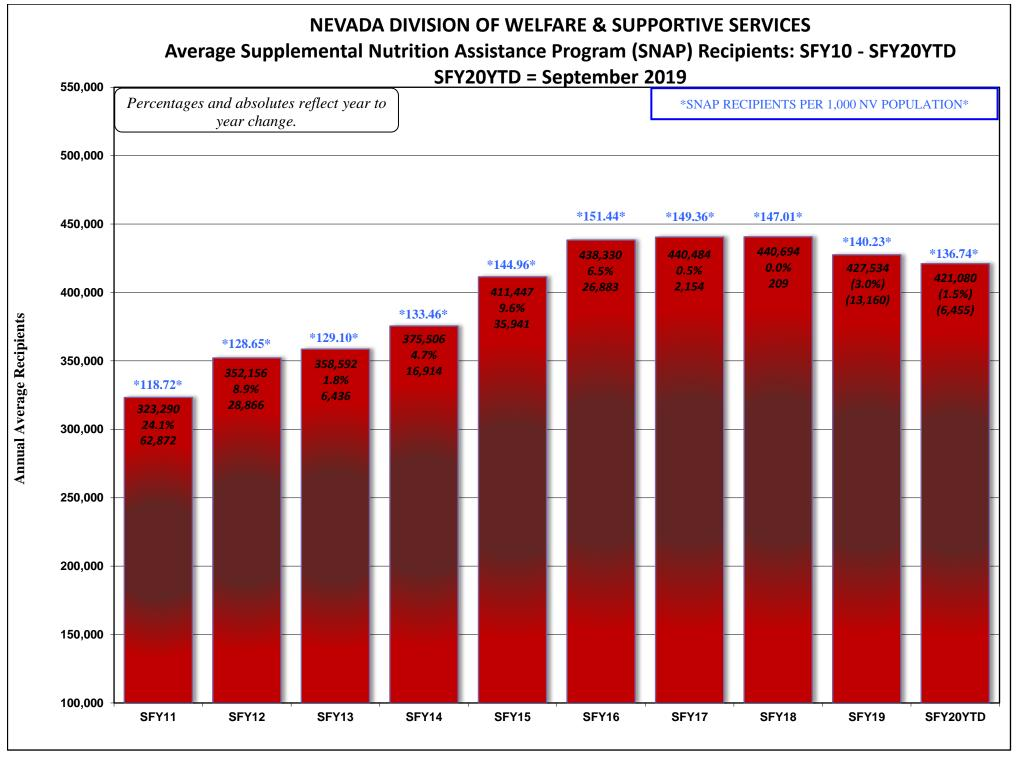
STATE FISCAL YEAR 2020

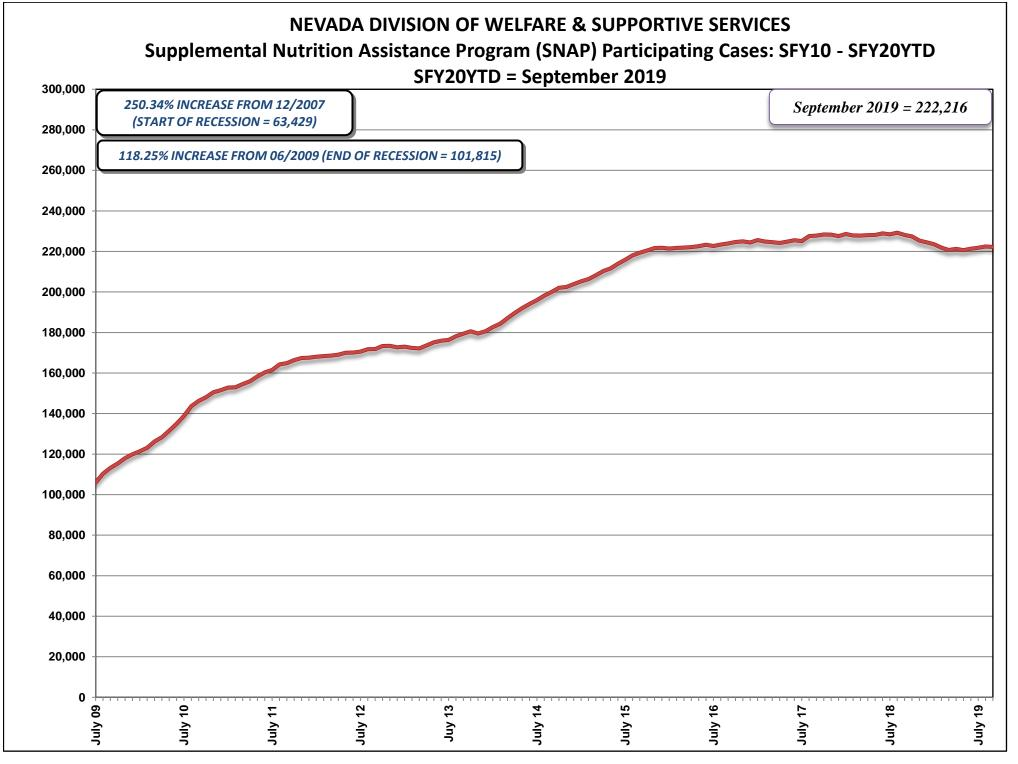
		(1)			(2)			(3)		(4)			(5)	(6)	(7)
	AUT	THORIZED CAS	SES	PART	TCIPATING C	ASES	PARTIC	IPATING REC	IPIENTS	AV	G FAMILY SI	ZE	DOLLAR	AVG PER	AVG PER
Month	PA	NA	TOTAL	PA	NA	TOTAL	PA	NA	TOTAL	PA	NA	TOTAL	VALUE	CASE	RECIPIENT
Jul 19	29,345	191,511	220,856	29,525	192,294	221,819	39,017	381,726	420,743	1.32	1.99	1.90	\$48,871,375	\$220.32	\$116.15
Aug	29,476	191,862	221,338	29,557	192,855	222,412	39,103	382,378	421,481	1.32	1.98	1.90	\$48,943,550	\$220.06	\$116.12
Sep	29,656	191,248	220,904	29,720	192,496	222,216	39,516	381,499	421,015	1.33	1.98	1.89	\$48,900,180	\$220.06	\$116.15
Oct															
Nov															
Dec															
Jan 20															
Feb															
Mar															
Apr															
May															
Jun															
SFY20 TOT	88,477	574,621	663,098	88,802	577,645	666,447	117,636	1,145,603	1,263,239				146,715,105		
SFY20 AVG	29,492	191,540	221,033	29,601	192,548	222,149	39,212	381,868	421,080	1.32	1.98	1.90	48,905,035	220.15	\$116.14

(1) AME37A, REVISED CASELOAD FOR PRIOR MONTH (minus revivied caseload from prior month (under suffix) from subtotal on the same line.)-GREEN BAR REPORT - RECEIVED AROUND THE 1ST OF THE MONTH.

- (2) FAME AFE25A, NUMBER OF HOUSEHOLDS RUN ON THE 15TH FOR PRIOR MONTH
- (3) FAME AFE25A, NUMBER OF PERSONS RUN ON THE 15TH FOR PRIOR MONTH
- (4) Column 3 divided by Column 2
- $(5)\ FAME\ -\ AFE25A,\ DOLLAR\ ISSUANCE,\ Total\ Report\ -\ RUN\ ON\ THE\ 15TH\ FOR\ PRIOR\ MONTH$
- (6) Column 5 divided by Column 2 TOTAL
- (7) Column 5 divided by Column 3 TOTAL
- * SNAP Authorized Cases = cases authorized or found eligible for benefits.
- ** SNAP Participating Cases = how many authorized cases actually accessed (spent) any of their SNAP benefit.

^{***} SNAP Authorized/Not Participating Cases = zero benefit cases; this occurs when a participant's net income is too high to receive a SNAP benefit; however, a zero benefit helps participants receive other services e.g. school lunch, meals on wheels, E&T, EAP, etc. Also, there are some participants who do not spend their benefit within the month.





NEVADA CHECK UP CASELOAD HISTORY

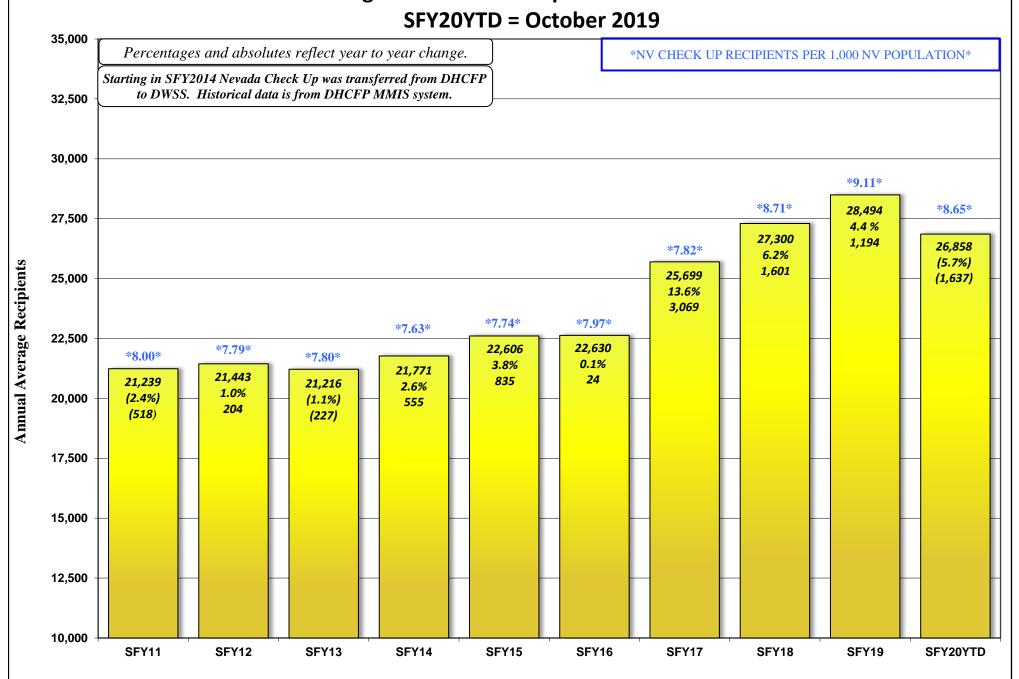
AID CODE: NC

STATE FISCAL YEAR 2020

	CHECK UP (NC)	CHECK UP (NC)	Average
Month	Cases	Recipients	Family Size
Jul 19	14,934	26,523	1.78
Aug	15,366	27,255	1.77
Sep	14,719	26,126	1.77
Oct	15,586	27,526	1.77
Nov			
Dec			
Jan 20			
Feb			
Mar			
Apr			
May			
Jun			
SFY20 TOT	60,605	107,430	
SFY20 AVG	15,151	26,858	1.77

SOURCE: DWSS Secondary spreadsheet, Total Cases & Recipients for Aid Code NC.

NEVADA DIVISION OF WELFARE & SUPPORTIVE SERVICES Average Nevada Check Up: SFY11 - SFY20YTD SFY20YTD = October 2019



NEVADA DIVISION OF WELFARE & SUPPORTIVE SERVICES TOTAL TANF CASH, SNAP, MEDICAID & UNEMPLOYMENT COMPARISON: SFY11 - SFY20YTD SFY20YTD = October 2019

